

# 972 Wheel Loader

# **Technical Specifications**

Not all attachments available in all regions. Consult your Cat® dealer for specific configurations available in your region.

#### **Table of Contents**

Specifications	2
Engine	Sound
Bucket Capacities	Air Conditioning System
Weight2	Dimensions
Operating Specifications	Tire Options5
Transmission	Bucket Fill Factors and Selection Guide
Hydraulic System	Operating Specifications – Buckets
Brakes	Fork Specifications
Axles	Material Handling Arm Specifications
Service Refill Capacities	Standard and Optional Equipment110
Cab	
972 Environmental Declaration	
972 Waste & Scrap Handler Configuration	Tire Options
972 Waste and Scrap Handler Features	Operating Specifications – Buckets
972 Steel Mill Configuration	
Key Features and Benefits	Tire Options
972 Steel Mill Features	Operating Specifications – Buckets
972 Corrosion Resistant Configuration	
Key Features and Renefits	972 Corrosion Resistant Features



Engine		
Engine Model	Cat® C9.3B	
Engine Power @ 1,600 rpm –	253 kW	339 hp
ISO 14396:2002		
ISO 14396:2002 (DIN)	344 hp (metr	ic)
Gross Power @ 1,600 rpm –	256 kW	343 hp
SAE J1995:2014		
SAE J1995:2014 (DIN)	348 hp (metr	ic)
Net Power @ 1,600 rpm –	239 kW	321 hp
ISO 9249:2007, SAE J1349:2011		
ISO 9249:2007, SAE J1349:2011 (DIN)	326 hp (metr	ic)
Engine Torque @ 1,200 rpm –	1864 N·m	1,375 lbf-ft
ISO 14396:2002		
Gross Torque @ 1,200 rpm –	1882 N·m	1,388 lbf-ft
SAE J1995:2014		
Net Torque @ 1,200 rpm –	1785 N·m	1,316 lbf-ft
ISO 9249:2007, SAE J1349:2011		
Bore	115 mm	
Stroke	149 mm	
Displacement	9.3 L	

- Cat engine meets U.S. EPA Tier 4 Final, EU Stage V, Korea Stage V, China Nonroad Stage IV and Japan 2014 emission standards.
- The net power advertised is the power available at the flywheel when the engine is equipped with fan, alternator, air cleaner and aftertreatment.
- Cat diesel engines are required to use ULSD (ultra-low sulfur diesel fuel with 15 ppm of sulfur or less) or ULSD blended with the following lower-carbon intensity fuels up to:
  - 20% biodiesel FAME (fatty acid methyl ester)\*
  - 100% renewable diesel, HVO (hydrotreated vegetable oil) and GTL (gas-to-liquid) fuels

Refer to guidelines for successful application. Please consult your Cat dealer or "Caterpillar Machine Fluids Recommendations" (SEBU6250) for details.

\* Engines with no aftertreatment devices can use higher blends, up to 100% biodiesel.

<b>Bucket Capacities</b>		
Bucket Range	2.8-14.0 m <sup>3</sup>	3.75-18.25 yd <sup>3</sup>

Weight			
Operating Weight	24 890 kg	54,858 lb	

Weight based on a machine configuration with Bridgestone 26.5R25
 VJT L3 radial tires, full fluids, operator, standard counterweight, ride
 control, cold start, roading fenders, Product Link<sup>TM</sup>, front manual
 differential/open rear axles, power train guard, secondary steering,
 sound suppression, and a 4.8 m³ (6.25 yd³) general purpose bucket
 with BOCE.

<b>Operating Specifications</b>		
Static Tipping Load – Full Turn		
Maximum Articulation Angle		37°
(Full Turn)		
With Tire Deflection	16 297 kg	35,919 lb
No Tire Deflection	17 505 kg	38,582 lb
Breakout Force	196 kN	44,072 lbf

- For a machine configuration as defined under "Weight."
- Full compliance to ISO 14397-1:2007 Sections 1 thru 6, which requires 2% verification between calculations and testing.

Transmission		
Forward 1	6.7 km/h	4.1 mph
Forward 2	13.4 km/h	8.4 mph
Forward 3	24.1 km/h	15.0 mph
Forward 4	39.5 km/h	24.5 mph
Reverse 1	7.3 km/h	4.5 mph
Reverse 2	14.8 km/h	9.2 mph
Reverse 3	26.6 km/h	16.5 mph
Reverse 4	39.5 km/h	24.5 mph

 Maximum travel speed in standard vehicle with empty bucket and standard L3 tires with 849 mm (33 in) roll radius.

mplement Pump Type	Variable Displacement Piston, load sensing	
mplement System:		
Maximum Pump Output (2,275 rpm)	373 L/min	99 gal/min
Maximum Operating Pressure	31 000 kPa	4,496 psi
Optional 3 <sup>rd</sup> Function Maximum Flow at Work Tool	240 L/min	63 gal/min
Optional 3 <sup>rd</sup> Function Maximum Pressure at Work Tool	20 684 kPa	3,000 psi
Optional 4 <sup>th</sup> Function Maximum Flow at Work Tool	240 L/min	63 gal/min
Optional 4 <sup>th</sup> Function Maximum Pressure at Work Tool	20 684 kPa	3,000 psi
Hydraulic Cycle Time with Rated Payloa	d:	
Raise from Carry Position	6.1 seconds	
Dump, at Maximum Raise	1.5 seconds	
Lower, Empty, Float Down	3.1 seconds	
Total	10.7 seconds	
Brakes		
Brakes	Brakes meet I	00.2450.201

Axles	
Front	Fixed, manual differential
Rear	Oscillating, open differential

standards

Service Refill Capacities		
Fuel Tank	303 L	80.1 gal
DEF Tank	26 L	6.9 gal
Cooling System	66 L	17.4 gal
Crankcase	23 L	6.1 gal
Transmission	58.5 L	15.5 gal
Differentials and Final Drives – Front	57 L	15.1 gal
Differentials and Final Drives – Rear	57 L	15.1 gal
Hydraulic Tank	114 L	30.1 gal

Cab	
ROPS/FOPS	ROPS/FOPS meet
	ISO 3471:2008 and
	ISO 3449:2005 Level II standards

70 dB(A)
109 dB(A)
69 dB(A)
108 dB(A)

<sup>\*</sup>Including countries that adopt the EU and UK Directives

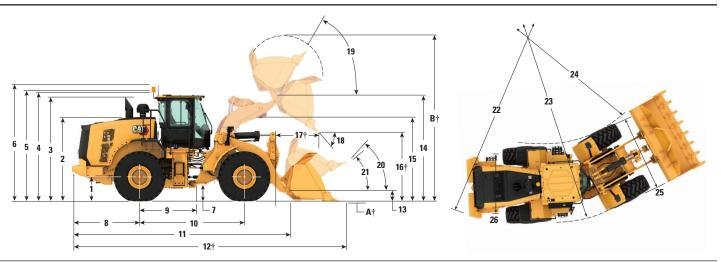
#### **Air Conditioning System**

• The air conditioning system on this machine contains the fluorinated greenhouse gas refrigerant R134a (Global Warming Potential = 1430). The system contains 1.6 kg (3.5 lb) of refrigerant which has a CO<sub>2</sub> equivalent 2.288 metric tonnes (2.522 tons).

<sup>\*\*</sup>EU Noise Directive 2000/14/EC and UK Noise Regulation 2001 No. 1701

#### **Dimensions**

All dimensions are approximate.



-		Standard Lift		High Lift	
1	Height to Axle Centerline	805 mm	2'7"	805 mm	2'7"
2	Height to Top of Hood	2846 mm	9'4"	2846 mm	9'4"
3	Height to Top of Exhaust Pipe	3527 mm	11'7"	3527 mm	11'7"
4	Height to Top of ROPS	3589 mm	11'10"	3589 mm	11'10"
5	Height to Top of Product Link™ Antenna	3603 mm	11'10"	3603 mm	11'10"
6	Height to Top of Warning Beacon	3867 mm	12'9"	3867 mm	12'9"
7	Ground Clearance	420 mm	1'4"	420 mm	1'4"
8	Center Line of Rear Axle to Edge of Counterweight	2458 mm	8'0"	2458 mm	8'0"
9	Center Line of Rear Axle to Hitch	1775 mm	5'10"	1775 mm	5'10"
10	Wheelbase	3550 mm	11'8"	3550 mm	11'8"
11	Overall Length (without bucket)	7731 mm	25'5"	8069 mm	26'6"
12	Shipping Length (with bucket level on ground)*†	9268 mm	30'5"	9604 mm	31'7"
13	Hinge Pin Height at Carry Height	682 mm	2'2"	780 mm	2'6"
14	Hinge Pin Height at Maximum Lift	4464 mm	14'7"	4800 mm	15'8"
15	Lift Arm Clearance at Maximum Lift	3842 mm	12'7"	4179 mm	13'8"
16	Dump Clearance at Maximum Lift and 45° Discharge*†	3160 mm	10'4"	3495 mm	11'5"
17	Reach at Maximum Lift and 45° Discharge*†	1354 mm	4'5"	1377 mm	4'6"
18	Dump Angle at Maximum Lift and Dump (on stops)*	48 deg	rees	48 degrees	
19	Rack Back at Maximum Lift*	56 deg	rees	71 degrees	
20	Rack Back at Carry Height*	49 deg	rees	49 degrees	
21	Rack Back at Ground*	39 deg	rees	37 degrees	
22	Clearance Circle (dia) to Counterweight	13 608 mm	44'8"	13 608 mm	44'8"
23	Clearance Circle (dia) to Outside of Tires	13 621 mm	44'9"	13 621 mm	44'9"
24	Clearance Circle (dia) to Inside of Tires	7599 mm	25'0"	7599 mm	25'0"
25	Width over Tires (unloaded)	2988 mm	9'10"	2988 mm	9'10"
	Width over Tires (loaded)	3011 mm	9'11"	3011 mm	9'11"
26	Tread Width	2230 mm	7'3"	2230 mm	7'3"

<sup>†</sup> Dimensions are listed in Operating Specifications charts.

All height and tire related dimensions are with Bridgestone 26.5R25 VJT L3 radial tires (see Tire Option Chart for other tires). "Width over Tires" dimensions are over the bulge and include growth.

All dimensions are approximate and based on machine equipped with 4.8 m³ (6.25 yd³) general purpose pin-on bucket with BOCE. (see Operating Specifications for other buckets)

#### **Tire Options**

Tire Brand	BRIDGESTONE	BRIDGESTONE	BRIDGESTONE	BRIDGESTONE	BRIDGESTONE	BRIDGESTONE
Tire Size	26.5R25	26.5R25	26.5R25	26.5-25	26.5-25	775/65R29
Tread Type	L3	L4	L5	L3	L4	L3
Tread Pattern	VJT	VSNT	VSDL	VL2	RLS	VTS
Casing Strength	*	*	*	20PR	26PR	*
Width over Tires – Maximum (empty)*	2988 mm 9'10"	2968 mm 9'9"	2967 mm 9'9"	2943 mm 9'8"	2946 mm 9'8"	3053 mm 10'1"
Width over Tires – Maximum (loaded)*	3011 mm 9'11"	2991 mm 9'10"	2987 mm 9'10"	2943 mm 9'8"	2959 mm 9'9"	3073 mm 10'1"
Change in Vertical Dimensions		26 mm	42 mm	-4 mm	38 mm	10 mm
(average of front and rear)		1"	1.7"	-0.1"	1.5"	0.4"
Change in Horizontal Reach		-21 mm -0.8"	-26 mm -1"	0 mm 0"	-24 mm -0.9"	-1 mm 0"
Change in Clearance Circle to Outside of Tires		-20 mm -0.8"	-25 mm -1"	-68 mm -2.7"	-52 mm -2"	62 mm 2.4"
Change in Clearance Circle to Inside of Tires		20 mm 0.8"	25 mm 1"	68 mm 2.7"	52 mm 2"	-62 mm -2.4"
Change in Operating Weight (without Ballast)		460 kg 1,014 lb	972 kg 2,143 lb	-364 kg -803 lb	112 kg 247 lb	692 kg 1,525 lb
Change in Static Tipping Load – Straight		315 kg 695 lb	666 kg 1,468 lb	-249 kg -550 lb	77 kg 169 lb	474 kg 1,045 lb
Change in Static Tipping Load – Articulated		278 kg 614 lb	588 kg 1,297 lb	-220 kg -486 lb	68 kg 149 lb	418 kg 923 lb
Rear Axle Oscillation Angle	±13 degrees	±13 degrees	±8 degrees	±13 degrees	±13 degrees	±8 degrees
Maximum Single-wheel Rise and Fall	502 mm 1'8"	502 mm 1'8"	310 mm 1'1"	502 mm 1'8"	502 mm 1'8"	310 mm 1'1"
Tire Brand	MICHELIN	MICHELIN	MICHELIN	MAXAM	MAXAM	MAXAM
Tire Size	26.5R25	26.5R25	775/65R29	26.5R25	26.5R25	775/65R29
Tread Type	L3	L5	L3	L3	L5	L3
Tread Pattern	XHA2	XLDD2	XHA2	MS302	MS503	MS302
Casing Strength	**	*	*	**	**	**
Width over Tires – Maximum (empty)*	2997 mm 9'10"	2981 mm 9'10"	3030 mm 10'0"	2964 mm 9'9"	2966 mm 9'9"	3045 mm 10'0"
Width over Tires – Maximum (loaded)*	3020 mm 9'11"	3009 mm 9'11"	3053 mm 10'1"	2942 mm 9'8"	2980 mm 9'10"	3075 mm 10'2"
Change in Vertical Dimensions (average of front and rear)	-14 mm -0.5"	38 mm 1.5"	2 mm 0.1"	15 mm 0.6"	52 mm 2"	37 mm 1.5"
Change in Horizontal Reach	3 mm 0.1"	-31 mm -1.2"	2 mm 0.1"	-7 mm -0.3"	-28 mm -1.1"	-23 mm -0.9"
Change in Clearance Circle to Outside of Tires	9 mm 0.4"	-2 mm -0.1"	42 mm 1.6"	-70 mm -2.7"	-31 mm -1.2"	64 mm 2.5"
Change in Clearance Circle to Inside of Tires	-9 mm -0.4"	2 mm 0.1"	-42 mm -1.6"	70 mm 2.7"	31 mm 1.2"	-64 mm -2.5"
Change in Operating Weight (without Ballast)	-164 kg -362 lb	552 kg 1,217 lb	504 kg 1,110 lb	-16 kg -35 lb	692 kg 1,526 lb	684 kg 1,507 lb
Change in Static Tipping Load – Straight	-112 kg -248 lb	378 kg 834 lb	345 kg 761 lb	-11 kg -24 lb	474 kg 1,045 lb	468 kg 1,033 lb
Change in Static Tipping Load – Articulated	-99 kg -219 lb	334 kg 736 lb	305 kg 672 lb	-10 kg -21 lb	419 kg 923 lb	414 kg 912 lb
Rear Axle Oscillation Angle	±13 degrees	±8 degrees	±8 degrees	±13 degrees	±8 degrees	±8 degrees
Maximum Single-wheel Rise and Fall	502 mm 1'8"	310 mm 1'1"	310 mm 1'1"	502 mm 1'8"	310 mm 1'1"	310 mm 1'1"

<sup>\*</sup>Width over tire bulge and includes tire growth.

### **Tire Options**

Tire Brand	TRIANGLE	TRIANGLE	GOODYEAR	GOODYEAR	GOODYEAR
Tire Size	26.5R25	26.5-25	26.5R25	26.5R25	26.5R25
Tread Type	L3	L3	L3	L4	L5
Tread Pattern	TB516	TL612	RT3B	GP4D	RT5D
Casing Strength	**	20PR	**	**	**
Width over Tires – Maximum (empty)*	2977 mm	2954 mm	2983 mm	3000 mm	2990 mm
	9'10"	9'9"	9'10"	9'11"	9'10"
Width over Tires – Maximum (loaded)*	3001 mm	2965 mm	3001 mm	3027 mm	3016 mm
	9'11"	9'9"	9'11"	10'0"	9'11"
Change in Vertical Dimensions	11 mm	15 mm	20 mm	6 mm	40 mm
(average of front and rear)	0.4"	0.6"	0.8"	0.3"	1.6"
Change in Horizontal Reach	-6 mm	-2 mm	-2 mm	-5 mm	-26 mm
	-0.2"	-0.1"	-0.1"	-0.2"	-1"
Change in Clearance Circle to Outside of Tires	-10 mm	-46 mm	-10 mm	16 mm	5 mm
	-0.4"	-1.8"	-0.4"	0.6"	0.2"
Change in Clearance Circle to Inside of Tires	10 mm	46 mm	10 mm	-16 mm	-5 mm
	0.4"	1.8"	0.4"	-0.6"	-0.2"
Change in Operating Weight (without Ballast)	-64 kg	-372 kg	276 kg	272 kg	988 kg
	-141 lb	-820 lb	609 lb	600 lb	2,179 lb
Change in Static Tipping Load – Straight	-44 kg	-255 kg	189 kg	186 kg	677 kg
	-97 lb	-562 lb	417 lb	411 lb	1,492 lb
Change in Static Tipping Load – Articulated	-39 kg	-225 kg	167 kg	165 kg	598 kg
	-85 lb	-496 lb	368 lb	363 lb	1,318 lb
Rear Axle Oscillation Angle	±13 degrees	±13 degrees	±13 degrees	±13 degrees	±8 degrees
Maximum Single-wheel Rise and Fall	310 mm	310 mm	310 mm	310 mm	310 mm
	1'1"	1'1"	1'1"	1'1"	1'1"

Tire Brand	GOODYEAR	GOODYEAR	BRAWLER HPS SMOOTH	BRAWLER HPS TRACTION
Tire Size	26.5R25	775/65R29	26.5R25	26.5R25
Tread Type	L5	L4	N/A	N/A
Tread Pattern	RL5K	GP4D	Smooth	Traction
Casing Strength	**	**	N/A	N/A
Width over Tires – Maximum (empty)*	3085 mm	3091 mm	2959 mm	2959 mm
	10'2"	10'2"	9'9"	9'9"
Width over Tires – Maximum (loaded)*	3195 mm	3136 mm	2968 mm	2968 mm
	10'6"	10'4"	9'9"	9'9"
Change in Vertical Dimensions	44 mm	12 mm	40 mm	37 mm
(average of front and rear)	1.7"	0.5"	1.6"	1.5"
Change in Horizontal Reach	-23 mm	-6 mm	11 mm	11 mm
	-0.9"	-0.2"	0.4"	0.4"
Change in Clearance Circle to Outside of Tires	184 mm	125 mm	-43 mm	-43 mm
	7.2"	4.9"	-1.7"	-1.7"
Change in Clearance Circle to Inside of Tires	-184 mm	-125 mm	43 mm	43 mm
	-7.2"	-4.9"	1.7"	1.7"
Change in Operating Weight (without Ballast)	896 kg	720 kg	4300 kg	4076 kg
	1,976 lb	1,587 lb	9,482 lb	8,988 lb
Change in Static Tipping Load – Straight	614 kg	493 kg	2946 kg	2792 kg
	1,353 lb	1,087 lb	6,495 lb	6,156 lb
Change in Static Tipping Load – Articulated	542 kg	435 kg	2602 kg	2466 kg
	1,195 lb	960 lb	5,736 lb	5,437 lb
Rear Axle Oscillation Angle	±8 degrees	±8 degrees	±8 degrees	±8 degrees
Maximum Single-wheel Rise and Fall  *Width over tire bulge and includes tire growth.	310 mm	310 mm	310 mm	310 mm
	1'1"	1'1"	1'1"	1'1"

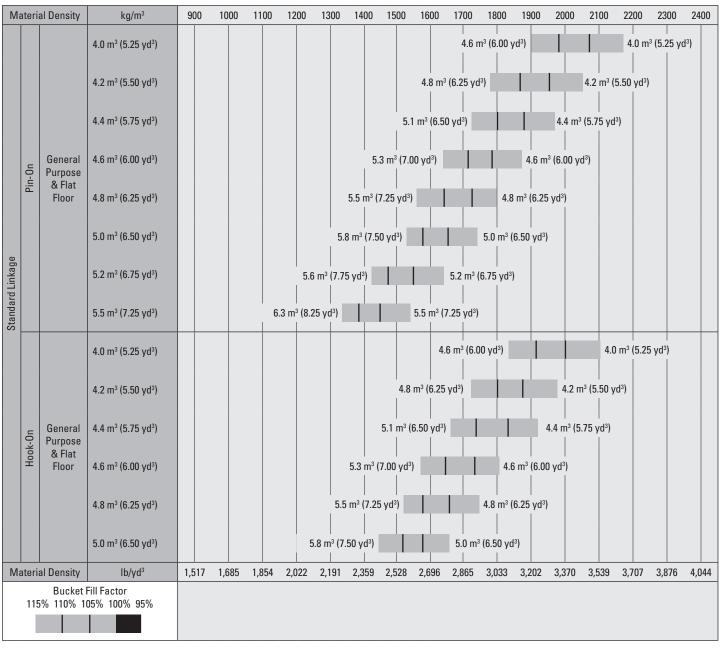
#### **Bucket Fill Factors and Selection Guide**

The bucket size must be chosen based on the density of the material and on the expected fill factor. The Cat Performance Series Buckets with longer floor, larger bucket opening, increased repository angle, rounded side boards and integrated spill guard demonstrate fill factors significantly higher than previous generation or non-Cat buckets. The actual volume handled by the machine is thus often larger than the rated capacity.

Loose Material		Fill Factor (%)*	<b>Material Density</b>
Earth/Clay		115	1.5-1.7
Sand and Gravel		115	1.5-1.7
Aggregate:	25-76 mm (1 to 3 in)	110	1.6-1.7
	19 mm (0.75 in) and smaller	105	1.8
Rock:	76 mm (3 in) and larger	100	1.6

<sup>\*</sup>As a % of ISO 7546:1983 rated capacity.

Note: Fill Factors achieved will also depend on whether the product is washed or not washed.



<sup>\*</sup>Bucket availability may vary by region.

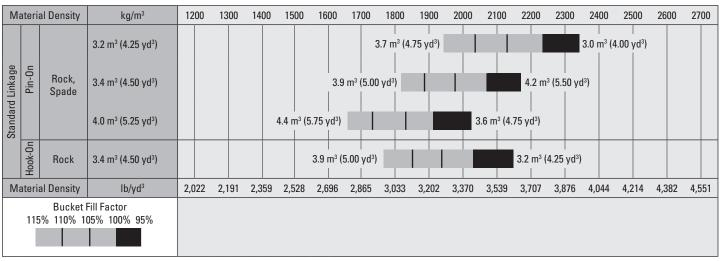
#### **Bucket Fill Factors and Selection Guide**

The bucket size must be chosen based on the density of the material and on the expected fill factor. The Cat Performance Series Buckets with longer floor, larger bucket opening, increased repository angle, rounded side boards and integrated spill guard demonstrate fill factors significantly higher than previous generation or non-Cat buckets. The actual volume handled by the machine is thus often larger than the rated capacity.

Loose Material		Fill Factor (%)*	Material Density
Earth/Clay		115	1.5-1.7
Sand and Gravel		115	1.5-1.7
Aggregate:	25-76 mm (1 to 3 in)	110	1.6-1.7
	19 mm (0.75 in) and smaller	105	1.8
Rock:	76 mm (3 in) and larger	100	1.6

<sup>\*</sup>As a % of ISO 7546:1983 rated capacity.

Note: Fill Factors achieved will also depend on whether the product is washed or not washed.



<sup>\*</sup>Bucket availability may vary by region.

<sup>\*\*</sup> Data with Rock, Spade buckets equipped with Teeth and Segments and machine with L5 tires.


#### **Bucket Fill Factors and Selection Guide**

The bucket size must be chosen based on the density of the material and on the expected fill factor. The Cat Performance Series Buckets with longer floor, larger bucket opening, increased repository angle, rounded side boards and integrated spill guard demonstrate fill factors significantly higher than previous generation or non-Cat buckets. The actual volume handled by the machine is thus often larger than the rated capacity.

Loose Material		Fill Factor (%)*	<b>Material Density</b>
Earth/Clay		115	1.5-1.7
Sand and Gravel		115	1.5-1.7
Aggregate:	25-76 mm (1 to 3 in)	110	1.6-1.7
	19 mm (0.75 in) and smaller	105	1.8
Rock:	76 mm (3 in) and larger	100	1.6

<sup>\*</sup>As a % of ISO 7546:1983 rated capacity.

Note: Fill Factors achieved will also depend on whether the product is washed or not washed.



<sup>\*</sup>Bucket availability may vary by region.

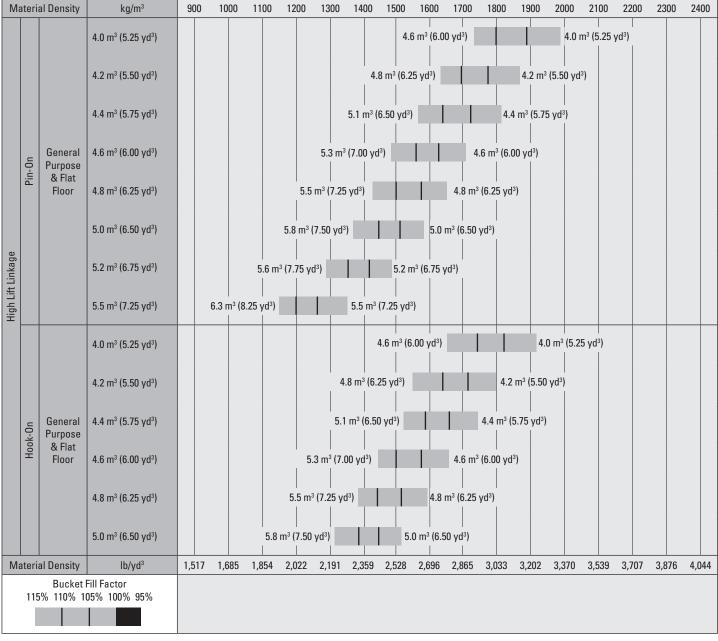
#### **Bucket Fill Factors and Selection Guide**

The bucket size must be chosen based on the density of the material and on the expected fill factor. The Cat Performance Series Buckets with longer floor, larger bucket opening, increased repository angle, rounded side boards and integrated spill guard demonstrate fill factors significantly higher than previous generation or non-Cat buckets. The actual volume handled by the machine is thus often larger than the rated capacity.

Loose Material		Fill Factor (%)*	<b>Material Density</b>
Earth/Clay		115	1.5-1.7
Sand and Gravel		115	1.5-1.7
Aggregate:	25-76 mm (1 to 3 in)	110	1.6-1.7
	19 mm (0.75 in) and smaller	105	1.8
Rock:	76 mm (3 in) and larger	100	1.6

<sup>\*</sup>As a % of ISO 7546:1983 rated capacity.

Note: Fill Factors achieved will also depend on whether the product is washed or not washed.



<sup>\*</sup>Bucket availability may vary by region.

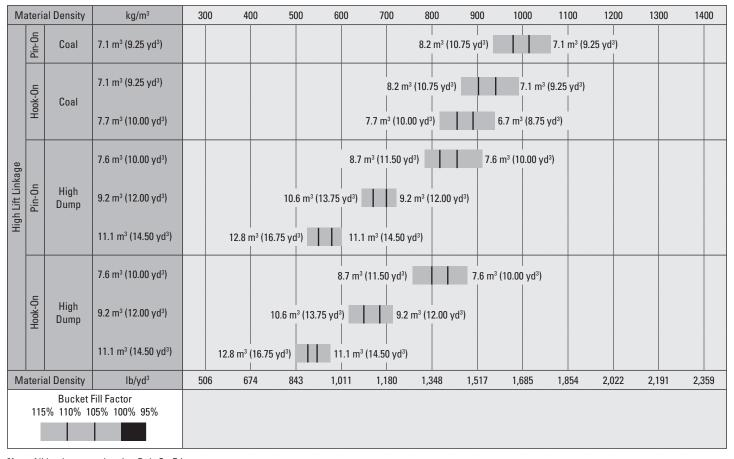
#### **Bucket Fill Factors and Selection Guide**

The bucket size must be chosen based on the density of the material and on the expected fill factor. The Cat Performance Series Buckets with longer floor, larger bucket opening, increased repository angle, rounded side boards and integrated spill guard demonstrate fill factors significantly higher than previous generation or non-Cat buckets. The actual volume handled by the machine is thus often larger than the rated capacity.

Loose Material		Fill Factor (%)*	Material Density
Earth/Clay		115	1.5-1.7
Sand and Gravel		115	1.5-1.7
Aggregate:	25-76 mm (1 to 3 in)	110	1.6-1.7
	19 mm (0.75 in) and smaller	105	1.8
Rock:	76 mm (3 in) and larger	100	1.6

<sup>\*</sup>As a % of ISO 7546:1983 rated capacity.

Note: Fill Factors achieved will also depend on whether the product is washed or not washed.



<sup>\*</sup>Bucket availability may vary by region.

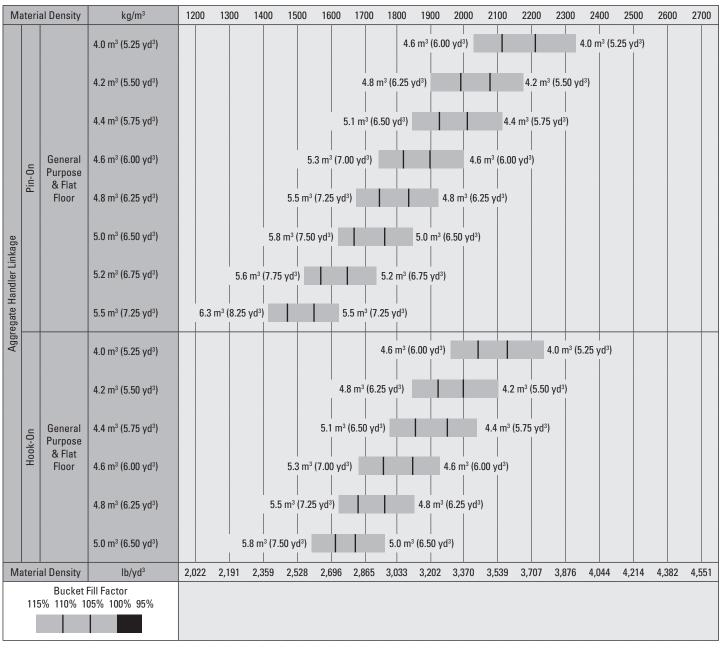
#### **Bucket Fill Factors and Selection Guide**

The bucket size must be chosen based on the density of the material and on the expected fill factor. The Cat Performance Series Buckets with longer floor, larger bucket opening, increased repository angle, rounded side boards and integrated spill guard demonstrate fill factors significantly higher than previous generation or non-Cat buckets. The actual volume handled by the machine is thus often larger than the rated capacity.

Loose Material		Fill Factor (%)*	<b>Material Density</b>
Earth/Clay		115	1.5-1.7
Sand and Gravel		115	1.5-1.7
Aggregate:	25-76 mm (1 to 3 in)	110	1.6-1.7
	19 mm (0.75 in) and smaller	105	1.8
Rock:	76 mm (3 in) and larger	100	1.6

<sup>\*</sup>As a % of ISO 7546:1983 rated capacity.

Note: Fill Factors achieved will also depend on whether the product is washed or not washed.



<sup>\*</sup>Bucket availability may vary by region.

#### **Operating Specifications – Buckets**

Linkage				Standar	d Linkage		
Bucket Type				General Pur	pose – Pin-On		
Edge Type		Bolt-On Cutting Edges	Teeth and Segments	Tips	Bolt-On Cutting Edges	Teeth and Segments	Tips
Capacity – Rated	$m^3$	4.20	4.20	4.00	4.40	4.40	4.20
	$yd^3$	5.50	5.50	5.25	5.75	5.75	5.50
Capacity – Rated at 110% Fill Factor	$m^3$	4.60	4.60	4.40	4.80	4.80	4.60
	$yd^3$	6.00	6.00	5.75	6.25	6.25	6.00
Width	mm	3220	3271	3271	3220	3271	3271
	ft/in	10'6"	10'8"	10'8"	10'6"	10'8"	10'8"
<b>16</b> † Dump Clearance at Maximum Lift	mm	3230	3076	3076	3234	3081	3081
and 45° Discharge	ft/in	10'7"	10'1"	10'1"	10'7"	10'1"	10'1"
17† Reach at Maximum Lift and	mm	1294	1432	1432	1289	1427	1427
45° Discharge	ft/in	4'2"	4'8"	4'8"	4'2"	4'8"	4'8"
Reach at Level Lift Arm and	mm	2917	3122	3122	2910	3115	3115
Bucket Level	ft/in	9'6"	10'2"	10'2"	9'6"	10'2"	10'2"
A† Digging Depth	mm	98	98	68	98	98	68
	in	3.8"	3.8"	2.6"	3.8"	3.8"	2.6"
12† Overall Length	mm	9175	9399	9399	9168	9392	9392
	ft/in	30'2"	30'11"	30'11"	30'1"	30'10"	30'10"
<b>B</b> † Overall Height with Bucket at	mm	5942	5942	5942	6235	6235	6235
Maximum Lift	ft/in	19'6"	19'6"	19'6"	20'6"	20'6"	20'6"
Loader Clearance Circle Radius	mm	7583	7671	7671	7581	7669	7669
with Bucket at Carry Position	ft/in	24'11"	25'2"	25'2"	24'11"	25'2"	25'2"
Static Tipping Load, Straight	kg	18 764	18 580	18 832	18 812	18 628	18 878
(With tire deflection)	lb	41,355	40,950	41,505	41,462	41,056	41,607
Static Tipping Load, Straight	kg	19 939	19 754	20 008	19 999	19 813	20 066
(No tire deflection)	lb	43,947	43,538	44,099	44,079	43,669	44,227
Static Tipping Load,	kg	16 376	16 192	16 427	16 418	16 233	16 466
Articulated (With tire deflection)	lb	36,094	35,688	36,206	36,185	35,779	36,292
Static Tipping Load, Articulated	kg	17 570	17 384	17 621	17 623	17 437	17 671
(No tire deflection)	lb	38,725	38,315	38,837	38,841	38,431	38,947
Breakout Force(§)	kN	210	208	223	211	209	224
	lbf	47,186	46,879	50,137	47,415	47,108	50,396
Operating Weight*	kg	24 902	25 040	24 877	24 907	25 045	24 882
	lb	54,883	55,187	54,827	54,895	55,199	54,839

<sup>\*</sup> Static tipping loads and operating weights shown are based on a machine configuration with Bridgestone 26.5R25 VJT L3 radial tires, full fluids, operator, standard counterweight, ride control, cold start, roading fenders, Product Link<sup>TM</sup>, manual diff lock/open axles (front and rear), power train guard, secondary steering and sound suppression.

<sup>†</sup> Illustration shown with Dimension charts.

<sup>\*\*\*</sup> Rock bucket specifications are given on Bridgestone 26.5R25 VSDL L5 radial tires.

<sup>(§)</sup> Measured 100 mm (4") behind tip of cutting edge with bucket hinge pin as pivot point in accordance with ISO 14397-2:2007.

<sup>(</sup>With tire deflection) Full compliance to ISO 14397-1:2007 Sections 1 thru 6, which requires 2% verification between calculations and testing.

<sup>(</sup>No tire deflection) Compliance to ISO 14397-1:2007 Sections 1 thru 5.

Other buckets are available and offerings vary by region. Consult your local Cat dealer for further details.

Linkage				Standard	l Linkage				
Bucket Type		General Purpose – Pin-On							
Edge Type		Bolt-On Cutting Edges	Teeth and Segments	Tips	Bolt-On Cutting Edges	Teeth and Segments	Tips		
Capacity – Rated	m <sup>3</sup>	4.60	4.60	4.40	4.80	4.80	4.60		
	yd³	6.00	6.00	5.75	6.25	6.25	6.00		
Capacity - Rated at 110% Fill Factor	$m^3$	5.10	5.10	4.80	5.30	5.30	5.10		
	$yd^3$	6.75	6.75	6.25	7.00	7.00	6.75		
Width	mm	3220	3271	3271	3220	3271	3271		
	ft/in	10'6"	10'8"	10'8"	10'6"	10'8"	10'8"		
16† Dump Clearance at Maximum Lift	mm	3192	3038	3038	3159	3004	3004		
and 45° Discharge	ft/in	10'5"	9'11"	9'11"	10'4"	9'10"	9'10"		
7† Reach at Maximum Lift and	mm	1325	1462	1462	1354	1490	1490		
45° Discharge	ft/in	4'4"	4'9"	4'9"	4'5"	4'10"	4'10"		
Reach at Level Lift Arm and	mm	2966	3171	3171	3011	3216	3216		
Bucket Level	ft/in	9'8"	10'4"	10'4"	9'10"	10'6"	10'6"		
A† Digging Depth	mm	98	98	68	98	98	68		
	in	3.8"	3.8"	2.6"	3.8"	3.8"	2.6"		
12† Overall Length	mm	9224	9448	9448	9269	9493	9493		
	ft/in	30'4"	31'0"	31'0"	30'5"	31'2"	31'2"		
B† Overall Height with Bucket at	mm	6200	6200	6200	6036	6036	6036		
Maximum Lift	ft/in	20'5"	20'5"	20'5"	19'10"	19'10"	19'10'		
Loader Clearance Circle Radius	mm	7596	7685	7685	7608	7697	7697		
with Bucket at Carry Position	ft/in	25'0"	25'3"	25'3"	25'0"	25'4"	25'4"		
Static Tipping Load, Straight	kg	18 652	18 467	18 725	18 677	18 491	20 751		
(With tire deflection)	lb	41,109	40,701	41,270	41,166	40,756	45,737		
Static Tipping Load, Straight	kg	19 837	19 650	19 910	19 868	19 680	22 319		
(No tire deflection)	lb	43,721	43,309	43,881	43,789	43,375	49,192		
Static Tipping Load,	kg	16 269	16 084	16 323	16 297	16 111	18 083		
Articulated (With tire deflection)	lb	35,857	35,449	35,976	35,919	35,509	39,856		
Static Tipping Load, Articulated	kg	17 472	17 285	17 524	17 505	17 317	19 653		
(No tire deflection)	lb	38,508	38,096	38,625	38,582	38,168	43,316		
Breakout Force(§)	kN	202	201	214	196	194	207		
	lbf	45,479	45,172	48,225	44,072	43,765	46,653		
Operating Weight*	kg	24 962	25 100	24 937	24 890	25 028	24 865		
	lb	55,016	55,320	54,961	54,858	55,162	54,802		

<sup>\*</sup>Static tipping loads and operating weights shown are based on a machine configuration with Bridgestone 26.5R25 VJT L3 radial tires, full fluids, operator, standard counterweight, ride control, cold start, roading fenders, Product Link, manual diff lock/open axles (front and rear), power train guard, secondary steering and sound suppression.

<sup>†</sup> Illustration shown with Dimension charts.

<sup>\*\*\*</sup>Rock bucket specifications are given on Bridgestone 26.5R25 VSDL L5 radial tires.

<sup>(§)</sup> Measured 100 mm (4") behind tip of cutting edge with bucket hinge pin as pivot point in accordance with ISO 14397-2:2007.

<sup>(</sup>With tire deflection) Full compliance to ISO 14397-1:2007 Sections 1 thru 6, which requires 2% verification between calculations and testing.

<sup>(</sup>No tire deflection) Compliance to ISO 14397-1:2007 Sections 1 thru 5.

Other buckets are available and offerings vary by region. Consult your local Cat dealer for further details.

#### **Operating Specifications – Buckets (continued)**

Linkage			Standard Linkag	е		
Bucket Type			Gen	eral Purpose – P	in-On	
Edge Type		Bolt-On Cutting Edges	Teeth and Segments	Tips	Bolt-On Cutting Edges	Bolt-On Cutting Edges
Capacity – Rated	$m^3$	5.00	5.00	4.80	5.10	5.30
	$yd^3$	6.50	6.50	6.25	6.75	7.00
Capacity – Rated at 110% Fill Factor	m <sup>3</sup>	5.50	5.50	5.30	5.60	5.80
	$yd^3$	7.25	7.25	7.00	7.25	7.50
Width	mm	3220	3271	3271	3357	3357
	ft/in	10'6"	10'8"	10'8"	11'0"	11'0"
<b>16</b> † Dump Clearance at Maximum Lift	mm	3142	2987	2987	3128	3104
and 45° Discharge	ft/in	10'3"	9'9"	9'9"	10'3"	10'2"
17† Reach at Maximum Lift and	mm	1369	1505	1505	1369	1395
45° Discharge	ft/in	4'5"	4'11"	4'11"	4'5"	4'6"
Reach at Level Lift Arm and	mm	3034	3239	3239	3043	3080
Bucket Level	ft/in	9'11"	10'7"	10'7"	9'11"	10'1"
A† Digging Depth	mm	98	98	68	108	103
	in	3.8"	3.8"	2.6"	4.2"	4.0"
12† Overall Length	mm	9292	9516	9516	9309	9342
	ft/in	30'6"	31'3"	31'3"	30'7"	30'8"
<b>B</b> † Overall Height with Bucket at	mm	6289	6289	6289	6233	6269
Maximum Lift	ft/in	20'8"	20'8"	20'8"	20'6"	20'7"
Loader Clearance Circle Radius	mm	7614	7704	7704	7684	7692
with Bucket at Carry Position	ft/in	25'0"	25'4"	25'4"	25'3"	25'3"
Static Tipping Load, Straight	kg	18 776	18 590	18 827	18 309	18 232
(With tire deflection)	lb	41,384	40,972	41,496	40,354	40,184
Static Tipping Load, Straight	kg	19 969	19 780	20 019	19 495	19 423
(No tire deflection)	lb	44,012	43,596	44,123	42,967	42,808
Static Tipping Load,	kg	16 396	16 210	16 431	15 933	15 859
Articulated (With tire deflection)	lb	36,138	35,726	36,214	35,118	34,953
Static Tipping Load, Articulated	kg	17 605	17 416	17 638	17 137	17 067
(No tire deflection)	lb	38,802	38,386	38,874	37,770	37,617
Breakout Force(§)	kN	198	197	210	190	185
~	lbf	44,631	44,324	47,204	42,780	41,668
Operating Weight*	kg	25 003	25 141	24 978	25 189	25 235
- 5 5	lb	55,107	55,411	55,051	55,516	55,617

<sup>\*</sup> Static tipping loads and operating weights shown are based on a machine configuration with Bridgestone 26.5R25 VJT L3 radial tires, full fluids, operator, standard counterweight, ride control, cold start, roading fenders, Product Link, manual diff lock/open axles (front and rear), power train guard, secondary steering and sound suppression.

Other buckets are available and offerings vary by region. Consult your local Cat dealer for further details.

<sup>†</sup> Illustration shown with Dimension charts.

<sup>\*\*\*</sup>Rock bucket specifications are given on Bridgestone 26.5R25 VSDL L5 radial tires.

<sup>(§)</sup> Measured 100 mm (4") behind tip of cutting edge with bucket hinge pin as pivot point in accordance with ISO 14397-2:2007.

<sup>(</sup>With tire deflection) Full compliance to ISO 14397-1:2007 Sections 1 thru 6, which requires 2% verification between calculations and testing.

<sup>(</sup>No tire deflection) Compliance to ISO 14397-1:2007 Sections 1 thru 5.

#### **Operating Specifications – Buckets (continued)**

Linkage			Standard Linkage	
Bucket Type		Ge	neral Purpose – Pin-On – Abras	ion
Edge Type		Bolt-On Cutting Edges	Bolt-On Cutting Edges	Bolt-On Cutting Edges
Capacity – Rated	$m^3$	5.10	5.30	5.50
	yd³	6.75	7.00	7.25
Capacity – Rated at 110% Fill Factor	m <sup>3</sup>	5.60	5.80	6.10
	$yd^3$	7.25	7.50	8.00
Width	mm	3357	3357	3357
	ft/in	11'0"	11'0"	11'0"
6† Dump Clearance at Maximum Lift	mm	3132	3105	3077
and 45° Discharge	ft/in	10'3"	10'2"	10'1"
7† Reach at Maximum Lift and	mm	1372	1396	1421
45° Discharge	ft/in	4'6"	4'6"	4'7"
Reach at Level Lift Arm and	mm	3043	3080	3118
Bucket Level	ft/in	9'11"	10'1"	10'2"
A† Digging Depth	mm	103	103	103
	in	4.0"	4.0"	4.0"
2† Overall Length	mm	9305	9342	9380
	ft/in	30'7"	30'8"	30'10"
B† Overall Height with Bucket at	mm	6240	6277	6298
Maximum Lift	ft/in	20'6"	20'8"	20'8"
Loader Clearance Circle Radius	mm	7681	7691	7701
with Bucket at Carry Position	ft/in	25'3"	25'3"	25'4"
Static Tipping Load, Straight	kg	18 295	18 221	18 153
(With tire deflection)	lb	40,322	40,160	40,010
Static Tipping Load, Straight	kg	19 480	19 411	19 349
(No tire deflection)	lb	42,934	42,783	42,646
Static Tipping Load,	kg	15 919	15 848	15 782
Articulated (With tire deflection)	lb	35,087	34,930	34,784
Static Tipping Load, Articulated	kg	17 122	17 056	16 996
(No tire deflection)	lb	37,738	37,593	37,459
Breakout Force(§)	kN	190	185	180
<del></del>	lbf	42,753	41,648	40,570
Operating Weight*	kg	25 199	25 241	25 279
	lb	55,538	55,631	55,715

<sup>\*</sup> Static tipping loads and operating weights shown are based on a machine configuration with Bridgestone 26.5R25 VJT L3 radial tires, full fluids, operator, standard counterweight, ride control, cold start, roading fenders, Product Link, manual diff lock/open axles (front and rear), power train guard, secondary steering and sound suppression.

(With tire deflection) Full compliance to ISO 14397-1:2007 Sections 1 thru 6, which requires 2% verification between calculations and testing.

(No tire deflection) Compliance to ISO 14397-1:2007 Sections 1 thru 5.

Other buckets are available and offerings vary by region. Consult your local Cat dealer for further details.

<sup>†</sup> Illustration shown with Dimension charts.

<sup>\*\*\*</sup>Rock bucket specifications are given on Bridgestone 26.5R25 VSDL L5 radial tires.

<sup>(§)</sup> Measured 100 mm (4") behind tip of cutting edge with bucket hinge pin as pivot point in accordance with ISO 14397-2:2007.

Linkage			Standard Linkage								
Bucket Type			Gen	eral Purpose -	- Hook-on – Fusio	n™					
Edge Type		Bolt-On Cutting Edges	Teeth and Segments	Tips	Bolt-On Cutting Edges	Teeth and Segments	Tips				
Capacity – Rated	$m^3$	4.20	4.20	4.00	4.40	4.40	4.20				
	$yd^3$	5.50	5.50	5.25	5.75	5.75	5.50				
Capacity – Rated at 110% Fill Factor	m <sup>3</sup>	4.60	4.60	4.40	4.80	4.80	4.60				
	$yd^3$	6.00	6.00	5.75	6.25	6.25	6.00				
Width	mm	3220	3271	3271	3220	3271	3271				
	ft/in	10'6"	10'8"	10'8"	10'6"	10'8"	10'8"				
16† Dump Clearance at Maximum Lift	mm	3200	3046	3046	3205	3052	3052				
and 45° Discharge	ft/in	10'5"	9'11"	9'11"	10'6"	10'0"	10'0"				
17† Reach at Maximum Lift and	mm	1329	1466	1466	1324	1462	1462				
45° Discharge	ft/in	4'4"	4'9"	4'9"	4'4"	4'9"	4'9"				
Reach at Level Lift Arm and	mm	2962	3167	3167	2955	3160	3160				
Bucket Level	ft/in	9'8"	10'4"	10'4"	9'8"	10'4"	10'4"				
A† Digging Depth	mm	98	98	68	98	98	68				
	in	3.8"	3.8"	2.6"	3.8"	3.8"	2.6"				
12† Overall Length	mm	9220	9444	9444	9213	9437	9437				
	ft/in	30'3"	31'0"	31'0"	30'3"	31'0"	31'0"				
<b>B</b> † Overall Height with Bucket at	mm	6041	6041	6041	6210	6210	6210				
Maximum Lift	ft/in	19'10"	19'10"	19'10"	20'5"	20'5"	20'5"				
Loader Clearance Circle Radius	mm	7611	7705	7705	7609	7702	7702				
with Bucket at Carry Position	ft/in	25'0"	25'4"	25'4"	25'0"	25'4"	25'4"				
Static Tipping Load, Straight	kg	18 251	18 067	18 423	18 254	18 071	18 433				
(With tire deflection)	1b	40,225	39,821	40,605	40,233	39,829	40,626				
Static Tipping Load, Straight	kg	19 416	19 231	19 600	19 431	19 245	19 621				
(No tire deflection)	1b	42,794	42,386	43,199	42,827	42,418	43,246				
Static Tipping Load,	kg	15 886	15 703	16 041	15 884	15 700	16 043				
Articulated (With tire deflection)	1b	35,014	34,610	35,354	35,009	34,604	35,360				
Static Tipping Load, Articulated	kg	17 070	16 885	17 236	17 078	16 893	17 250				
(No tire deflection)	lb	37,623	37,215	37,988	37,641	37,232	38,019				
Breakout Force(§)	kN	203	201	215	203	202	216				
	lbf	45,612	45,305	48,373	45,785	45,478	48,571				
Operating Weight*	kg	25 276	25 414	25 251	25 318	25 456	25 293				
	1b	55,708	56,012	55,652	55,801	56,105	55,745				

<sup>\*</sup> Static tipping loads and operating weights shown are based on a machine configuration with Bridgestone 26.5R25 VJT L3 radial tires, full fluids, operator, standard counterweight, ride control, cold start, roading fenders, Product Link, manual diff lock/open axles (front and rear), power train guard, secondary steering and sound suppression.

<sup>†</sup> Illustration shown with Dimension charts.

<sup>\*\*\*</sup> Rock bucket specifications are given on Bridgestone 26.5R25 VSDL L5 radial tires.

<sup>(§)</sup> Measured 100 mm (4") behind tip of cutting edge with bucket hinge pin as pivot point in accordance with ISO 14397-2:2007.

<sup>(</sup>With tire deflection) Full compliance to ISO 14397-1:2007 Sections 1 thru 6, which requires 2% verification between calculations and testing.

<sup>(</sup>No tire deflection) Compliance to ISO 14397-1:2007 Sections 1 thru 5.

Other buckets are available and offerings vary by region. Consult your local Cat dealer for further details.

Linkage				Standard	l Linkage		
Bucket Type			Gene	ral Purpose -	- Hook-on – F	usion	
Edge Type		Bolt-On Cutting Edges	Teeth and Segments	Tips	Bolt-On Cutting Edges	Teeth and Segments	Tips
Capacity – Rated	m <sup>3</sup>	4.60	4.60	4.40	4.80	4.80	4.60
	yd³	6.00	6.00	5.75	6.25	6.25	6.00
Capacity - Rated at 110% Fill Factor	$m^3$	5.10	5.10	4.80	5.30	5.30	5.10
	$yd^3$	6.75	6.75	6.25	7.00	7.00	6.75
Width	mm	3220	3271	3271	3220	3271	3271
	ft/in	10'6"	10'8"	10'8"	10'6"	10'8"	10'8"
<b>16</b> † Dump Clearance at Maximum Lift	mm	3162	3008	3008	3135	2980	2980
and 45° Discharge	ft/in	10'4"	9'10"	9'10"	10'3"	9'9"	9'9"
17† Reach at Maximum Lift and	mm	1359	1497	1497	1381	1517	1517
45° Discharge	ft/in	4'5"	4'10"	4'10"	4'6"	4'11"	4'11"
Reach at Level Lift Arm and	mm	3012	3217	3217	3047	3252	3252
Bucket Level	ft/in	9'10"	10'6"	10'6"	9'11"	10'8"	10'8"
A† Digging Depth	mm	98	98	68	98	98	68
	in	3.8"	3.8"	2.6"	3.8"	3.8"	2.6"
12† Overall Length	mm	9270	9494	9494	9305	9529	9529
	ft/in	30'5"	31'2"	31'2"	30'7"	31'4"	31'4"
<b>B</b> <sup>†</sup> Overall Height with Bucket at	mm	6216	6216	6216	6275	6275	6275
Maximum Lift	ft/in	20'5"	20'5"	20'5"	20'8"	20'8"	20'8"
Loader Clearance Circle Radius	mm	7626	7719	7719	7636	7730	7730
with Bucket at Carry Position	ft/in	25'1"	25'4"	25'4"	25'1"	25'5"	25'5"
Static Tipping Load, Straight	kg	18 103	17 918	18 274	18 095	17 910	18 264
(With tire deflection)	lb	39,899	39,493	40,276	39,882	39,474	40,254
Static Tipping Load, Straight	kg	19 277	19 091	19 460	19 275	19 088	19 456
(No tire deflection)	lb	42,488	42,077	42,890	42,483	42,070	42,881
Static Tipping Load,	kg	15 742	15 557	15 895	15 735	15 549	15 886
Articulated (With tire deflection)	lb	34,696	34,289	35,034	34,680	34,272	35,014
Static Tipping Load, Articulated	kg	16 935	16 748	17 099	16 933	16 746	17 096
(No tire deflection)	lb	37,325	36,914	37,687	37,321	36,908	37,680
Breakout Force(§)	kN	195	194	207	190	189	201
	lbf	43,938	43,631	46,509	42,894	42,587	45,347
Operating Weight*	kg	25 377	25 515	25 352	25 372	25 510	25 347
	lb	55,930	56,234	55,874	55,919	56,223	55,863

<sup>\*</sup>Static tipping loads and operating weights shown are based on a machine configuration with Bridgestone 26.5R25 VJT L3 radial tires, full fluids, operator, standard counterweight, ride control, cold start, roading fenders, Product Link, manual diff lock/open axles (front and rear), power train guard, secondary steering and sound suppression.

<sup>†</sup> Illustration shown with Dimension charts.

<sup>\*\*\*</sup>Rock bucket specifications are given on Bridgestone 26.5R25 VSDL L5 radial tires.

<sup>(§)</sup> Measured 100 mm (4") behind tip of cutting edge with bucket hinge pin as pivot point in accordance with ISO 14397-2:2007.

<sup>(</sup>With tire deflection) Full compliance to ISO 14397-1:2007 Sections 1 thru 6, which requires 2% verification between calculations and testing.

<sup>(</sup>No tire deflection) Compliance to ISO 14397-1:2007 Sections 1 thru 5.

Other buckets are available and offerings vary by region. Consult your local Cat dealer for further details.

#### **Operating Specifications – Buckets (continued)**

Linkage				Standard Linkag	je	
Bucket Type		General P	urpose – Hook-on	– Fusion		se – Hook-on – Large
Edge Type		Bolt-On Cutting Edges	Teeth and Segments	Tips	Bolt-On Cutting Edges	Bolt-On Cutting Edges
Capacity – Rated	m <sup>3</sup>	5.00	5.00	4.80	4.00	4.40
	yd³	6.50	6.50	6.25	5.25	5.75
Capacity – Rated at 110% Fill Factor	m <sup>3</sup>	5.50	5.50	5.30	4.40	4.80
	$yd^3$	7.25	7.25	7.00	5.75	6.25
Width	mm	3220	3271	3271	3220	3220
	ft/in	10'6"	10'8"	10'8"	10'6"	10'6"
16† Dump Clearance at Maximum Lift	mm	3111	2956	2956	3133	3070
and 45° Discharge	ft/in	10'2"	9'8"	9'8"	10'3"	10'0"
17† Reach at Maximum Lift and	mm	1402	1538	1538	1436	1482
45° Discharge	ft/in	4'7"	5'0"	5'0"	4'8"	4'10"
Reach at Level Lift Arm and	mm	3079	3284	3284	3084	3164
Bucket Level	ft/in	10'1"	10'9"	10'9"	10'1"	10'4"
A† Digging Depth	mm	98	98	68	92	92
	in	3.8"	3.8"	2.6"	3.6"	3.6"
12† Overall Length	mm	9337	9561	9561	9338	9418
	ft/in	30'8"	31'5"	31'5"	30'8"	30'11"
<b>B</b> † Overall Height with Bucket at	mm	6301	6301	6301	6207	6324
Maximum Lift	ft/in	20'9"	20'9"	20'9"	20'5"	20'9"
Loader Clearance Circle Radius	mm	7646	7740	7740	7630	7654
with Bucket at Carry Position	ft/in	25'1"	25'5"	25'5"	25'1"	25'2"
Static Tipping Load, Straight	kg	17 976	17 790	18 142	17 052	16 895
(With tire deflection)	lb	39,619	39,209	39,986	37,583	37,238
Static Tipping Load, Straight	kg	19 159	18 970	19 336	18 136	17 993
(No tire deflection)	lb	42,226	41,811	42,618	39,972	39,656
Static Tipping Load,	kg	15 617	15 431	15 766	14 807	14 654
Articulated (With tire deflection)	lb	34,420	34,010	34,749	32,634	32,297
Static Tipping Load, Articulated	kg	16 818	16 630	16 978	15 913	15 773
(No tire deflection)	lb	37,068	36,653	37,420	35,072	34,763
Breakout Force(§)	kN	186	185	196	184	174
	lbf	41,878	41,571	44,223	41,406	39,186
Operating Weight*	kg	25 463	25 600	25 437	25 481	25 587
	lb	56,119	56,423	56,063	56,159	56,393

<sup>\*</sup> Static tipping loads and operating weights shown are based on a machine configuration with Bridgestone 26.5R25 VJT L3 radial tires, full fluids, operator, standard counterweight, ride control, cold start, roading fenders, Product Link, manual diff lock/open axles (front and rear), power train guard, secondary steering and sound suppression.

(With tire deflection) Full compliance to ISO 14397-1:2007 Sections 1 thru 6, which requires 2% verification between calculations and testing.

(No tire deflection) Compliance to ISO 14397-1:2007 Sections 1 thru 5.

Other buckets are available and offerings vary by region. Consult your local Cat dealer for further details.

<sup>†</sup> Illustration shown with Dimension charts.

<sup>\*\*\*</sup>Rock bucket specifications are given on Bridgestone 26.5R25 VSDL L5 radial tires.

<sup>(§)</sup> Measured 100 mm (4") behind tip of cutting edge with bucket hinge pin as pivot point in accordance with ISO 14397-2:2007.

Linkage				Standar	d Linkage		
Bucket Type				Flat Floo	or – Pin-On		
Edge Type		Bolt-On Cutting Edges	Teeth and Segments	Tips	Bolt-On Cutting Edges	Teeth and Segments	Tips
Capacity – Rated	m³	4.60	4.60	4.40	4.80	4.80	4.60
	$yd^3$	6.00	6.00	5.75	6.25	6.25	6.00
Capacity – Rated at 110% Fill Factor	$m^3$	5.10	5.10	4.80	5.30	5.30	5.10
	$yd^3$	6.75	6.75	6.25	7.00	7.00	6.75
Width	mm	3220	3271	3271	3220	3271	3271
	ft/in	10'6"	10'8"	10'8"	10'6"	10'8"	10'8"
<b>16</b> † Dump Clearance at Maximum Lift	mm	3125	2962	2962	3104	2941	2941
and 45° Discharge	ft/in	10'3"	9'8"	9'8"	10'2"	9'7"	9'7"
17† Reach at Maximum Lift and	mm	1248	1375	1375	1269	1396	1396
45° Discharge	ft/in	4'1"	4'6"	4'6"	4'1"	4'6"	4'6"
Reach at Level Lift Arm and	mm	2976	3181	3181	3006	3211	3211
Bucket Level	ft/in	9'9"	10'5"	10'5"	9'10"	10'6"	10'6"
A† Digging Depth	mm	98	98	68	98	98	68
	in	3.8"	3.8"	2.6"	3.8"	3.8"	2.6"
12† Overall Length	mm	9234	9458	9458	9264	9488	9488
	ft/in	30'4"	31'1"	31'1"	30'5"	31'2"	31'2"
<b>B</b> † Overall Height with Bucket at	mm	6167	6167	6167	6198	6198	6198
Maximum Lift	ft/in	20'3"	20'3"	20'3"	20'5"	20'5"	20'5"
Loader Clearance Circle Radius	mm	7599	7687	7687	7607	7696	7696
with Bucket at Carry Position	ft/in	25'0"	25'3"	25'3"	25'0"	25'3"	25'3"
Static Tipping Load, Straight	kg	18 605	18 420	18 773	18 553	18 368	18 605
(With tire deflection)	lb	41,007	40,599	41,376	40,892	40,484	41,005
Static Tipping Load, Straight	kg	19 771	19 584	19 950	19 725	19 537	19 776
(No tire deflection)	lb	43,577	43,165	43,970	43,474	43,061	43,586
Static Tipping Load,	kg	16 233	16 048	16 382	16 182	15 997	16 216
Articulated (With tire deflection)	lb	35,778	35,370	36,108	35,666	35,257	35,741
Static Tipping Load, Articulated	kg	17 417	17 230	17 577	17 372	17 184	17 405
(No tire deflection)	lb	38,388	37,976	38,741	38,288	37,875	38,360
Breakout Force(§)	kN	201	199	213	196	195	208
	lbf	45,185	44,876	47,895	44,213	43,906	46,811
Operating Weight*	kg	24 936	25 074	24 911	24 970	25 108	24 945
<del>-</del>	lb	54,958	55,262	54,902	55,034	55,338	54,978

<sup>\*</sup> Static tipping loads and operating weights shown are based on a machine configuration with Bridgestone 26.5R25 VJT L3 radial tires, full fluids, operator, standard counterweight, ride control, cold start, roading fenders, Product Link, manual diff lock/open axles (front and rear), power train guard, secondary steering and sound suppression.

<sup>†</sup> Illustration shown with Dimension charts.

<sup>\*\*\*</sup>Rock bucket specifications are given on Bridgestone 26.5R25 VSDL L5 radial tires.

<sup>(§)</sup> Measured 100 mm (4") behind tip of cutting edge with bucket hinge pin as pivot point in accordance with ISO 14397-2:2007.

<sup>(</sup>With tire deflection) Full compliance to ISO 14397-1:2007 Sections 1 thru 6, which requires 2% verification between calculations and testing.

<sup>(</sup>No tire deflection) Compliance to ISO 14397-1:2007 Sections 1 thru 5.

Other buckets are available and offerings vary by region. Consult your local Cat dealer for further details.

Linkage				Standaı	rd Linkage		
Bucket Type				Flat Floo	or – Pin-On		
Edge Type		Bolt-On Cutting Edges	Teeth and Segments	Tips	Bolt-On Cutting Edges	Teeth and Segments	Tips
Capacity – Rated	$m^3$	5.00	5.00	4.80	5.20	5.20	5.00
	$yd^3$	6.50	6.50	6.25	6.75	6.75	6.50
Capacity - Rated at 110% Fill Factor	$m^3$	5.50	5.50	5.30	5.70	5.70	5.50
	$yd^3$	7.25	7.25	7.00	7.50	7.50	7.25
Width	mm	3220	3271	3271	3220	3271	3271
	ft/in	10'6"	10'8"	10'8"	10'6"	10'8"	10'8"
16† Dump Clearance at Maximum Lift	mm	3075	2913	2913	3054	2891	2891
and 45° Discharge	ft/in	10'1"	9'6"	9'6"	10'0"	9'5"	9'5"
17† Reach at Maximum Lift and	mm	1297	1424	1424	1318	1445	1445
45° Discharge	ft/in	4'3"	4'8"	4'8"	4'3"	4'8"	4'8"
Reach at Level Lift Arm and	mm	3046	3251	3251	3076	3281	3281
Bucket Level	ft/in	9'11"	10'8"	10'8"	10'1"	10'9"	10'9"
A† Digging Depth	mm	98	98	68	98	98	68
	in	3.8"	3.8"	2.6"	3.8"	3.8"	2.6"
12† Overall Length	mm	9304	9528	9528	9334	9558	9558
	ft/in	30'7"	31'4"	31'4"	30'8"	31'5"	31'5"
<b>B</b> † Overall Height with Bucket at	mm	6228	6228	6228	6270	6270	6270
Maximum Lift	ft/in	20'6"	20'6"	20'6"	20'7"	20'7"	20'7"
Loader Clearance Circle Radius	mm	7618	7707	7707	7626	7715	7715
with Bucket at Carry Position	ft/in	25'0"	25'4"	25'4"	25'1"	25'4"	25'4"
Static Tipping Load, Straight	kg	18 479	18 293	18 626	18 426	18 239	18 584
(With tire deflection)	1b	40,729	40,318	41,052	40,612	40,200	40,959
Static Tipping Load, Straight	kg	19 657	19 469	19 813	19 609	19 420	19 777
(No tire deflection)	lb	43,325	42,910	43,669	43,220	42,803	43,590
Static Tipping Load,	kg	16 109	15 923	16 239	16 058	15 871	16 198
Articulated (With tire deflection)	lb	35,506	35,095	35,791	35,392	34,979	35,700
Static Tipping Load, Articulated	kg	17 306	17 118	17 444	17 259	17 070	17 409
(No tire deflection)	lb	38,142	37,728	38,447	38,040	37,623	38,371
Breakout Force(§)	kN	191	189	202	187	185	197
	lbf	42,965	42,658	45,423	42,071	41,764	44,432
Operating Weight*	kg	25 020	25 158	24 995	25 055	25 193	25 030
	lb	55,144	55,448	55,088	55,221	55,525	55,165

<sup>\*</sup> Static tipping loads and operating weights shown are based on a machine configuration with Bridgestone 26.5R25 VJT L3 radial tires, full fluids, operator, standard counterweight, ride control, cold start, roading fenders, Product Link, manual diff lock/open axles (front and rear), power train guard, secondary steering and sound suppression.

<sup>†</sup> Illustration shown with Dimension charts.

<sup>\*\*\*</sup> Rock bucket specifications are given on Bridgestone 26.5R25 VSDL L5 radial tires.

<sup>(§)</sup> Measured 100 mm (4") behind tip of cutting edge with bucket hinge pin as pivot point in accordance with ISO 14397-2:2007.

<sup>(</sup>With tire deflection) Full compliance to ISO 14397-1:2007 Sections 1 thru 6, which requires 2% verification between calculations and testing.

<sup>(</sup>No tire deflection) Compliance to ISO 14397-1:2007 Sections 1 thru 5.

Other buckets are available and offerings vary by region. Consult your local Cat dealer for further details.

Linkage		Standard Linkage								
Bucket Type		Flat Floo	or – Pin-On – BO	GE – STD	Flat F	loor – Pin-On – STD – FMT	BGE –			
Edge Type		Bolt-On Cutting Edges	Bolt-On Cutting Edges	Bolt-On Cutting Edges	Tips	Tips	Tips			
Capacity – Rated	$m^3$	4.60	4.80	5.00	4.40	4.80	5.00			
	yd³	6.00	6.25	6.50	5.75	6.25	6.50			
Capacity – Rated at 110% Fill Factor	m <sup>3</sup>	5.10	5.30	5.50	4.80	5.30	5.50			
	$yd^3$	6.75	7.00	7.25	6.25	7.00	7.25			
Width	mm	3220	3220	3238	3312	3312	3312			
	ft/in	10'6"	10'6"	10'7"	10'10"	10'10"	10'10"			
16† Dump Clearance at Maximum Lift	mm	3121	3104	3075	2981	2935	2914			
and 45° Discharge	ft/in	10'2"	10'2"	10'1"	9'9"	9'7"	9'6"			
17† Reach at Maximum Lift and	mm	1251	1269	1297	1425	1471	1492			
45° Discharge	ft/in	4'1"	4'1"	4'3"	4'8"	4'9"	4'10"			
Reach at Level Lift Arm and	mm	2981	3006	3046	3203	3268	3298			
Bucket Level	ft/in	9'9"	9'10"	9'11"	10'6"	10'8"	10'9"			
A† Digging Depth	mm	98	98	98	73	73	73			
	in	3.8"	3.8"	3.8"	2.8"	2.8"	2.8"			
12† Overall Length	mm	9239	9264	9304	9443	9508	9538			
	ft/in	30'4"	30'5"	30'7"	31'0"	31'3"	31'4"			
B† Overall Height with Bucket at	mm	6202	6192	6218	6202	6263	6263			
Maximum Lift	ft/in	20'5"	20'4"	20'5"	20'5"	20'7"	20'7"			
Loader Clearance Circle Radius	mm	7600	7607	7626	7694	7712	7721			
with Bucket at Carry Position	ft/in	25'0"	25'0"	25'1"	25'3"	25'4"	25'4"			
Static Tipping Load, Straight	kg	17 741	17 934	17 843	17 899	18 011	17 899			
(With tire deflection)	lb	39,103	39,528	39,328	39,450	39,697	39,450			
Static Tipping Load, Straight	kg	18 868	19 089	19 003	19 036	19 189	19 077			
(No tire deflection)	lb	41,586	42,074	41,884	41,956	42,293	42,045			
Static Tipping Load,	kg	15 405	15 572	15 484	15 545	15 631	15 523			
Articulated (With tire deflection)	lb	33,952	34,322	34,128	34,261	34,451	34,213			
Static Tipping Load, Articulated	kg	16 551	16 746	16 663	16 701	16 827	16 719			
(No tire deflection)	lb	36,478	36,908	36,725	36,810	37,086	36,848			
Breakout Force(§)	kN	198	194	189	209	199	195			
<del></del>	lbf	44,511	43,774	42,543	47,132	44,895	43,864			
Operating Weight*	kg	25 474	25 451	25 514	25 458	25 514	25 586			
	lb	56,144	56,094	56,233	56,109	56,233	56,391			

<sup>\*</sup> Static tipping loads and operating weights shown are based on a machine configuration with Bridgestone 26.5R25 VJT L3 radial tires, full fluids, operator, standard counterweight, ride control, cold start, roading fenders, Product Link, manual diff lock/open axles (front and rear), power train guard, secondary steering and sound suppression.

<sup>†</sup> Illustration shown with Dimension charts.

<sup>\*\*\*</sup>Rock bucket specifications are given on Bridgestone 26.5R25 VSDL L5 radial tires.

<sup>(§)</sup> Measured 100 mm (4") behind tip of cutting edge with bucket hinge pin as pivot point in accordance with ISO 14397-2:2007.

<sup>(</sup>With tire deflection) Full compliance to ISO 14397-1:2007 Sections 1 thru 6, which requires 2% verification between calculations and testing.

<sup>(</sup>No tire deflection) Compliance to ISO 14397-1:2007 Sections 1 thru 5.

Other buckets are available and offerings vary by region. Consult your local Cat dealer for further details.

Linkage				Standar	d Linkage		
Bucket Type				Flat Floor – Pi	n-On – Abrasion		
Edge Type		Bolt-On Cutting Edges	Teeth and Segments	Tips	Bolt-On Cutting Edges	Teeth and Segments	Tips
Capacity – Rated	$m^3$	4.60	4.60	4.40	4.80	4.80	4.60
	$yd^3$	6.00	6.00	5.75	6.25	6.25	6.00
Capacity - Rated at 110% Fill Factor	$m^3$	5.10	5.10	4.80	5.30	5.30	5.10
	$yd^3$	6.75	6.75	6.25	7.00	7.00	6.75
Width	mm	3220	3271	3271	3220	3271	3271
	ft/in	10'6"	10'8"	10'8"	10'6"	10'8"	10'8"
16† Dump Clearance at Maximum Lift	mm	3125	2962	2962	3104	2941	2941
and 45° Discharge	ft/in	10'3"	9'8"	9'8"	10'2"	9'7"	9'7"
17† Reach at Maximum Lift and	mm	1248	1375	1375	1269	1396	1396
45° Discharge	ft/in	4'1"	4'6"	4'6"	4'1"	4'6"	4'6"
Reach at Level Lift Arm and	mm	2976	3181	3181	3006	3211	3211
Bucket Level	ft/in	9'9"	10'5"	10'5"	9'10"	10'6"	10'6"
A† Digging Depth	mm	98	98	68	98	98	68
	in	3.8"	3.8"	2.6"	3.8"	3.8"	2.6"
12† Overall Length	mm	9234	9458	9458	9264	9488	9488
	ft/in	30'4"	31'1"	31'1"	30'5"	31'2"	31'2"
<b>B</b> † Overall Height with Bucket at	mm	6167	6167	6167	6198	6198	6198
Maximum Lift	ft/in	20'3"	20'3"	20'3"	20'5"	20'5"	20'5"
Loader Clearance Circle Radius	mm	7599	7687	7687	7607	7696	7696
with Bucket at Carry Position	ft/in	25'0"	25'3"	25'3"	25'0"	25'3"	25'3"
Static Tipping Load, Straight	kg	18 461	18 277	18 606	18 405	18 220	18 577
(With tire deflection)	lb	40,688	40,282	41,007	40,566	40,158	40,945
Static Tipping Load, Straight	kg	19 626	19 440	19 780	19 576	19 389	19 759
(No tire deflection)	lb	43,257	42,846	43,595	43,145	42,733	43,550
Static Tipping Load,	kg	16 088	15 904	16 215	16 034	15 848	16 188
Articulated (With tire deflection)	lb	35,459	35,053	35,739	35,339	34,930	35,679
Static Tipping Load, Articulated	kg	17 272	17 086	17 407	17 223	17 035	17 388
(No tire deflection)	lb	38,068	37,658	38,366	37,959	37,547	38,324
Breakout Force(§)	kN	200	199	212	196	194	207
	lbf	45,052	44,745	47,755	44,075	43,768	46,666
Operating Weight*	kg	25 077	25 215	25 052	25 114	25 252	25 089
	lb	55,269	55,573	55,214	55,351	55,655	55,296

<sup>\*</sup> Static tipping loads and operating weights shown are based on a machine configuration with Bridgestone 26.5R25 VJT L3 radial tires, full fluids, operator, standard counterweight, ride control, cold start, roading fenders, Product Link, manual diff lock/open axles (front and rear), power train guard, secondary steering and sound suppression.

<sup>†</sup> Illustration shown with Dimension charts.

<sup>\*\*\*</sup> Rock bucket specifications are given on Bridgestone 26.5R25 VSDL L5 radial tires.

<sup>(§)</sup> Measured 100 mm (4") behind tip of cutting edge with bucket hinge pin as pivot point in accordance with ISO 14397-2:2007.

<sup>(</sup>With tire deflection) Full compliance to ISO 14397-1:2007 Sections 1 thru 6, which requires 2% verification between calculations and testing.

<sup>(</sup>No tire deflection) Compliance to ISO 14397-1:2007 Sections 1 thru 5.

Other buckets are available and offerings vary by region. Consult your local Cat dealer for further details.

Linkage				St	tandard Linka	age		
Bucket Type				Flat Floo	or – Pin-On –	Abrasion		
Edge Type		Bolt-On Cutting Edges	Teeth and Segments	Tips	Bolt-On Cutting Edges	Teeth and Segments	Tips	Bolt-On Cutting Edges
Capacity – Rated	$m^3$	5.00	5.00	4.80	5.20	5.20	5.00	5.40
	yd³	6.50	6.50	6.25	6.75	6.75	6.50	7.00
Capacity – Rated at 110% Fill Factor	m <sup>3</sup>	5.50	5.50	5.30	5.70	5.70	5.50	5.90
	$yd^3$	7.25	7.25	7.00	7.50	7.50	7.25	7.75
Width	mm	3220	3271	3271	3220	3271	3271	3230
	ft/in	10'6"	10'8"	10'8"	10'6"	10'8"	10'8"	10'7"
16† Dump Clearance at Maximum Lift	mm	3075	2913	2913	3054	2891	2891	3026
and 45° Discharge	ft/in	10'1"	9'6"	9'6"	10'0"	9'5"	9'5"	9'11"
17† Reach at Maximum Lift and	mm	1297	1424	1424	1318	1445	1445	1340
45° Discharge	ft/in	4'3"	4'8"	4'8"	4'3"	4'8"	4'8"	4'4"
Reach at Level Lift Arm and	mm	3046	3251	3251	3076	3281	3281	3111
Bucket Level	ft/in	9'11"	10'8"	10'8"	10'1"	10'9"	10'9"	10'2"
A† Digging Depth	mm	98	98	68	98	98	68	103
	in	3.8"	3.8"	2.6"	3.8"	3.8"	2.6"	4.0"
12† Overall Length	mm	9304	9528	9528	9334	9558	9558	9373
	ft/in	30'7"	31'4"	31'4"	30'8"	31'5"	31'5"	30'9"
<b>B</b> † Overall Height with Bucket at	mm	6239	6239	6239	6270	6270	6270	6311
Maximum Lift	ft/in	20'6"	20'6"	20'6"	20'7"	20'7"	20'7"	20'9"
Loader Clearance Circle Radius	mm	7618	7707	7707	7626	7715	7715	7642
with Bucket at Carry Position	ft/in	25'0"	25'4"	25'4"	25'1"	25'4"	25'4"	25'1"
Static Tipping Load, Straight	kg	18 323	18 137	18 464	18 266	18 079	18 405	18 209
(With tire deflection)	lb	40,384	39,974	40,694	40,258	39,846	40,565	40,134
Static Tipping Load, Straight	kg	19 500	19 312	19 649	19 448	19 259	19 595	19 397
(No tire deflection)	lb	42,978	42,564	43,308	42,863	42,446	43,189	42,753
Static Tipping Load,	kg	15 953	15 767	16 076	15 897	15 710	16 019	15 842
Articulated (With tire deflection)	1b	35,161	34,751	35,433	35,037	34,625	35,306	34,917
Static Tipping Load, Articulated	kg	17 148	16 960	17 280	17 097	16 908	17 227	17 049
(No tire deflection)	lb	37,796	37,381	38,085	37,683	37,266	37,969	37,576
Breakout Force(§)	kN	190	189	201	186	185	197	181
	lbf	42,821	42,514	45,271	41,923	41,616	44,276	40,848
Operating Weight*	kg	25 170	25 308	25 145	25 209	25 347	25 183	25 218
	lb	55,474	55,778	55,418	55,560	55,863	55,504	55,580

<sup>\*</sup> Static tipping loads and operating weights shown are based on a machine configuration with Bridgestone 26.5R25 VJT L3 radial tires, full fluids, operator, standard counterweight, ride control, cold start, roading fenders, Product Link, manual diff lock/open axles (front and rear), power train guard, secondary steering and sound suppression.

<sup>†</sup> Illustration shown with Dimension charts.

<sup>\*\*\*</sup>Rock bucket specifications are given on Bridgestone 26.5R25 VSDL L5 radial tires.

<sup>(§)</sup> Measured 100 mm (4") behind tip of cutting edge with bucket hinge pin as pivot point in accordance with ISO 14397-2:2007.

<sup>(</sup>With tire deflection) Full compliance to ISO 14397-1:2007 Sections 1 thru 6, which requires 2% verification between calculations and testing.

<sup>(</sup>No tire deflection) Compliance to ISO 14397-1:2007 Sections 1 thru 5.

Other buckets are available and offerings vary by region. Consult your local Cat dealer for further details.

Linkage		Standard Linkage									
Bucket Type			at Floor – Pin-O Abrasion – BGE		Flat Floor — Pin-On — Abrasion — BGE — FMT						
Edge Type		Bolt-On Cutting Edges	Bolt-On Cutting Edges	Bolt-On Cutting Edges	Tips	Tips	Tips				
Capacity – Rated	$m^3$	4.60	4.80	5.00	4.60	4.80	5.00				
	$yd^3$	6.00	6.25	6.50	6.00	6.25	6.50				
Capacity - Rated at 110% Fill Factor	$m^3$	5.10	5.30	5.50	5.10	5.30	5.50				
	$yd^3$	6.75	7.00	7.25	6.75	7.00	7.25				
Width	mm	3220	3220	3220	3311	3311	3311				
	ft/in	10'6"	10'6"	10'6"	10'10"	10'10"	10'10"				
16† Dump Clearance at Maximum Lift	mm	3121	3104	3090	2959	2931	2910				
and 45° Discharge	ft/in	10'2"	10'2"	10'1"	9'8"	9'7"	9'6"				
17† Reach at Maximum Lift and	mm	1251	1269	1283	1438	1467	1488				
45° Discharge	ft/in	4'1"	4'1"	4'2"	4'8"	4'9"	4'10"				
Reach at Level Lift Arm and	mm	2981	3006	3026	3228	3268	3298				
Bucket Level	ft/in	9'9"	9'10"	9'11"	10'7"	10'8"	10'9"				
A† Digging Depth	mm	98	98	98	73	73	73				
	in	3.8"	3.8"	3.8"	2.8"	2.8"	2.8"				
12† Overall Length	mm	9239	9264	9284	9473	9513	9543				
	ft/in	30'4"	30'5"	30'6"	31'1"	31'3"	31'4"				
B† Overall Height with Bucket at	mm	6205	6192	6292	6192	6231	6263				
Maximum Lift	ft/in	20'5"	20'4"	20'8"	20'4"	20'6"	20'7"				
Loader Clearance Circle Radius	mm	7600	7607	7612	7703	7714	7722				
with Bucket at Carry Position	ft/in	25'0"	25'0"	25'0"	25'4"	25'4"	25'5"				
Static Tipping Load, Straight	kg	17 742	17 939	17 918	18 134	18 035	17 968				
(With tire deflection)	lb	39,104	39,538	39,491	39,967	39,749	39,602				
Static Tipping Load, Straight	kg	18 868	19 094	19 088	19 309	19 216	19 155				
(No tire deflection)	lb	41,587	42,085	42,072	42,557	42,353	42,218				
Static Tipping Load,	kg	15 405	15 577	15 551	15 745	15 647	15 582				
Articulated (With tire deflection)	lb	33,954	34,332	34,274	34,702	34,487	34,343				
Static Tipping Load, Articulated	kg	16 551	16 751	16 740	16 938	16 847	16 787				
(No tire deflection)	lb	36,480	36,919	36,895	37,331	37,131	36,999				
Breakout Force(§)	kN	198	194	191	205	199	195				
W/	lbf	44,510	43,802	43,113	46,268	44,860	43,864				
Operating Weight*	kg	25 473	25 456	25 511	25 476	25 544	25 588				
	lb	56,142	56,105	56,226	56,148	56,298	56,395				

<sup>\*</sup> Static tipping loads and operating weights shown are based on a machine configuration with Bridgestone 26.5R25 VJT L3 radial tires, full fluids, operator, standard counterweight, ride control, cold start, roading fenders, Product Link, manual diff lock/open axles (front and rear), power train guard, secondary steering and sound suppression.

<sup>†</sup> Illustration shown with Dimension charts.

<sup>\*\*\*</sup>Rock bucket specifications are given on Bridgestone 26.5R25 VSDL L5 radial tires.

<sup>(§)</sup> Measured 100 mm (4") behind tip of cutting edge with bucket hinge pin as pivot point in accordance with ISO 14397-2:2007.

<sup>(</sup>With tire deflection) Full compliance to ISO 14397-1:2007 Sections 1 thru 6, which requires 2% verification between calculations and testing.

<sup>(</sup>No tire deflection) Compliance to ISO 14397-1:2007 Sections 1 thru 5.

Other buckets are available and offerings vary by region. Consult your local Cat dealer for further details.

inkage	Standard Linkage								
Bucket Type			Flat Floor – Pin-On – Abrasion Narrow		Flat Floor – Pin-On – Light Materia				
dge Type		Bolt-On Cutting Edges	Teeth and Segments	Tips	Bolt-On Cutting Edges				
Capacity – Rated	m <sup>3</sup>	4.80	4.80	4.60	10.00				
	$yd^3$	6.25	6.25	6.00	13.00				
Capacity – Rated at 110% Fill Factor	m <sup>3</sup>	5.30	5.30	5.10	10.90				
	$yd^3$	7.00	7.00	6.75	14.25				
Width	mm	2995	3050	3050	3943				
	ft/in	9'9"	10'0"	10'0"	12'11"				
6† Dump Clearance at Maximum Lift	mm	3027	2863	2863	2818				
and 45° Discharge	ft/in	9'11"	9'4"	9'4"	9'2"				
7† Reach at Maximum Lift and	mm	1339	1467	1467	1525				
45° Discharge	ft/in	4'4"	4'9"	4'9"	5'0"				
Reach at Level Lift Arm and	mm	3110	3316	3316	3389				
Bucket Level	ft/in	10'2"	10'10"	10'10"	11'1"				
A† Digging Depth	mm	103	98	68	119				
	in	4.0"	3.8"	2.6"	4.7"				
<b>2</b> † Overall Length	mm	9372	9597	9597	9663				
	ft/in	30'9"	31'6"	31'6"	31'9"				
3† Overall Height with Bucket at	mm	6336	6336	6336	6690				
Maximum Lift	ft/in	20'10"	20'10"	20'10"	22'0"				
Loader Clearance Circle Radius	mm	7535	7628	7628	8046				
with Bucket at Carry Position	ft/in	24'9"	25'1"	25'1"	26'5"				
Static Tipping Load, Straight	kg	18 038	17 738	18 059	18 315				
(With tire deflection)	lb	39,756	39,094	39,803	40,366				
Static Tipping Load, Straight	kg	19 200	18 894	19 229	19 595				
(No tire deflection)	lb	42,317	41,643	42,381	43,189				
Static Tipping Load,	kg	15 698	15 397	15 703	15 952				
Articulated (With tire deflection)	lb	34,599	33,936	34,609	35,158				
Static Tipping Load, Articulated	kg	16 879	16 573	16 891	17 249				
(No tire deflection)	lb	37,202	36,528	37,228	38,018				
Breakout Force(§)	kN	182	179	190	153				
	lbf	40,959	40,368	42,810	34,556				
Operating Weight*	kg	25 209	25 381	25 235	24 982				
Operating weight	lb	55,560	55,939	55,618	55,059				

<sup>\*</sup> Static tipping loads and operating weights shown are based on a machine configuration with Bridgestone 26.5R25 VJT L3 radial tires, full fluids, operator, standard counterweight, ride control, cold start, roading fenders, Product Link, manual diff lock/open axles (front and rear), power train guard, secondary steering and sound suppression.

<sup>†</sup> Illustration shown with Dimension charts.

<sup>\*\*\*</sup>Rock bucket specifications are given on Bridgestone 26.5R25 VSDL L5 radial tires.

<sup>(§)</sup> Measured 100 mm (4") behind tip of cutting edge with bucket hinge pin as pivot point in accordance with ISO 14397-2:2007.

<sup>(</sup>With tire deflection) Full compliance to ISO 14397-1:2007 Sections 1 thru 6, which requires 2% verification between calculations and testing.

<sup>(</sup>No tire deflection) Compliance to ISO 14397-1:2007 Sections 1 thru 5.

Other buckets are available and offerings vary by region. Consult your local Cat dealer for further details.

#### **Operating Specifications – Buckets (continued)**

Linkage				Standard	Linkage		
Bucket Type			FI	at Floor – Ho	ok-On – Fusio	on	
Edge Type		Bolt-On Cutting Edges	Teeth and Segments	Tips	Bolt-On Cutting Edges	Teeth and Segments	Tips
Capacity – Rated	m <sup>3</sup>	4.40	4.40	4.20	4.60	4.60	4.40
	yd³	5.75	5.75	5.50	6.00	6.00	5.75
Capacity - Rated at 110% Fill Factor	$m^3$	4.80	4.80	4.60	5.10	5.10	4.80
	$yd^3$	6.25	6.25	6.00	6.75	6.75	6.25
Width	mm	3220	3271	3271	3220	3271	3271
	ft/in	10'6"	10'8"	10'8"	10'6"	10'8"	10'8"
6† Dump Clearance at Maximum Lift	mm	3100	2937	2937	3074	2912	2912
and 45° Discharge	ft/in	10'2"	9'7"	9'7"	10'1"	9'6"	9'6"
7† Reach at Maximum Lift and	mm	1272	1399	1399	1298	1425	1425
45° Discharge	ft/in	4'2"	4'7"	4'7"	4'3"	4'8"	4'8"
Reach at Level Lift Arm and	mm	3011	3216	3216	3047	3252	3252
Bucket Level	ft/in	9'10"	10'6"	10'6"	9'11"	10'8"	10'8"
A† Digging Depth	mm	98	98	68	98	98	68
	in	3.8"	3.8"	2.6"	3.8"	3.8"	2.6"
2† Overall Length	mm	9269	9493	9493	9305	9529	9529
	ft/in	30'5"	31'2"	31'2"	30'7"	31'4"	31'4"
B† Overall Height with Bucket at	mm	6201	6201	6201	6204	6204	6204
Maximum Lift	ft/in	20'5"	20'5"	20'5"	20'5"	20'5"	20'5"
Loader Clearance Circle Radius	mm	7625	7719	7719	7636	7730	7730
with Bucket at Carry Position	ft/in	25'1"	25'4"	25'4"	25'1"	25'5"	25'5"
Static Tipping Load, Straight	kg	17 748	17 567	17 914	17 932	17 749	18 101
(With tire deflection)	lb	39,118	38,718	39,483	39,524	39,119	39,894
Static Tipping Load, Straight	kg	18 876	18 693	19 053	19 082	18 897	19 262
(No tire deflection)	lb	41,603	41,200	41,993	42,058	41,649	42,455
Static Tipping Load,	kg	15 431	15 249	15 579	15 595	15 411	15 746
Articulated (With tire deflection)	lb	34,009	33,610	34,337	34,372	33,967	34,705
Static Tipping Load, Articulated	kg	16 578	16 395	16 737	16 764	16 579	16 926
(No tire deflection)	lb	36,538	36,135	36,890	36,949	36,540	37,306
Breakout Force(§)	kN	195	194	206	191	190	202
	lbf	43,922	43,615	46,495	43,094	42,787	45,557
Operating Weight*	kg	25 419	25 557	25 394	25 401	25 539	25 376
o bermung treatment	lb	56,022	56,326	55,967	55,983	56,287	55,928

<sup>\*</sup>Static tipping loads and operating weights shown are based on a machine configuration with Bridgestone 26.5R25 VJT L3 radial tires, full fluids, operator, standard counterweight, ride control, cold start, roading fenders, Product Link, manual diff lock/open axles (front and rear), power train guard, secondary steering and sound suppression.

(No tire deflection) Compliance to ISO 14397-1:2007 Sections 1 thru 5.

Other buckets are available and offerings vary by region. Consult your local Cat dealer for further details.

<sup>†</sup> Illustration shown with Dimension charts.

<sup>\*\*\*</sup>Rock bucket specifications are given on Bridgestone 26.5R25 VSDL L5 radial tires.

<sup>(§)</sup> Measured 100 mm (4") behind tip of cutting edge with bucket hinge pin as pivot point in accordance with ISO 14397-2:2007.

<sup>(</sup>With tire deflection) Full compliance to ISO 14397-1:2007 Sections 1 thru 6, which requires 2% verification between calculations and testing.

Linkage		Standard Linkage								
Bucket Type		Flat Floor — Hook-On — Fusion								
Edge Type		Bolt-On Cutting Edges	Teeth and Segments	Tips	Bolt-On Cutting Edges	Teeth and Segments	Tips			
Capacity – Rated	m <sup>3</sup>	4.80	4.80	4.60	5.20	5.20	5.00			
	yd³	6.25	6.25	6.00	6.75	6.75	6.50			
Capacity - Rated at 110% Fill Factor	$m^3$	5.30	5.30	5.10	5.70	5.70	5.50			
	$yd^3$	7.00	7.00	6.75	7.50	7.50	7.25			
Width	mm	3220	3271	3271	3220	3271	3271			
	ft/in	10'6"	10'8"	10'8"	10'6"	10'8"	10'8"			
16† Dump Clearance at Maximum Lift	mm	3053	2890	2890	3004	2841	2841			
and 45° Discharge	ft/in	10'0"	9'5"	9'5"	9'10"	9'3"	9'3"			
17† Reach at Maximum Lift and	mm	1319	1446	1446	1369	1496	1496			
45° Discharge	ft/in	4'3"	4'8"	4'8"	4'5"	4'10"	4'10"			
Reach at Level Lift Arm and	mm	3077	3282	3282	3147	3352	3352			
Bucket Level	ft/in	10'1"	10'9"	10'9"	10'3"	10'11"	10'11"			
A† Digging Depth	mm	98	98	68	98	98	68			
	in	3.8"	3.8"	2.6"	3.8"	3.8"	2.6"			
12† Overall Length	mm	9335	9559	9559	9405	9629	9629			
	ft/in	30'8"	31'5"	31'5"	30'11"	31'8"	31'8"			
<b>B</b> † Overall Height with Bucket at	mm	6236	6236	6236	6307	6307	6307			
Maximum Lift	ft/in	20'6"	20'6"	20'6"	20'9"	20'9"	20'9"			
Loader Clearance Circle Radius	mm	7645	7739	7739	7666	7760	7760			
with Bucket at Carry Position	ft/in	25'1"	25'5"	25'5"	25'2"	25'6"	25'6"			
Static Tipping Load, Straight	kg	17 880	17 695	18 046	17 751	17 565	17 914			
(With tire deflection)	lb	39,408	39,001	39,775	39,123	38,713	39,484			
Static Tipping Load, Straight	kg	19 035	18 848	19 213	18 917	18 728	19 092			
(No tire deflection)	lb	41,953	41,542	42,346	41,693	41,278	42,079			
Static Tipping Load,	kg	15 544	15 359	15 693	15 417	15 231	15 564			
Articulated (With tire deflection)	lb	34,259	33,852	34,588	33,980	33,570	34,304			
Static Tipping Load, Articulated	kg	16 717	16 531	16 878	16 602	16 414	16 760			
(No tire deflection)	lb	36,846	36,435	37,200	36,591	36,176	36,939			
Breakout Force(§)	kN	187	186	198	179	177	188			
	lbf	42,201	41,894	44,567	40,229	39,922	42,388			
Operating Weight*	kg	25 436	25 574	25 410	25 525	25 663	25 499			
	lb	56,060	56,364	56,004	56,256	56,560	56,200			

<sup>\*</sup>Static tipping loads and operating weights shown are based on a machine configuration with Bridgestone 26.5R25 VJT L3 radial tires, full fluids, operator, standard counterweight, ride control, cold start, roading fenders, Product Link, manual diff lock/open axles (front and rear), power train guard, secondary steering and sound suppression.

<sup>†</sup> Illustration shown with Dimension charts.

<sup>\*\*\*</sup>Rock bucket specifications are given on Bridgestone 26.5R25 VSDL L5 radial tires.

<sup>(§)</sup> Measured 100 mm (4") behind tip of cutting edge with bucket hinge pin as pivot point in accordance with ISO 14397-2:2007.

<sup>(</sup>With tire deflection) Full compliance to ISO 14397-1:2007 Sections 1 thru 6, which requires 2% verification between calculations and testing.

<sup>(</sup>No tire deflection) Compliance to ISO 14397-1:2007 Sections 1 thru 5.

Other buckets are available and offerings vary by region. Consult your local Cat dealer for further details.

Linkage			Standard Linkage	
Bucket Type		Fla	t Floor – Hook-On – Volvo La	arge
Edge Type		Bolt-On Cutting Edges	Bolt-On Cutting Edges	Bolt-On Cutting Edges
Capacity – Rated	m <sup>3</sup>	4.20	4.60	4.80
	$yd^3$	5.50	6.00	6.25
Capacity – Rated at 110% Fill Factor	m <sup>3</sup>	4.60	5.10	5.30
	$yd^3$	6.00	6.75	7.00
Width	mm	3220	3220	3230
	ft/in	10'6"	10'6"	10'7"
16† Dump Clearance at Maximum Lift	mm	3022	2965	2894
and 45° Discharge	ft/in	9'10"	9'8"	9'5"
17† Reach at Maximum Lift and	mm	1359	1416	1482
45° Discharge	ft/in	4'5"	4'7"	4'10"
Reach at Level Lift Arm and	mm	3127	3207	3305
Bucket Level	ft/in	10'3"	10'6"	10'10"
A† Digging Depth	mm	92	92	95
	in	3.6"	3.6"	3.7"
12† Overall Length	mm	9381	9461	9561
	ft/in	30'10"	31'1"	31'5"
<b>B</b> † Overall Height with Bucket at	mm	6276	6357	6443
Maximum Lift	ft/in	20'8"	20'11"	21'2"
Loader Clearance Circle Radius	mm	7643	7667	7688
with Bucket at Carry Position	ft/in	25'1"	25'2"	25'3"
Static Tipping Load, Straight	kg	16 835	16 669	16 427
(With tire deflection)	lb	37,105	36,739	36,206
Static Tipping Load, Straight	kg	17 907	17 749	17 528
(No tire deflection)	lb	39,468	39,119	38,633
Static Tipping Load,	kg	14 605	14 446	14 208
Articulated (With tire deflection)	lb	32,191	31,840	31,315
Static Tipping Load, Articulated	kg	15 700	15 548	15 332
(No tire deflection)	lb	34,603	34,269	33,792
Breakout Force(§)	kN	178	169	158
w/	lbf	40,167	38,075	35,650
Operating Weight*	kg	25 579	25 672	25 845
	lb	56,375	56,580	56,961

<sup>\*</sup>Static tipping loads and operating weights shown are based on a machine configuration with Bridgestone 26.5R25 VJT L3 radial tires, full fluids, operator, standard counterweight, ride control, cold start, roading fenders, Product Link, manual diff lock/open axles (front and rear), power train guard, secondary steering and sound suppression.

<sup>†</sup> Illustration shown with Dimension charts.

<sup>\*\*\*</sup>Rock bucket specifications are given on Bridgestone 26.5R25 VSDL L5 radial tires.

<sup>(§)</sup> Measured 100 mm (4") behind tip of cutting edge with bucket hinge pin as pivot point in accordance with ISO 14397-2:2007.

<sup>(</sup>With tire deflection) Full compliance to ISO 14397-1:2007 Sections 1 thru 6, which requires 2% verification between calculations and testing.

<sup>(</sup>No tire deflection) Compliance to ISO 14397-1:2007 Sections 1 thru 5.

Other buckets are available and offerings vary by region. Consult your local Cat dealer for further details.

#### **Operating Specifications – Buckets (continued)**

Linkage	Standard Linkage								
Bucket Type		Iron Ore, Spade – Pin-On		Rock	c, Spade – Pi	n-On			
Edge Type		Bolt-On Cutting Edges	Bolt-On Cutting Edges	Bolt-On Cutting Edges	Teeth and Segments	Teeth and Segments	Tips		
Capacity – Rated	m <sup>3</sup>	2.80	2.80	3.20	3.40	4.00	3.80		
	yd³	3.75	3.75	4.25	4.50	5.25	5.00		
Capacity - Rated at 110% Fill Factor	$m^3$	3.10	3.10	3.50	3.70	4.40	4.20		
	$yd^3$	4.00	4.00	4.50	4.75	5.75	5.50		
Width	mm	3285	3288	3288	3286	3255	3255		
	ft/in	10'9"	10'9"	10'9"	10'9"	10'8"	10'8"		
16† Dump Clearance at Maximum Lift	mm	3273	3498	3383	3209	2977	2977		
and 45° Discharge	ft/in	10'8"	11'5"	11'1"	10'6"	9'9"	9'9"		
17† Reach at Maximum Lift and	mm	1372	1295	1306	1490	1613	1613		
45° Discharge	ft/in	4'6"	4'3"	4'3"	4'10"	5'3"	5'3"		
Reach at Level Lift Arm and	mm	2931	2732	2826	3078	3341	3341		
Bucket Level	ft/in	9'7"	8'11"	9'3"	10'1"	10'11"	10'11"		
A† Digging Depth	mm	103	61	61	66	66	26		
	in	4.0"	2.4"	2.4"	2.6"	2.6"	1.0"		
12† Overall Length	mm	9193	8988	9082	9356	9606	9606		
	ft/in	30'2"	29'6"	29'10"	30'9"	31'7"	31'7"		
<b>B</b> † Overall Height with Bucket at	mm	6049	6074	6172	6046	6047	6047		
Maximum Lift	ft/in	19'11"	20'0"	20'3"	19'11"	19'11"	19'11"		
Loader Clearance Circle Radius	mm	7619	7571	7603	7675	7729	7729		
with Bucket at Carry Position	ft/in	25'0"	24'11"	25'0"	25'3"	25'5"	25'5"		
Static Tipping Load, Straight	kg	18 472	19 379	19 062	19 310	18 756	19 133		
(With tire deflection)	lb	40,712	42,712	42,014	42,560	41,339	42,169		
Static Tipping Load, Straight	kg	19 589	20 578	20 271	20 513	19 941	20 325		
(No tire deflection)	lb	43,174	45,355	44,677	45,211	43,951	44,797		
Static Tipping Load,	kg	16 082	16 887	16 583	16 842	16 330	16 698		
Articulated (With tire deflection)	lb	35,444	37,219	36,550	37,120	35,991	36,802		
Static Tipping Load, Articulated	kg	17 218	18 106	17 811	18 064	17 536	17 910		
(No tire deflection)	lb	37,948	39,905	39,257	39,814	38,649	39,475		
Breakout Force(§)	kN	207	236	218	221	182	189		
W	lbf	46,602	53,168	49,136	49,777	40,944	42,549		
Operating Weight*	kg	25 257	26 417	26 584	26 200	26 347	26 116		
1 0 0 0	lb	55,666	58,222	58,590	57,744	58,068	57,559		

<sup>\*</sup> Static tipping loads and operating weights shown are based on a machine configuration with Bridgestone 26.5R25 VJT L3 radial tires, full fluids, operator, standard counterweight, ride control, cold start, roading fenders, Product Link, manual diff lock/open axles (front and rear), power train guard, secondary steering and sound suppression.

(With tire deflection) Full compliance to ISO 14397-1:2007 Sections 1 thru 6, which requires 2% verification between calculations and testing.

(No tire deflection) Compliance to ISO 14397-1:2007 Sections 1 thru 5.

Other buckets are available and offerings vary by region. Consult your local Cat dealer for further details.

<sup>†</sup> Illustration shown with Dimension charts.

<sup>\*\*\*</sup>Rock bucket specifications are given on Bridgestone 26.5R25 VSDL L5 radial tires.

<sup>(§)</sup> Measured 100 mm (4") behind tip of cutting edge with bucket hinge pin as pivot point in accordance with ISO 14397-2:2007.

#### **Operating Specifications – Buckets (continued)**

Linkage				Standard Linkage		
Bucket Type				Rock, Spade – Pin-Or	1	
Edge Type		Teeth and Segments	Tips	Bolt-On Cutting Edges	Teeth and Segments	Tips
Capacity – Rated	m³	4.00	3.80	3.20	3.20	3.20
	$yd^3$	5.25	5.00	4.25	4.25	4.25
Capacity - Rated at 110% Fill Factor	$m^3$	4.40	4.20	3.50	3.50	3.50
	yd³	5.75	5.50	4.50	4.50	4.50
Width	mm	3252	3252	3252	3252	3286
	ft/in	10'8"	10'8"	10'8"	10'8"	10'9"
16† Dump Clearance at Maximum Lift	mm	3120	3120	3345	3241	3209
and 45° Discharge	ft/in	10'2"	10'2"	10'11"	10'7"	10'6"
17† Reach at Maximum Lift and	mm	1541	1541	1389	1490	1490
45° Discharge	ft/in	5'0"	5'0"	4'6"	4'10"	4'10"
Reach at Level Lift Arm and	mm	3184	3184	2911	3053	3078
Bucket Level	ft/in	10'5"	10'5"	9'6"	10'0"	10'1"
A† Digging Depth	mm	66	66	61	61	26
	in	2.6"	2.6"	2.4"	2.4"	1.0"
12† Overall Length	mm	9447	9447	9170	9332	9356
	ft/in	31'0"	31'0"	30'2"	30'8"	30'9"
<b>B</b> † Overall Height with Bucket at	mm	6137	6137	6115	6115	6046
Maximum Lift	ft/in	20'2"	20'2"	20'1"	20'1"	19'11"
Loader Clearance Circle Radius	mm	7681	7682	7605	7653	7675
with Bucket at Carry Position	ft/in	25'3"	25'3"	25'0"	25'2"	25'3"
Static Tipping Load, Straight	kg	19 403	19 753	19 449	19 301	19 576
(With tire deflection)	lb	42,764	43,536	42,866	42,540	43,146
Static Tipping Load, Straight	kg	20 645	21 003	20 654	20 504	20 770
(No tire deflection)	lb	45,502	46,290	45,521	45,192	45,777
Static Tipping Load,	kg	16 918	17 261	16 971	16 823	17 112
Articulated (With tire deflection)	lb	37,287	38,045	37,405	37,079	37,716
Static Tipping Load, Articulated	kg	18 179	18 529	18 196	18 046	18 326
(No tire deflection)	lb	40,066	40,839	40,104	39,774	40,391
Breakout Force(§)	kN	204	212	234	233	231
	lbf	45,915	47,794	52,613	52,380	51,908
Operating Weight*	kg	26 209	25 984	26 168	26 279	25 970
	lb	57,764	57,268	57,673	57,918	57,237

<sup>\*</sup> Static tipping loads and operating weights shown are based on a machine configuration with Bridgestone 26.5R25 VJT L3 radial tires, full fluids, operator, standard counterweight, ride control, cold start, roading fenders, Product Link, manual diff lock/open axles (front and rear), power train guard, secondary steering and sound suppression.

Other buckets are available and offerings vary by region. Consult your local Cat dealer for further details.

<sup>†</sup> Illustration shown with Dimension charts.

<sup>\*\*\*</sup>Rock bucket specifications are given on Bridgestone 26.5R25 VSDL L5 radial tires.

<sup>(§)</sup> Measured 100 mm (4") behind tip of cutting edge with bucket hinge pin as pivot point in accordance with ISO 14397-2:2007.

<sup>(</sup>With tire deflection) Full compliance to ISO 14397-1:2007 Sections 1 thru 6, which requires 2% verification between calculations and testing.

<sup>(</sup>No tire deflection) Compliance to ISO 14397-1:2007 Sections 1 thru 5.

Linkage				Standard Linkage		
Bucket Type			Rock, S	pade – Hook-On –	Fusion	
Edge Type		Teeth and Segments	Teeth and Segments	Tips	Teeth and Segments	Tips
Capacity – Rated	m <sup>3</sup>	3.40	3.65	3.45	4.20	4.00
	$yd^3$	4.50	4.75	4.50	5.50	5.25
Capacity - Rated at 110% Fill Factor	$m^3$	3.70	4.00	3.80	4.60	4.40
	$yd^3$	4.75	5.25	5.00	6.00	5.75
Width	mm	3286	3258	3258	3258	3258
	ft/in	10'9"	10'8"	10'8"	10'8"	10'8"
16† Dump Clearance at Maximum Lift	mm	3190	3201	3201	3088	3088
and 45° Discharge	ft/in	10'5"	10'6"	10'6"	10'1"	10'1"
17† Reach at Maximum Lift and	mm	1530	1570	1570	1607	1607
45° Discharge	ft/in	5'0"	5'1"	5'1"	5'3"	5'3"
Reach at Level Lift Arm and	mm	3121	3144	3144	3254	3254
Bucket Level	ft/in	10'2"	10'3"	10'3"	10'8"	10'8"
A† Digging Depth	mm	58	58	18	58	18
	in	2.2"	2.2"	0.7"	2.2"	0.7"
12† Overall Length	mm	9394	9403	9403	9512	9512
	ft/in	30'10"	30'11"	30'11"	31'3"	31'3"
B† Overall Height with Bucket at	mm	5853	6018	6018	6127	6127
Maximum Lift	ft/in	19'3"	19'9"	19'9"	20'2"	20'2"
Loader Clearance Circle Radius	mm	7703	7691	7691	7724	7724
with Bucket at Carry Position	ft/in	25'4"	25'3"	25'3"	25'5"	25'5"
Static Tipping Load, Straight	kg	18 942	19 039	19 481	18 891	19 298
(With tire deflection)	lb	41,749	41,964	42,936	41,637	42,533
Static Tipping Load, Straight	kg	20 151	20 261	20 723	20 139	20 563
(No tire deflection)	lb	44,413	44,655	45,674	44,387	45,322
Static Tipping Load,	kg	16 480	16 578	17 000	16 427	16 820
Articulated (With tire deflection)	lb	36,323	36,539	37,469	36,206	37,072
Static Tipping Load, Articulated	kg	17 709	17 819	18 261	17 694	18 104
(No tire deflection)	1b	39,030	39,274	40,248	38,998	39,901
Breakout Force(§)	kN	214	210	219	194	201
	lbf	48,234	47,306	49,273	43,591	45,338
Operating Weight*	kg	26 569	26 470	26 245	26 594	26 369
	lb	58,557	58,338	57,843	58,613	58,117

<sup>\*</sup>Static tipping loads and operating weights shown are based on a machine configuration with Bridgestone 26.5R25 VJT L3 radial tires, full fluids, operator, standard counterweight, ride control, cold start, roading fenders, Product Link, manual diff lock/open axles (front and rear), power train guard, secondary steering and sound suppression.

<sup>†</sup> Illustration shown with Dimension charts.

<sup>\*\*\*</sup>Rock bucket specifications are given on Bridgestone 26.5R25 VSDL L5 radial tires.

<sup>(§)</sup> Measured 100 mm (4") behind tip of cutting edge with bucket hinge pin as pivot point in accordance with ISO 14397-2:2007.

<sup>(</sup>With tire deflection) Full compliance to ISO 14397-1:2007 Sections 1 thru 6, which requires 2% verification between calculations and testing.

<sup>(</sup>No tire deflection) Compliance to ISO 14397-1:2007 Sections 1 thru 5.

Other buckets are available and offerings vary by region. Consult your local Cat dealer for further details.

Linkage			Standard Linkage	
Bucket Type			High Dump – Pin-On	
Edge Type		Bolt-On Cutting Edges	Bolt-On Cutting Edges	Bolt-On Cutting Edges
Capacity – Rated	$m^3$	7.60	9.20	11.10
	yd³	10.00	12.00	14.50
Capacity - Rated at 110% Fill Factor	$m^3$	8.40	10.10	12.20
	$yd^3$	11.00	13.25	16.00
Width	mm	3350	3656	3656
	ft/in	10'11"	11'11"	11'11"
16† Dump Clearance at Maximum Lift	mm	2645	2588	2433
and 45° Discharge	ft/in	8'8"	8'5"	7'11"
17† Reach at Maximum Lift and	mm	1728	1784	1940
45° Discharge	ft/in	5'8"	5'10"	6'4"
Reach at Level Lift Arm and	mm	3655	3735	3955
Bucket Level	ft/in	11'11"	12'3"	12'11"
A† Digging Depth	mm	68	68	68
	in	2.6"	2.6"	2.6"
† Overall Length	mm	9913	9993	10 213
	ft/in	32'7"	32'10"	33'7"
<b>B</b> † Overall Height with Bucket at	mm	6613	6695	6919
Maximum Lift	ft/in	21'9"	22'0"	22'9"
Loader Clearance Circle Radius	mm	7880	8041	8111
with Bucket at Carry Position	ft/in	25'11"	26'5"	26'8"
Static Tipping Load, Straight	kg	16 237	15 952	15 566
(With tire deflection)	lb	35,787	35,158	34,308
Static Tipping Load, Straight	kg	17 415	17 136	16 769
(No tire deflection)	lb	38,383	37,769	36,959
Static Tipping Load,	kg	13 999	13 719	13 349
Articulated (With tire deflection)	lb	30,854	30,237	29,423
Static Tipping Load, Articulated	kg	15 198	14 925	14 574
(No tire deflection)	1b	33,496	32,895	32,121
Breakout Force(§)	kN	135	129	114
	lbf	30,510	29,009	25,826
Operating Weight*	kg	26 012	26 228	26 435
	lb	57,330	57,806	58,262

<sup>\*</sup> Static tipping loads and operating weights shown are based on a machine configuration with Bridgestone 26.5R25 VJT L3 radial tires, full fluids, operator, standard counterweight, ride control, cold start, roading fenders, Product Link, manual diff lock/open axles (front and rear), power train guard, secondary steering and sound suppression.

<sup>†</sup> Illustration shown with Dimension charts.

<sup>\*\*\*</sup> Rock bucket specifications are given on Bridgestone 26.5R25 VSDL L5 radial tires.

<sup>(§)</sup> Measured 100 mm (4") behind tip of cutting edge with bucket hinge pin as pivot point in accordance with ISO 14397-2:2007.

<sup>(</sup>With tire deflection) Full compliance to ISO 14397-1:2007 Sections 1 thru 6, which requires 2% verification between calculations and testing.

<sup>(</sup>No tire deflection) Compliance to ISO 14397-1:2007 Sections 1 thru 5.

Other buckets are available and offerings vary by region. Consult your local Cat dealer for further details.

Linkage		Standard Linkage							
Bucket Type		High Dump — Hook-On — Fusion							
Edge Type		Bolt-On Cutting Edges	Bolt-On Cutting Edges	Bolt-On Cutting Edges	Bolt-On Cutting Edges				
Capacity – Rated	m <sup>3</sup>	5.40	7.60	9.20	11.10				
	$yd^3$	7.00	10.00	12.00	14.50				
Capacity - Rated at 110% Fill Factor	$m^3$	5.90	8.40	10.10	12.20				
	$yd^3$	7.75	11.00	13.25	16.00				
Width	mm	3059	3350	3656	3656				
	ft/in	10'0"	10'11"	11'11"	11'11"				
6† Dump Clearance at Maximum Lift	mm	2819	2631	2574	2418				
and 45° Discharge	ft/in	9'3"	8'7"	8'5"	7'11"				
7† Reach at Maximum Lift and	mm	1521	1742	1799	1954				
45° Discharge	ft/in	4'11"	5'8"	5'10"	6'4"				
Reach at Level Lift Arm and	mm	3385	3675	3755	3975				
Bucket Level	ft/in	11'1"	12'0"	12'3"	13'0"				
A† Digging Depth	mm	121	68	68	68				
	in	4.7"	2.6"	2.6"	2.6"				
2† Overall Length	mm	9661	9933	10 013	10 233				
	ft/in	31'9"	32'8"	32'11"	33'7"				
B† Overall Height with Bucket at	mm	6412	6625	6707	6931				
Maximum Lift	ft/in	21'1"	21'9"	22'1"	22'9"				
Loader Clearance Circle Radius	mm	7675	7888	8049	8121				
with Bucket at Carry Position	ft/in	25'3"	25'11"	26'5"	26'8"				
Static Tipping Load, Straight	kg	16 646	15 787	15 501	15 122				
(With tire deflection)	lb	36,689	34,795	34,166	33,329				
Static Tipping Load, Straight	kg	17 785	16 957	16 678	16 316				
(No tire deflection)	lb	39,199	37,375	36,759	35,961				
Static Tipping Load,	kg	14 383	13 558	13 278	12 914				
Articulated (With tire deflection)	lb	31,700	29,882	29,265	28,464				
Static Tipping Load, Articulated	kg	15 542	14 749	14 476	14 130				
(No tire deflection)	lb	34,255	32,508	31,905	31,142				
Breakout Force(§)	kN	152	134	127	113				
	lbf	34,302	30,153	28,675	25,545				
Operating Weight*	kg	25 910	26 491	26 707	26 914				
	lb	57,105	58,386	58,862	59,318				

<sup>\*</sup>Static tipping loads and operating weights shown are based on a machine configuration with Bridgestone 26.5R25 VJT L3 radial tires, full fluids, operator, standard counterweight, ride control, cold start, roading fenders, Product Link, manual diff lock/open axles (front and rear), power train guard, secondary steering and sound suppression.

<sup>†</sup> Illustration shown with Dimension charts.

<sup>\*\*\*</sup>Rock bucket specifications are given on Bridgestone 26.5R25 VSDL L5 radial tires.

<sup>(§)</sup> Measured 100 mm (4") behind tip of cutting edge with bucket hinge pin as pivot point in accordance with ISO 14397-2:2007.

<sup>(</sup>With tire deflection) Full compliance to ISO 14397-1:2007 Sections 1 thru 6, which requires 2% verification between calculations and testing.

<sup>(</sup>No tire deflection) Compliance to ISO 14397-1:2007 Sections 1 thru 5.

Other buckets are available and offerings vary by region. Consult your local Cat dealer for further details.

#### **Operating Specifications – Buckets (continued)**

Linkage				Standard Linkage		
Bucket Type			High	Dump – Hook-On -	- SW	
Edge Type		Bolt-On Cutting Edges				
Capacity – Rated	m <sup>3</sup>	7.60	7.60	9.20	11.10	11.10
	$yd^3$	10.00	10.00	12.00	14.50	14.50
Capacity - Rated at 110% Fill Factor	$m^3$	8.40	8.40	10.10	12.20	12.20
	$yd^3$	11.00	11.00	13.25	16.00	16.00
Width	mm	3350	3350	3656	3656	3656
	ft/in	10'11"	10'11"	11'11"	11'11"	11'11"
16† Dump Clearance at Maximum Lift	mm	2599	2599	2542	2387	2387
and 45° Discharge	ft/in	8'6"	8'6"	8'4"	7'9"	7'9"
17† Reach at Maximum Lift and	mm	1774	1774	1830	1986	1986
45° Discharge	ft/in	5'9"	5'9"	6'0"	6'6"	6'6"
Reach at Level Lift Arm and	mm	3720	3720	3800	4020	4020
Bucket Level	ft/in	12'2"	12'2"	12'5"	13'2"	13'2"
A† Digging Depth	mm	68	68	68	68	68
	in	2.6"	2.6"	2.6"	2.6"	2.6"
12† Overall Length	mm	9978	9978	10 058	10 278	10 278
	ft/in	32'9"	32'9"	33'0"	33'9"	33'9"
<b>B</b> † Overall Height with Bucket at	mm	6659	6659	6741	6964	6964
Maximum Lift	ft/in	21'11"	21'11"	22'2"	22'11"	22'11"
Loader Clearance Circle Radius	mm	7869	7869	8029	8096	8096
with Bucket at Carry Position	ft/in	25'10"	25'10"	26'5"	26'7"	26'7"
Static Tipping Load, Straight	kg	15 623	15 648	15 340	14 962	14 987
(With tire deflection)	lb	34,433	34,488	33,811	32,978	33,032
Static Tipping Load, Straight	kg	16 783	16 808	16 507	16 146	16 171
(No tire deflection)	lb	36,990	37,045	36,382	35,586	35,641
Static Tipping Load,	kg	13 413	13 438	13 136	12 774	12 799
Articulated (With tire deflection)	lb	29,563	29,618	28,953	28,155	28,209
Static Tipping Load, Articulated	kg	14 595	14 620	14 324	13 979	14 004
(No tire deflection)	lb	32,168	32,223	31,571	30,811	30,866
Breakout Force(§)	kN	130	130	124	110	110
	lbf	29,363	29,362	27,935	24,921	24,920
Operating Weight*	kg	26 478	26 446	26 694	26 901	26 869
	lb	58,357	58,287	58,833	59,290	59,219

<sup>\*</sup>Static tipping loads and operating weights shown are based on a machine configuration with Bridgestone 26.5R25 VJT L3 radial tires, full fluids, operator, standard counterweight, ride control, cold start, roading fenders, Product Link, manual diff lock/open axles (front and rear), power train guard, secondary steering and sound suppression.

(With tire deflection) Full compliance to ISO 14397-1:2007 Sections 1 thru 6, which requires 2% verification between calculations and testing.

(No tire deflection) Compliance to ISO 14397-1:2007 Sections 1 thru 5.

Other buckets are available and offerings vary by region. Consult your local Cat dealer for further details.

<sup>†</sup> Illustration shown with Dimension charts.

<sup>\*\*\*</sup>Rock bucket specifications are given on Bridgestone 26.5R25 VSDL L5 radial tires.

<sup>(§)</sup> Measured 100 mm (4") behind tip of cutting edge with bucket hinge pin as pivot point in accordance with ISO 14397-2:2007.

Linkage	nkage Standard Linkage						
Bucket Type			Hi	gh Dump – Hool	k-On – Volvo Lai	rge	
Edge Type		Bolt-On Cutting Edges					
Capacity – Rated	$m^3$	7.60	7.60	9.20	9.20	11.10	11.10
	$yd^3$	10.00	10.00	12.00	12.00	14.50	14.50
Capacity - Rated at 110% Fill Factor	$m^3$	8.40	8.40	10.10	10.10	12.20	12.20
	$yd^3$	11.00	11.00	13.25	13.25	16.00	16.00
Width	mm	3350	3350	3656	3656	3656	3656
	ft/in	10'11"	10'11"	11'11"	11'11"	11'11"	11'11"
16† Dump Clearance at Maximum Lift	mm	2557	2557	2501	2501	2345	2345
and 45° Discharge	ft/in	8'4"	8'4"	8'2"	8'2"	7'8"	7'8"
17† Reach at Maximum Lift and	mm	1834	1834	1890	1890	2046	2046
45° Discharge	ft/in	6'0"	6'0"	6'2"	6'2"	6'8"	6'8"
Reach at Level Lift Arm and	mm	3792	3792	3872	3872	4092	4092
Bucket Level	ft/in	12'5"	12'5"	12'8"	12'8"	13'5"	13'5"
A† Digging Depth	mm	55	55	55	55	55	55
	in	2.1"	2.1"	2.1"	2.1"	2.1"	2.1"
12† Overall Length	mm	10 040	10 040	10 120	10 120	10 340	10 340
	ft/in	33'0"	33'0"	33'3"	33'3"	34'0"	34'0"
<b>B</b> † Overall Height with Bucket at	mm	6714	6714	6796	6796	7020	7020
Maximum Lift	ft/in	22'1"	22'1"	22'4"	22'4"	23'1"	23'1"
Loader Clearance Circle Radius	mm	7907	7907	8069	8069	8142	8142
with Bucket at Carry Position	ft/in	26'0"	26'0"	26'6"	26'6"	26'9"	26'9"
Static Tipping Load, Straight	kg	15 034	15 036	14 748	14 750	14 361	14 363
(With tire deflection)	lb	33,136	33,141	32,505	32,509	31,652	31,656
Static Tipping Load, Straight	kg	16 153	16 155	15 871	15 873	15 497	15 499
(No tire deflection)	lb	35,602	35,607	34,980	34,984	34,155	34,160
Static Tipping Load,	kg	12 877	12 879	12 597	12 599	12 228	12 230
Articulated (With tire deflection)	lb	28,382	28,387	27,764	27,769	26,950	26,954
Static Tipping Load, Articulated	kg	14 019	14 021	13 743	13 745	13 387	13 389
(No tire deflection)	lb	30,899	30,904	30,291	30,296	29,506	29,510
Breakout Force(§)	kN	124	124	118	118	105	105
	lbf	27,984	27,984	26,634	26,635	23,808	23,808
Operating Weight*	kg	26 656	26 654	26 871	26 869	27 079	27 077
	lb	58,750	58,744	59,223	59,218	59,682	59,676

<sup>\*</sup> Static tipping loads and operating weights shown are based on a machine configuration with Bridgestone 26.5R25 VJT L3 radial tires, full fluids, operator, standard counterweight, ride control, cold start, roading fenders, Product Link, manual diff lock/open axles (front and rear), power train guard, secondary steering and sound suppression.

<sup>†</sup> Illustration shown with Dimension charts.

<sup>\*\*\*</sup>Rock bucket specifications are given on Bridgestone 26.5R25 VSDL L5 radial tires.

<sup>(§)</sup> Measured 100 mm (4") behind tip of cutting edge with bucket hinge pin as pivot point in accordance with ISO 14397-2:2007.

<sup>(</sup>With tire deflection) Full compliance to ISO 14397-1:2007 Sections 1 thru 6, which requires 2% verification between calculations and testing.

<sup>(</sup>No tire deflection) Compliance to ISO 14397-1:2007 Sections 1 thru 5.

Other buckets are available and offerings vary by region. Consult your local Cat dealer for further details.

### **Operating Specifications – Buckets (continued)**

Linkage	Standard Linkage							
Bucket Type	Multi-Pur	Multi-Purpose – Hook-On – Fusion			Multi-Purpose – Pin-On			
Edge Type		Bolt-On Cutting Edges	Teeth and Segments	Tips	Bolt-On Cutting Edges	Teeth and Segments	Tips	
Capacity – Rated	$m^3$	3.10	3.10	2.90	3.10	3.10	2.90	
	yd³	4.00	4.00	3.75	4.00	4.00	3.75	
Capacity – Rated at 110% Fill Factor	$m^3$	3.40	3.40	3.10	3.40	3.40	3.20	
	$yd^3$	4.50	4.50	4.00	4.50	4.50	4.25	
Width	mm	3226	3301	3301	3226	3226	3226	
	ft/in	10'7"	10'9"	10'9"	10'7"	10'7"	10'7"	
16† Dump Clearance at Maximum Lift	mm	3538	3412	3412	3430	3301	3300	
and 45° Discharge	ft/in	11'7"	11'2"	11'2"	11'3"	10'9"	10'9"	
17† Reach at Maximum Lift and	mm	1370	1538	1538	1287	1461	1460	
45° Discharge	ft/in	4'5"	5'0"	5'0"	4'2"	4'9"	4'9"	
Reach at Level Lift Arm and	mm	2738	2946	2946	2717	2932	2932	
Bucket Level	ft/in	8'11"	9'7"	9'7"	8'10"	9'7"	9'7"	
A† Digging Depth	mm	92	87	57	232	232	197	
	in	3.6"	3.4"	2.2"	9.1"	9.1"	7.7"	
12† Overall Length	mm	8992	9220	9220	9071	9304	9304	
	ft/in	29'6"	30'3"	30'3"	29'10"	30'7"	30'7"	
<b>B</b> † Overall Height with Bucket at	mm	5864	5864	5864	5745	5745	5745	
Maximum Lift	ft/in	19'3"	19'3"	19'3"	18'11"	18'11"	18'11"	
Loader Clearance Circle Radius	mm	7548	7652	7652	7586	7652	7652	
with Bucket at Carry Position	ft/in	24'10"	25'2"	25'2"	24'11"	25'2"	25'2"	
Static Tipping Load, Straight	kg	17 487	17 318	17 631	17 218	17 012	17 650	
(With tire deflection)	lb	38,543	38,169	38,860	37,950	37,494	38,901	
Static Tipping Load, Straight	kg	18 585	18 413	18 740	18 219	18 011	18 662	
(No tire deflection)	lb	40,962	40,583	41,303	40,156	39,696	41,131	
Static Tipping Load,	kg	15 172	15 002	15 298	14 959	14 752	15 379	
Articulated (With tire deflection)	1b	33,440	33,066	33,718	32,971	32,515	33,897	
Static Tipping Load, Articulated	kg	16 290	16 117	16 426	15 982	15 774	16 413	
(No tire deflection)	lb	35,903	35,523	36,203	35,226	34,767	36,176	
Breakout Force(§)	kN	243	242	260	242	241	262	
	lbf	54,694	54,591	58,610	54,582	54,152	59,085	
Operating Weight*	kg	25 917	26 075	25 913	25 477	25 640	25 210	
	lb	57,121	57,469	57,112	56,150	56,509	55,563	

<sup>\*</sup> Static tipping loads and operating weights shown are based on a machine configuration with Bridgestone 26.5R25 VJT L3 radial tires, full fluids, operator, standard counterweight, ride control, cold start, roading fenders, Product Link, manual diff lock/open axles (front and rear), power train guard, secondary steering and sound suppression.

(With tire deflection) Full compliance to ISO 14397-1:2007 Sections 1 thru 6, which requires 2% verification between calculations and testing.

(No tire deflection) Compliance to ISO 14397-1:2007 Sections 1 thru 5.

<sup>†</sup> Illustration shown with Dimension charts.

<sup>\*\*\*</sup>Rock bucket specifications are given on Bridgestone 26.5R25 VSDL L5 radial tires.

<sup>(§)</sup> Measured 100 mm (4") behind tip of cutting edge with bucket hinge pin as pivot point in accordance with ISO 14397-2:2007.

Linkage	Standard Linkage								
Bucket Type		Coal – Hook-On – Fusion							
Edge Type		Bolt-On Cutting Edges	Teeth and Segments	Tips	Bolt-On Cutting Edges	Teeth and Segments	Tips		
Capacity – Rated	$m^3$	6.70	6.70	6.50	7.70	7.70	7.30		
	$yd^3$	8.75	8.75	8.50	10.00	10.00	9.50		
Capacity – Rated at 110% Fill Factor	m <sup>3</sup>	7.40	7.40	7.20	8.50	8.50	8.00		
	$yd^3$	9.75	9.75	9.50	11.00	11.00	10.50		
Width	mm	3447	3520	3520	3447	3521	3521		
	ft/in	11'3"	11'6"	11'6"	11'3"	11'6"	11'6"		
16† Dump Clearance at Maximum Lift	mm	2926	2753	2753	2815	2645	2645		
and 45° Discharge	ft/in	9'7"	9'0"	9'0"	9'2"	8'8"	8'8"		
17† Reach at Maximum Lift and	mm	1429	1573	1573	1540	1681	1681		
45° Discharge	ft/in	4'8"	5'1"	5'1"	5'0"	5'6"	5'6"		
Reach at Level Lift Arm and	mm	3245	3469	3469	3402	3622	3622		
Bucket Level	ft/in	10'7"	11'4"	11'4"	11'1"	11'10"	11'10"		
A† Digging Depth	mm	110	100	73	110	100	73		
	in	4.3"	3.9"	2.8"	4.3"	3.9"	2.8"		
12† Overall Length	mm	9512	9752	9752	9669	9905	9905		
	ft/in	31'3"	32'0"	32'0"	31'9"	32'6"	32'6"		
<b>B</b> † Overall Height with Bucket at	mm	6362	6364	6364	6515	6516	6516		
Maximum Lift	ft/in	20'11"	20'11"	20'11"	21'5"	21'5"	21'5"		
Loader Clearance Circle Radius	mm	7802	7910	7910	7849	7958	7958		
with Bucket at Carry Position	ft/in	25'8"	26'0"	26'0"	25'10"	26'2"	26'2"		
Static Tipping Load, Straight	kg	17 537	17 403	17 744	17 159	17 022	17 226		
(With tire deflection)	lb	38,653	38,357	39,108	37,819	37,516	37,966		
Static Tipping Load, Straight	kg	18 749	18 614	18 958	18 382	18 243	18 434		
(No tire deflection)	lb	41,324	41,025	41,783	40,514	40,207	40,629		
Static Tipping Load,	kg	15 187	15 053	15 381	14 826	14 689	14 900		
Articulated (With tire deflection)	lb	33,473	33,177	33,900	32,678	32,374	32,839		
Static Tipping Load, Articulated	kg	16 417	16 282	16 613	16 068	15 928	16 126		
(No tire deflection)	lb	36,184	35,885	36,616	35,413	35,106	35,543		
Breakout Force(§)	kN	165	166	176	149	150	158		
	lbf	37,165	37,354	39,593	33,650	33,765	35,667		
Operating Weight*	kg	25 713	25 809	25 634	25 901	25 998	25 823		
	lb	56,670	56,883	56,497	57,084	57,299	56,913		

<sup>\*</sup> Static tipping loads and operating weights shown are based on a machine configuration with Bridgestone 26.5R25 VJT L3 radial tires, full fluids, operator, standard counterweight, ride control, cold start, roading fenders, Product Link, manual diff lock/open axles (front and rear), power train guard, secondary steering and sound suppression.

<sup>†</sup> Illustration shown with Dimension charts.

<sup>\*\*\*</sup>Rock bucket specifications are given on Bridgestone 26.5R25 VSDL L5 radial tires.

<sup>(§)</sup> Measured 100 mm (4") behind tip of cutting edge with bucket hinge pin as pivot point in accordance with ISO 14397-2:2007.

<sup>(</sup>With tire deflection) Full compliance to ISO 14397-1:2007 Sections 1 thru 6, which requires 2% verification between calculations and testing.

<sup>(</sup>No tire deflection) Compliance to ISO 14397-1:2007 Sections 1 thru 5.

Other buckets are available and offerings vary by region. Consult your local Cat dealer for further details.

### **Operating Specifications – Buckets (continued)**

Linkage		Standard Linkage						
Bucket Type		Coal – Hook-On – Fusion	Coal –	Pin-On				
Edge Type		Bolt-On Cutting Edges	Bolt-On Cutting Edges	Bolt-On Cutting Edges				
Capacity – Rated	m <sup>3</sup>	7.10	7.10	7.10				
	$yd^3$	9.25	9.25	9.25				
Capacity – Rated at 110% Fill Factor	m <sup>3</sup>	7.80	7.80	7.80				
	$yd^3$	10.25	10.25	10.25				
Width	mm	3447	3447	3447				
	ft/in	11'3"	11'3"	11'3"				
6† Dump Clearance at Maximum Lift	mm	2824	2847	2854				
and 45° Discharge	ft/in	9'3"	9'4"	9'4"				
7† Reach at Maximum Lift and	mm	1546	1506	1497				
45° Discharge	ft/in	5'0"	4'11"	4'10"				
Reach at Level Lift Arm and	mm	3400	3355	3344				
Bucket Level	ft/in	11'1"	11'0"	10'11"				
A† Digging Depth	mm	100	112	113				
	in	3.9"	4.4"	4.4"				
<b>2</b> † Overall Length	mm	9659	9623	9614				
	ft/in	31'9"	31'7"	31'7"				
B† Overall Height with Bucket at	mm	6586	6551	6299				
Maximum Lift	ft/in	21'8"	21'6"	20'8"				
Loader Clearance Circle Radius	mm	7845	7811	7809				
with Bucket at Carry Position	ft/in	25'9"	25'8"	25'8"				
Static Tipping Load, Straight	kg	16 760	17 377	17 804				
(With tire deflection)	lb	36,939	38,300	39,241				
Static Tipping Load, Straight	kg	17 954	18 574	18 995				
(No tire deflection)	lb	39,572	40,939	41,866				
Static Tipping Load,	kg	14 444	15 050	15 472				
Articulated (With tire deflection)	lb	31,836	33,170	34,101				
Static Tipping Load, Articulated	kg	15 658	16 266	16 682				
(No tire deflection)	lb	34,512	35,851	36,768				
Breakout Force(§)	kN	149	154	156				
W.	lbf	33,477	34,602	35,127				
Operating Weight*	kg	26 182	25 624	25 216				
	lb	57,705	56,475	55,576				

<sup>\*</sup> Static tipping loads and operating weights shown are based on a machine configuration with Bridgestone 26.5R25 VJT L3 radial tires, full fluids, operator, standard counterweight, ride control, cold start, roading fenders, Product Link, manual diff lock/open axles (front and rear), power train guard, secondary steering and sound suppression.

(With tire deflection) Full compliance to ISO 14397-1:2007 Sections 1 thru 6, which requires 2% verification between calculations and testing.

(No tire deflection) Compliance to ISO 14397-1:2007 Sections 1 thru 5.

<sup>†</sup> Illustration shown with Dimension charts.

<sup>\*\*\*</sup>Rock bucket specifications are given on Bridgestone 26.5R25 VSDL L5 radial tires.

<sup>(§)</sup> Measured 100 mm (4") behind tip of cutting edge with bucket hinge pin as pivot point in accordance with ISO 14397-2:2007.

### **Operating Specifications – Buckets (continued)**

Linkage		Standard Linkage				
Bucket Type		Side Dump – Hook-On – Fusion	Side Dump – Pin-On			
Edge Type		Bolt-On Cutting Edges	Bolt-On Cutting Edges			
Capacity – Rated	m <sup>3</sup>	3.60	3.60			
	$yd^3$	4.75	4.75			
Capacity – Rated at 110% Fill Factor	m <sup>3</sup>	4.00	4.00			
	$yd^3$	5.25	5.25			
Width	mm	3677	3677			
	ft/in	12'0"	12'0"			
6† Dump Clearance at Maximum Lift	mm	3070	3117			
and 45° Discharge	ft/in	10'0"	10'2"			
7† Reach at Maximum Lift and	mm	1322	1247			
45° Discharge	ft/in	4'4"	4'1"			
Reach at Level Lift Arm and	mm	3067	2981			
Bucket Level	ft/in	10'0"	9'9"			
A† Digging Depth	mm	84	104			
	in	3.3"	4.1"			
2† Overall Length	mm	9314	9243			
	ft/in	30'7"	30'4"			
B† Overall Height with Bucket at	mm	6074	6004			
Maximum Lift	ft/in	20'0"	19'9"			
Loader Clearance Circle Radius	mm	7910	7800			
with Bucket at Carry Position	ft/in	26'0"	25'8"			
Static Tipping Load, Straight	kg	15 517	17 294			
(With tire deflection)	lb	34,200	38,117			
Static Tipping Load, Straight	kg	16 426	18 381			
(No tire deflection)	1b	36,205	40,511			
Static Tipping Load,	kg	13 436	15 038			
Articulated (With tire deflection)	lb	29,614	33,144			
Static Tipping Load, Articulated	kg	14 369	16 146			
(No tire deflection)	1b	31,671	35,585			
Breakout Force(§)	kN	182	198			
	lbf	41,106	44,572			
Operating Weight*	kg	25 884	25 347			
	lb	57,048	55,864			

<sup>\*</sup> Static tipping loads and operating weights shown are based on a machine configuration with Bridgestone 26.5R25 VJT L3 radial tires, full fluids, operator, standard counterweight, ride control, cold start, roading fenders, Product Link, manual diff lock/open axles (front and rear), power train guard, secondary steering and sound suppression.

(With tire deflection) Full compliance to ISO 14397-1:2007 Sections 1 thru 6, which requires 2% verification between calculations and testing.

(No tire deflection) Compliance to ISO 14397-1:2007 Sections 1 thru 5.

<sup>†</sup> Illustration shown with Dimension charts.

<sup>\*\*\*</sup>Rock bucket specifications are given on Bridgestone 26.5R25 VSDL L5 radial tires.

<sup>(§)</sup> Measured 100 mm (4") behind tip of cutting edge with bucket hinge pin as pivot point in accordance with ISO 14397-2:2007.

### **Operating Specifications – Buckets (continued)**

Linkage		Standar	d Linkage
Bucket Type		Slag –	Pin-On
Edge Type		Teeth and Segments	Teeth and Segments
Capacity – Rated	$m^3$	3.40	3.80
	$yd^3$	4.50	5.00
Capacity – Rated at 110% Fill Factor	$m^3$	3.80	4.20
	$yd^3$	5.00	5.50
Width	mm	3250	3251
	ft/in	10'7"	10'7"
6† Dump Clearance at Maximum Lift	mm	3269	3081
and 45° Discharge	ft/in	10'8"	10'1"
7† Reach at Maximum Lift and	mm	1333	1420
45° Discharge	ft/in	4'4"	4'7"
Reach at Level Lift Arm and	mm	2899	3097
Bucket Level	ft/in	9'6"	10'1"
A† Digging Depth	mm	97	147
	in	3.8"	5.8"
2† Overall Length	mm	9193	9419
	ft/in	30'2"	30'11"
B† Overall Height with Bucket at	mm	5888	6130
Maximum Lift	ft/in	19'4"	20'2"
Loader Clearance Circle Radius	mm	7611	7679
with Bucket at Carry Position	ft/in	25'0"	25'3"
Static Tipping Load, Straight	kg	17 022	16 576
(With tire deflection)	1b	37,517	36,534
Static Tipping Load, Straight	kg	18 176	17 730
(No tire deflection)	lb	40,061	39,078
Static Tipping Load,	kg	14 625	14 200
Articulated (With tire deflection)	lb	32,234	31,297
Static Tipping Load, Articulated	kg	15 799	15 375
(No tire deflection)	lb	34,821	33,886
Breakout Force(§)	kN	252	200
	lbf	56,665	45,074
Operating Weight*	kg	26 819	26 947
	lb	59,109	59,391

<sup>\*</sup> Static tipping loads and operating weights shown are based on a machine configuration with Bridgestone 26.5R25 VJT L3 radial tires, full fluids, operator, standard counterweight, ride control, cold start, roading fenders, Product Link, manual diff lock/open axles (front and rear), power train guard, secondary steering and sound suppression.

 $(With tire \ deflection) \ Full \ compliance \ to \ ISO \ 14397-1:2007 \ Sections \ 1 \ thru \ 6, which \ requires \ 2\% \ verification \ between \ calculations \ and \ testing.$ 

(No tire deflection) Compliance to ISO 14397-1:2007 Sections 1 thru 5.

<sup>†</sup> Illustration shown with Dimension charts.

<sup>\*\*\*</sup>Rock bucket specifications are given on Bridgestone 26.5R25 VSDL L5 radial tires.

<sup>(§)</sup> Measured 100 mm (4") behind tip of cutting edge with bucket hinge pin as pivot point in accordance with ISO 14397-2:2007.

Linkage	Standard Linkage							
Bucket Type		Waste, Dozi	ng – Pin-On	Waste, Load &	Carry – Pin-On			
Edge Type		Rubber Bolt-On Cutting Edges	Steel Bolt-On Cutting Edges	Rubber Bolt-On Cutting Edges	Steel Bolt-On Cutting Edges			
Capacity – Rated	$m^3$	6.50	6.50	7.40	7.40			
	yd³	8.50	8.50	9.75	9.75			
Capacity – Rated at 110% Fill Factor	m <sup>3</sup>	7.20	7.20	8.10	8.10			
	$yd^3$	9.50	9.50	10.50	10.50			
Width	mm	3323	3357	3357	3357			
	ft/in	10'10"	11'0"	11'0"	11'0"			
16† Dump Clearance at Maximum Lift	mm	3064	3141	2861	2858			
and 45° Discharge	ft/in	10'0"	10'3"	9'4"	9'4"			
17† Reach at Maximum Lift and	mm	1114	1187	1467	1470			
45° Discharge	ft/in	3'7"	3'10"	4'9"	4'9"			
Reach at Level Lift Arm and	mm	2924	2921	3318	3321			
Bucket Level	ft/in	9'7"	9'7"	10'10"	10'10"			
A† Digging Depth	mm	235	129	89	235			
	in	9.2"	5.1"	3.5"	9.2"			
12† Overall Length	mm	9280	9202	9599	9603			
	ft/in	30'6"	30'3"	31'6"	31'7"			
<b>B</b> † Overall Height with Bucket at	mm	6790	6790	6567	6567			
Maximum Lift	ft/in	22'4"	22'4"	21'7"	21'7"			
Loader Clearance Circle Radius	mm	7685	7658	7767	7768			
with Bucket at Carry Position	ft/in	25'3"	25'2"	25'6"	25'6"			
Static Tipping Load, Straight	kg	18 872	18 629	17 031	17 222			
(With tire deflection)	1b	41,594	41,059	37,538	37,957			
Static Tipping Load, Straight	kg	20 235	19 987	18 219	18 413			
(No tire deflection)	1b	44,599	44,052	40,154	40,582			
Static Tipping Load,	kg	16 405	16 162	14 723	14 914			
Articulated (With tire deflection)	lb	36,157	35,622	32,451	32,870			
Static Tipping Load, Articulated	kg	17 782	17 533	15 930	16 124			
(No tire deflection)	lb	39,191	38,644	35,111	35,539			
Breakout Force(§)	kN	205	204	165	166			
	lbf	46,147	45,967	37,107	37,449			
Operating Weight*	kg	25 425	25 605	25 829	25 706			
	lb	56,037	56,434	56,927	56,656			

<sup>\*</sup> Static tipping loads and operating weights shown are based on a machine configuration with Bridgestone 26.5R25 VJT L3 radial tires, full fluids, operator, standard counterweight, ride control, cold start, roading fenders, Product Link, manual diff lock/open axles (front and rear), power train guard, secondary steering and sound suppression.

 $<sup>\</sup>ensuremath{^{\dagger}}$  Illustration shown with Dimension charts.

<sup>\*\*\*</sup>Rock bucket specifications are given on Bridgestone 26.5R25 VSDL L5 radial tires.

<sup>(§)</sup> Measured 100 mm (4") behind tip of cutting edge with bucket hinge pin as pivot point in accordance with ISO 14397-2:2007.

<sup>(</sup>With tire deflection) Full compliance to ISO 14397-1:2007 Sections 1 thru 6, which requires 2% verification between calculations and testing.

<sup>(</sup>No tire deflection) Compliance to ISO 14397-1:2007 Sections 1 thru 5.

Other buckets are available and offerings vary by region. Consult your local Cat dealer for further details.

### **Operating Specifications – Buckets (continued)**

Linkage		Standard	l Linkage
Bucket Type		Waste, Top CI	amp — Pin-On
Edge Type		Rubber Bolt-On Cutting Edges	Steel Bolt-On Cutting Edges
Capacity – Rated	$m^3$	5.00	5.00
	yd³	6.50	6.50
Capacity – Rated at 110% Fill Factor	$m^3$	5.50	5.50
	$yd^3$	7.25	7.25
Width	mm	3357	3357
	ft/in	11'0"	11'0"
16† Dump Clearance at Maximum Lift	mm	2569	2647
and 45° Discharge	ft/in	8'5"	8'8"
17† Reach at Maximum Lift and	mm	1608	1681
45° Discharge	ft/in	5'3"	5'6"
Reach at Level Lift Arm and	mm	3624	3620
Bucket Level	ft/in	11'10"	11'10"
A† Digging Depth	mm	89	89
	in	3.5"	3.5"
12† Overall Length	mm	9980	9901
	ft/in	32'9"	32'6"
<b>B</b> † Overall Height with Bucket at	mm	5707	5707
Maximum Lift	ft/in	18'9"	18'9"
Loader Clearance Circle Radius	mm	7891	7853
with Bucket at Carry Position	ft/in	25'11"	25'10"
Static Tipping Load, Straight	kg	15 220	15 103
(With tire deflection)	1b	33,545	33,287
Static Tipping Load, Straight	kg	16 219	16 102
(No tire deflection)	lb	35,748	35,489
Static Tipping Load,	kg	13 065	12 948
Articulated (With tire deflection)	lb	28,797	28,538
Static Tipping Load, Articulated	kg	14 091	13 973
(No tire deflection)	lb	31,056	30,798
Breakout Force(§)	kN	136	136
	lbf	30,753	30,683
Operating Weight*	kg	26 496	26 616
- 5 5	lb	58,397	58,661

<sup>\*</sup> Static tipping loads and operating weights shown are based on a machine configuration with Bridgestone 26.5R25 VJT L3 radial tires, full fluids, operator, standard counterweight, ride control, cold start, roading fenders, Product Link, manual diff lock/open axles (front and rear), power train guard, secondary steering and sound suppression.

(With tire deflection) Full compliance to ISO 14397-1:2007 Sections 1 thru 6, which requires 2% verification between calculations and testing.

(No tire deflection) Compliance to ISO 14397-1:2007 Sections 1 thru 5.

<sup>†</sup> Illustration shown with Dimension charts.

<sup>\*\*\*</sup>Rock bucket specifications are given on Bridgestone 26.5R25 VSDL L5 radial tires.

<sup>(§)</sup> Measured 100 mm (4") behind tip of cutting edge with bucket hinge pin as pivot point in accordance with ISO 14397-2:2007.

Linkage		Standard Linkage								
Bucket Type		Wo	odchip – Pin	-On	Woodchip – Hook-On – Fusion					
Edge Type		Bolt-On Cutting Edges								
Capacity – Rated	m <sup>3</sup>	8.20	11.90	14.00	9.80	9.90	11.90	14.00		
	yd³	10.75	15.50	18.25	12.75	13.00	15.50	18.25		
Capacity – Rated at 110% Fill Factor	m <sup>3</sup>	9.00	13.10	15.40	10.80	10.90	13.10	15.40		
	$yd^3$	11.75	17.25	20.25	14.25	14.25	17.25	20.25		
Width	mm	3328	3943	3943	3943	3943	3943	3943		
	ft/in	10'11"	12'11"	12'11"	12'11"	12'11"	12'11"	12'11"		
16† Dump Clearance at Maximum Lift	mm	2819	2660	2519	2822	2823	2663	2519		
and 45° Discharge	ft/in	9'3"	8'8"	8'3"	9'3"	9'3"	8'8"	8'3"		
17† Reach at Maximum Lift and	mm	1523	1684	1825	1562	1561	1721	1865		
45° Discharge	ft/in	4'11"	5'6"	5'11"	5'1"	5'1"	5'7"	6'1"		
Reach at Level Lift Arm and	mm	3387	3613	3813	3412	3411	3637	3841		
Bucket Level	ft/in	11'1"	11'10"	12'6"	11'2"	11'2"	11'11"	12'7"		
A† Digging Depth	mm	119	118	118	90	90	90	90		
	in	4.7"	4.6"	4.6"	3.5"	3.5"	3.5"	3.5"		
12† Overall Length	mm	9661	9886	10 086	9664	9663	9889	10 093		
	ft/in	31'9"	32'6"	33'2"	31'9"	31'9"	32'6"	33'2"		
<b>B</b> † Overall Height with Bucket at	mm	6691	6907	7012	6727	6649	6899	7045		
Maximum Lift	ft/in	22'0"	22'8"	23'1"	22'1"	21'10"	22'8"	23'2"		
Loader Clearance Circle Radius	mm	7769	8109	8167	8068	8068	8137	8201		
with Bucket at Carry Position	ft/in	25'6"	26'8"	26'10"	26'6"	26'6"	26'9"	26'11"		
Static Tipping Load, Straight	kg	18 535	17 219	17 030	17 872	17 887	16 956	16 653		
(With tire deflection)	lb	40,853	37,951	37,536	39,389	39,424	37,372	36,704		
Static Tipping Load, Straight	kg	19 816	18 483	18 343	19 171	19 194	18 258	17 985		
(No tire deflection)	lb	43,675	40,738	40,428	42,253	42,305	40,241	39,640		
Static Tipping Load,	kg	16 180	14 894	14 693	15 496	15 508	14 611	14 309		
Articulated (With tire deflection)	lb	35,661	32,826	32,384	34,154	34,180	32,203	31,538		
Static Tipping Load, Articulated	kg	17 477	16 177	16 022	16 811	16 831	15 930	15 657		
(No tire deflection)	lb	38,520	35,654	35,313	37,053	37,096	35,109	34,509		
Breakout Force(§)	kN	155	133	120	150	150	131	118		
	lbf	34,904	30,044	27,045	33,914	33,922	29,558	26,537		
Operating Weight*	kg	24 721	25 741	25 864	25 573	25 582	26 206	26 396		
- 5 5	lb	54,485	56,733	57,004	56,362	56,382	57,758	58,176		

<sup>\*</sup> Static tipping loads and operating weights shown are based on a machine configuration with Bridgestone 26.5R25 VJT L3 radial tires, full fluids, operator, standard counterweight, ride control, cold start, roading fenders, Product Link, manual diff lock/open axles (front and rear), power train guard, secondary steering and sound suppression.

<sup>†</sup> Illustration shown with Dimension charts.

<sup>\*\*\*</sup>Rock bucket specifications are given on Bridgestone 26.5R25 VSDL L5 radial tires.

<sup>(§)</sup> Measured 100 mm (4") behind tip of cutting edge with bucket hinge pin as pivot point in accordance with ISO 14397-2:2007.

<sup>(</sup>With tire deflection) Full compliance to ISO 14397-1:2007 Sections 1 thru 6, which requires 2% verification between calculations and testing.

<sup>(</sup>No tire deflection) Compliance to ISO 14397-1:2007 Sections 1 thru 5.

Other buckets are available and offerings vary by region. Consult your local Cat dealer for further details.

Linkage		High Lift Linkage							
Bucket Type				General Pur	pose – Pin-On				
Edge Type		Bolt-On Cutting Edges	Teeth and Segments	Tips	Bolt-On Cutting Edges	Teeth and Segments	Tips		
Capacity – Rated	m <sup>3</sup>	4.20	4.20	4.00	4.40	4.40	4.20		
	$yd^3$	5.50	5.50	5.25	5.75	5.75	5.50		
Capacity - Rated at 110% Fill Factor	$m^3$	4.60	4.60	4.40	4.80	4.80	4.60		
	$yd^3$	6.00	6.00	5.75	6.25	6.25	6.00		
Width	mm	3220	3271	3271	3220	3271	3271		
	ft/in	10'6"	10'8"	10'8"	10'6"	10'8"	10'8"		
16† Dump Clearance at Maximum Lift	mm	3565	3412	3412	3570	3416	3416		
and 45° Discharge	ft/in	11'8"	11'2"	11'2"	11'8"	11'2"	11'2"		
17† Reach at Maximum Lift and	mm	1317	1455	1455	1312	1450	1450		
45° Discharge	ft/in	4'3"	4'9"	4'9"	4'3"	4'9"	4'9"		
Reach at Level Lift Arm and	mm	3191	3396	3396	3184	3389	3389		
Bucket Level	ft/in	10'5"	11'1"	11'1"	10'5"	11'1"	11'1"		
A† Digging Depth	mm	93	93	63	93	93	63		
	in	3.6"	3.6"	2.5"	3.6"	3.6"	2.5"		
12† Overall Length	mm	9511	9732	9732	9503	9725	9725		
	ft/in	31'3"	32'0"	32'0"	31'3"	31'11"	31'11"		
<b>B</b> † Overall Height with Bucket at	mm	6278	6278	6278	6571	6571	6571		
Maximum Lift	ft/in	20'8"	20'8"	20'8"	21'7"	21'7"	21'7"		
Loader Clearance Circle Radius	mm	7742	7836	7836	7739	7834	7834		
with Bucket at Carry Position	ft/in	25'5"	25'9"	25'9"	25'5"	25'9"	25'9"		
Static Tipping Load, Straight	kg	17 135	16 957	17 169	17 185	17 006	17 215		
(With tire deflection)	1b	37,767	37,374	37,841	37,876	37,482	37,943		
Static Tipping Load, Straight	kg	18 150	17 970	18 180	18 210	18 029	18 237		
(No tire deflection)	lb	40,004	39,606	40,070	40,136	39,737	40,195		
Static Tipping Load,	kg	14 911	14 733	14 931	14 954	14 775	14 971		
Articulated (With tire deflection)	lb	32,865	32,471	32,909	32,958	32,564	32,996		
Static Tipping Load, Articulated	kg	15 942	15 761	15 958	15 994	15 813	16 007		
(No tire deflection)	lb	35,136	34,738	35,172	35,251	34,852	35,280		
Breakout Force(§)	kN	203	201	215	204	202	216		
	lbf	45,826	45,241	48,397	46,049	45,462	48,647		
Operating Weight*	kg	24 904	25 042	24 879	24 909	25 047	24 884		
	lb	54,888	55,191	54,832	54,900	55,204	54,844		

<sup>\*</sup> Static tipping loads and operating weights shown are based on a machine configuration with Bridgestone 26.5R25 VJT L3 radial tires, full fluids, operator, standard counterweight, ride control, cold start, roading fenders, Product Link, manual diff lock/open axles (front and rear), power train guard, secondary steering and sound suppression.

<sup>†</sup> Illustration shown with Dimension charts.

<sup>\*\*\*</sup> Rock bucket specifications are given on Bridgestone 26.5R25 VSDL L5 radial tires.

<sup>(§)</sup> Measured 100 mm (4") behind tip of cutting edge with bucket hinge pin as pivot point in accordance with ISO 14397-2:2007.

<sup>(</sup>With tire deflection) Full compliance to ISO 14397-1:2007 Sections 1 thru 6, which requires 2% verification between calculations and testing.

<sup>(</sup>No tire deflection) Compliance to ISO 14397-1:2007 Sections 1 thru 5.

Other buckets are available and offerings vary by region. Consult your local Cat dealer for further details.

Linkage		High Lift Linkage General Purpose – Pin-On							
Bucket Type									
Edge Type		Bolt-On Cutting Edges	Teeth and Segments	Tips	Bolt-On Cutting Edges	Teeth and Segments	Tips		
Capacity – Rated	m <sup>3</sup>	4.60	4.60	4.40	4.80	4.80	4.60		
	yd³	6.00	6.00	5.75	6.25	6.25	6.00		
Capacity - Rated at 110% Fill Factor	$m^3$	5.10	5.10	4.80	5.30	5.30	5.10		
	$yd^3$	6.75	6.75	6.25	7.00	7.00	6.75		
Width	mm	3220	3271	3271	3220	3271	3271		
	ft/in	10'6"	10'8"	10'8"	10'6"	10'8"	10'8"		
16† Dump Clearance at Maximum Lift	mm	3528	3374	3374	3495	3340	3340		
and 45° Discharge	ft/in	11'6"	11'0"	11'0"	11'5"	10'11"	10'11"		
7† Reach at Maximum Lift and	mm	1348	1485	1485	1377	1514	1514		
45° Discharge	ft/in	4'5"	4'10"	4'10"	4'6"	4'11"	4'11"		
Reach at Level Lift Arm and	mm	3240	3445	3445	3285	3490	3490		
Bucket Level	ft/in	10'7"	11'3"	11'3"	10'9"	11'5"	11'5"		
A† Digging Depth	mm	93	93	63	93	93	63		
	in	3.6"	3.6"	2.5"	3.6"	3.6"	2.5"		
12† Overall Length	mm	9560	9781	9781	9605	9826	9826		
	ft/in	31'5"	32'2"	32'2"	31'7"	32'3"	32'3"		
B† Overall Height with Bucket at	mm	6536	6536	6536	6372	6372	6372		
Maximum Lift	ft/in	21'6"	21'6"	21'6"	20'11"	20'11"	20'11"		
Loader Clearance Circle Radius	mm	7756	7851	7851	7770	7865	7865		
with Bucket at Carry Position	ft/in	25'6"	25'10"	25'10"	25'6"	25'10"	25'10"		
Static Tipping Load, Straight	kg	17 058	16 879	17 091	17 107	16 927	18 986		
(With tire deflection)	lb	37,597	37,202	37,668	37,705	37,308	41,845		
Static Tipping Load, Straight	kg	18 085	17 903	18 112	18 142	17 959	20 326		
(No tire deflection)	lb	39,860	39,459	39,920	39,985	39,582	44,798		
Static Tipping Load,	kg	14 835	14 655	14 853	14 884	14 704	16 498		
Articulated (With tire deflection)	lb	32,696	32,301	32,736	32,805	32,407	36,363		
Static Tipping Load, Articulated	kg	15 876	15 695	15 889	15 933	15 750	17 840		
(No tire deflection)	lb	34,992	34,592	35,019	35,117	34,714	39,319		
Breakout Force(§)	kN	196	194	207	190	187	200		
	lbf	44,165	43,588	46,548	42,797	42,229	45,028		
Operating Weight*	kg	24 964	25 102	24 939	24 892	25 030	24 867		
	lb	55,021	55,325	54,965	54,862	55,166	54,806		

<sup>\*</sup>Static tipping loads and operating weights shown are based on a machine configuration with Bridgestone 26.5R25 VJT L3 radial tires, full fluids, operator, standard counterweight, ride control, cold start, roading fenders, Product Link, manual diff lock/open axles (front and rear), power train guard, secondary steering and sound suppression.

<sup>†</sup> Illustration shown with Dimension charts.

<sup>\*\*\*</sup>Rock bucket specifications are given on Bridgestone 26.5R25 VSDL L5 radial tires.

<sup>(§)</sup> Measured 100 mm (4") behind tip of cutting edge with bucket hinge pin as pivot point in accordance with ISO 14397-2:2007.

<sup>(</sup>With tire deflection) Full compliance to ISO 14397-1:2007 Sections 1 thru 6, which requires 2% verification between calculations and testing.

<sup>(</sup>No tire deflection) Compliance to ISO 14397-1:2007 Sections 1 thru 5.

Other buckets are available and offerings vary by region. Consult your local Cat dealer for further details.

### **Operating Specifications – Buckets (continued)**

Linkage				High Lift Linkag	e	
Bucket Type			Gen	eral Purpose – P	in-On	
Edge Type		Bolt-On Cutting Edges	Teeth and Segments	Tips	Bolt-On Cutting Edges	Bolt-On Cutting Edges
Capacity – Rated	$m^3$	5.00	5.00	4.80	5.10	5.30
	$yd^3$	6.50	6.50	6.25	6.75	7.00
Capacity - Rated at 110% Fill Factor	$m^3$	5.50	5.50	5.30	5.60	5.80
	$yd^3$	7.25	7.25	7.00	7.25	7.50
Width	mm	3220	3271	3271	3357	3357
	ft/in	10'6"	10'8"	10'8"	11'0"	11'0"
16† Dump Clearance at Maximum Lift	mm	3478	3323	3323	3464	3440
and 45° Discharge	ft/in	11'4"	10'10"	10'10"	11'4"	11'3"
17† Reach at Maximum Lift and	mm	1392	1528	1528	1392	1418
45° Discharge	ft/in	4'6"	5'0"	5'0"	4'6"	4'7"
Reach at Level Lift Arm and	mm	3308	3513	3513	3317	3354
Bucket Level	ft/in	10'10"	11'6"	11'6"	10'10"	11'0"
A† Digging Depth	mm	93	93	63	103	98
	in	3.6"	3.6"	2.5"	4"	3.8"
12† Overall Length	mm	9628	9849	9849	9643	9677
	ft/in	31'8"	32'4"	32'4"	31'8"	31'9"
<b>B</b> † Overall Height with Bucket at	mm	6625	6625	6625	6569	6605
Maximum Lift	ft/in	21'9"	21'9"	21'9"	21'7"	21'9"
Loader Clearance Circle Radius	mm	7777	7872	7872	7845	7855
with Bucket at Carry Position	ft/in	25'7"	25'10"	25'10"	25'9"	25'10"
Static Tipping Load, Straight	kg	17 166	16 985	17 183	16 751	16 694
(With tire deflection)	lb	37,835	37,437	37,872	36,921	36,794
Static Tipping Load, Straight	kg	18 199	18 015	18 210	17 780	17 730
(No tire deflection)	lb	40,110	39,706	40,136	39,189	39,077
Static Tipping Load,	kg	14 943	14 762	14 946	14 532	14 474
Articulated (With tire deflection)	lb	32,934	32,535	32,942	32,028	31,902
Static Tipping Load, Articulated	kg	15 988	15 805	15 986	15 576	15 525
(No tire deflection)	lb	35,239	34,835	35,235	34,329	34,217
Breakout Force(§)	kN	193	190	202	184	179
	lbf	43,375	42,811	45,605	41,429	40,399
Operating Weight*	kg	25 005	25 143	24 980	25 191	25 237
- 5 5	lb	55,111	55,415	55,056	55,520	55,622

<sup>\*</sup> Static tipping loads and operating weights shown are based on a machine configuration with Bridgestone 26.5R25 VJT L3 radial tires, full fluids, operator, standard counterweight, ride control, cold start, roading fenders, Product Link, manual diff lock/open axles (front and rear), power train guard, secondary steering and sound suppression.

<sup>†</sup> Illustration shown with Dimension charts.

<sup>\*\*\*</sup>Rock bucket specifications are given on Bridgestone 26.5R25 VSDL L5 radial tires.

<sup>(§)</sup> Measured 100 mm (4") behind tip of cutting edge with bucket hinge pin as pivot point in accordance with ISO 14397-2:2007.

<sup>(</sup>With tire deflection) Full compliance to ISO 14397-1:2007 Sections 1 thru 6, which requires 2% verification between calculations and testing.

<sup>(</sup>No tire deflection) Compliance to ISO 14397-1:2007 Sections 1 thru 5.

### **Operating Specifications – Buckets (continued)**

Linkage		High Lift Linkage						
Bucket Type		General Purpose – Pin-On – Abrasion						
Edge Type		Bolt-On Cutting Edges	Bolt-On Cutting Edges	Bolt-On Cutting Edges				
Capacity – Rated	$m^3$	5.10	5.30	5.50				
	$yd^3$	6.75	7.00	7.25				
Capacity – Rated at 110% Fill Factor	m <sup>3</sup>	5.60	5.80	6.10				
	$yd^3$	7.25	7.50	8.00				
Width	mm	3357	3357	3357				
	ft/in	11'0"	11'0"	11'0"				
6† Dump Clearance at Maximum Lift	mm	3468	3440	3413				
and 45° Discharge	ft/in	11'4"	11'3"	11'2"				
7† Reach at Maximum Lift and	mm	1395	1419	1444				
45° Discharge	ft/in	4'6"	4'7"	4'8"				
Reach at Level Lift Arm and	mm	3317	3354	3392				
Bucket Level	ft/in	10'10"	11'0"	11'1"				
A† Digging Depth	mm	98	98	98				
	in	3.8"	3.8"	3.8"				
2† Overall Length	mm	9640	9677	9715				
	ft/in	31'8"	31'9"	31'11"				
B† Overall Height with Bucket at	mm	6576	6612	6634				
Maximum Lift	ft/in	21'7"	21'9"	21'10"				
Loader Clearance Circle Radius	mm	7842	7854	7865				
with Bucket at Carry Position	ft/in	25'9"	25'10"	25'10"				
Static Tipping Load, Straight	kg	16 738	16 684	16 636				
(With tire deflection)	lb	36,891	36,772	36,667				
Static Tipping Load, Straight	kg	17 767	17 719	17 678				
(No tire deflection)	lb	39,158	39,054	38,964				
Static Tipping Load,	kg	14 518	14 465	14 417				
Articulated (With tire deflection)	lb	31,999	31,881	31,775				
Static Tipping Load, Articulated	kg	15 562	15 515	15 473				
(No tire deflection)	lb	34,300	34,195	34,104				
Breakout Force(§)	kN	184	179	175				
	lbf	41,453	40,378	39,330				
Operating Weight*	kg	25 201	25 243	25 281				
	lb	55,543	55,635	55,719				

<sup>\*</sup> Static tipping loads and operating weights shown are based on a machine configuration with Bridgestone 26.5R25 VJT L3 radial tires, full fluids, operator, standard counterweight, ride control, cold start, roading fenders, Product Link, manual diff lock/open axles (front and rear), power train guard, secondary steering and sound suppression.

(With tire deflection) Full compliance to ISO 14397-1:2007 Sections 1 thru 6, which requires 2% verification between calculations and testing.

(No tire deflection) Compliance to ISO 14397-1:2007 Sections 1 thru 5.

<sup>†</sup> Illustration shown with Dimension charts.

<sup>\*\*\*</sup>Rock bucket specifications are given on Bridgestone 26.5R25 VSDL L5 radial tires.

<sup>(§)</sup> Measured 100 mm (4") behind tip of cutting edge with bucket hinge pin as pivot point in accordance with ISO 14397-2:2007.

Linkage				High Lif	ft Linkage		
Bucket Type			Ge	neral Purpose	– Hook-on – Fusi	on	
Edge Type		Bolt-On Cutting Edges	Teeth and Segments	Tips	Bolt-On Cutting Edges	Teeth and Segments	Tips
Capacity – Rated	m <sup>3</sup>	4.20	4.20	4.00	4.40	4.40	4.20
	$yd^3$	5.50	5.50	5.25	5.75	5.75	5.50
Capacity – Rated at 110% Fill Factor	m <sup>3</sup>	4.60	4.60	4.40	4.80	4.80	4.60
	$yd^3$	6.00	6.00	5.75	6.25	6.25	6.00
Width	mm	3220	3271	3271	3220	3271	3271
	ft/in	10'6"	10'8"	10'8"	10'6"	10'8"	10'8"
16† Dump Clearance at Maximum Lift	mm	3535	3382	3382	3541	3387	3387
and 45° Discharge	ft/in	11'7"	11'1"	11'1"	11'7"	11'1"	11'1"
17† Reach at Maximum Lift and	mm	1352	1490	1490	1347	1485	1485
45° Discharge	ft/in	4'5"	4'10"	4'10"	4'5"	4'10"	4'10"
Reach at Level Lift Arm and	mm	3236	3441	3441	3229	3434	3434
Bucket Level	ft/in	10'7"	11'3"	11'3"	10'7"	11'3"	11'3"
A† Digging Depth	mm	93	93	63	93	93	63
	in	3.6"	3.6"	2.5"	3.6"	3.6"	2.5"
12† Overall Length	mm	9556	9778	9778	9549	9771	9771
	ft/in	31'5"	32'1"	32'1"	31'4"	32'1"	32'1"
<b>B</b> † Overall Height with Bucket at	mm	6377	6377	6377	6546	6546	6546
Maximum Lift	ft/in	21'0"	21'0"	21'0"	21'6"	21'6"	21'6"
Loader Clearance Circle Radius	mm	7774	7873	7873	7772	7871	7871
with Bucket at Carry Position	ft/in	25'7"	25'10"	25'10"	25'6"	25'10"	25'10"
Static Tipping Load, Straight	kg	16 667	16 489	16 805	16 673	16 495	16 815
(With tire deflection)	1b	36,734	36,342	37,038	36,747	36,355	37,062
Static Tipping Load, Straight	kg	17 675	17 495	17 820	17 691	17 510	17 841
(No tire deflection)	1b	38,957	38,560	39,275	38,992	38,594	39,321
Static Tipping Load,	kg	14 459	14 281	14 583	14 459	14 280	14 587
Articulated (With tire deflection)	lb	31,868	31,476	32,142	31,867	31,474	32,150
Static Tipping Load, Articulated	kg	15 483	15 303	15 614	15 492	15 311	15 627
(No tire deflection)	lb	34,126	33,728	34,413	34,145	33,747	34,443
Breakout Force(§)	kN	197	194	207	197	195	208
	lbf	44,294	43,717	46,691	44,461	43,883	46,880
Operating Weight*	kg	25 278	25 416	25 253	25 320	25 458	25 295
	lb	55,713	56,017	55,657	55,805	56,109	55,749

<sup>\*</sup> Static tipping loads and operating weights shown are based on a machine configuration with Bridgestone 26.5R25 VJT L3 radial tires, full fluids, operator, standard counterweight, ride control, cold start, roading fenders, Product Link, manual diff lock/open axles (front and rear), power train guard, secondary steering and sound suppression.

<sup>†</sup> Illustration shown with Dimension charts.

<sup>\*\*\*</sup> Rock bucket specifications are given on Bridgestone 26.5R25 VSDL L5 radial tires.

<sup>(§)</sup> Measured 100 mm (4") behind tip of cutting edge with bucket hinge pin as pivot point in accordance with ISO 14397-2:2007.

<sup>(</sup>With tire deflection) Full compliance to ISO 14397-1:2007 Sections 1 thru 6, which requires 2% verification between calculations and testing.

<sup>(</sup>No tire deflection) Compliance to ISO 14397-1:2007 Sections 1 thru 5.

Other buckets are available and offerings vary by region. Consult your local Cat dealer for further details.

Linkage				High Lift	Linkage		
Bucket Type			Gene	ral Purpose -	· Hook-on – F	usion	
Edge Type		Bolt-On Cutting Edges	Teeth and Segments	Tips	Bolt-On Cutting Edges	Teeth and Segments	Tips
Capacity – Rated	m <sup>3</sup>	4.60	4.60	4.40	4.80	4.80	4.60
	yd³	6.00	6.00	5.75	6.25	6.25	6.00
Capacity - Rated at 110% Fill Factor	$m^3$	5.10	5.10	4.80	5.30	5.30	5.10
	$yd^3$	6.75	6.75	6.25	7.00	7.00	6.75
Width	mm	3220	3271	3271	3220	3271	3271
	ft/in	10'6"	10'8"	10'8"	10'6"	10'8"	10'8"
16† Dump Clearance at Maximum Lift	mm	3498	3343	3343	3471	3316	3316
and 45° Discharge	ft/in	11'5"	10'11"	10'11"	11'4"	10'10"	10'10"
17† Reach at Maximum Lift and	mm	1383	1520	1520	1404	1541	1541
45° Discharge	ft/in	4'6"	4'11"	4'11"	4'7"	5'0"	5'0"
Reach at Level Lift Arm and	mm	3286	3491	3491	3321	3526	3526
Bucket Level	ft/in	10'9"	11'5"	11'5"	10'10"	11'6"	11'6"
A† Digging Depth	mm	93	93	63	93	93	63
	in	3.6"	3.6"	2.5"	3.6"	3.6"	2.5"
12† Overall Length	mm	9606	9827	9827	9641	9862	9862
	ft/in	31'7"	32'3"	32'3"	31'8"	32'5"	32'5"
B† Overall Height with Bucket at	mm	6551	6551	6551	6611	6611	6611
Maximum Lift	ft/in	21'6"	21'6"	21'6"	21'9"	21'9"	21'9"
Loader Clearance Circle Radius	mm	7790	7890	7890	7801	7901	7901
with Bucket at Carry Position	ft/in	25'7"	25'11"	25'11"	25'8"	26'0"	26'0"
Static Tipping Load, Straight	kg	16 551	16 372	16 688	16 558	16 378	16 693
(With tire deflection)	lb	36,479	36,085	36,781	36,494	36,097	36,793
Static Tipping Load, Straight	kg	17 570	17 389	17 714	17 584	17 401	17 726
(No tire deflection)	lb	38,726	38,326	39,042	38,755	38,353	39,068
Static Tipping Load,	kg	14 343	14 164	14 467	14 349	14 169	14 471
Articulated (With tire deflection)	lb	31,613	31,219	31,885	31,626	31,229	31,895
Static Tipping Load, Articulated	kg	15 378	15 196	15 508	15 390	15 208	15 519
(No tire deflection)	lb	33,893	33,493	34,180	33,920	33,518	34,204
Breakout Force(§)	kN	189	187	199	185	182	194
	lbf	42,664	42,095	44,885	41,649	41,086	43,762
Operating Weight*	kg	25 379	25 517	25 354	25 374	25 512	25 349
	lb	55,934	56,238	55,879	55,924	56,228	55,868

<sup>\*</sup>Static tipping loads and operating weights shown are based on a machine configuration with Bridgestone 26.5R25 VJT L3 radial tires, full fluids, operator, standard counterweight, ride control, cold start, roading fenders, Product Link, manual diff lock/open axles (front and rear), power train guard, secondary steering and sound suppression.

<sup>†</sup> Illustration shown with Dimension charts.

<sup>\*\*\*</sup>Rock bucket specifications are given on Bridgestone 26.5R25 VSDL L5 radial tires.

<sup>(§)</sup> Measured 100 mm (4") behind tip of cutting edge with bucket hinge pin as pivot point in accordance with ISO 14397-2:2007.

<sup>(</sup>With tire deflection) Full compliance to ISO 14397-1:2007 Sections 1 thru 6, which requires 2% verification between calculations and testing.

<sup>(</sup>No tire deflection) Compliance to ISO 14397-1:2007 Sections 1 thru 5.

Other buckets are available and offerings vary by region. Consult your local Cat dealer for further details.

### **Operating Specifications – Buckets (continued)**

Linkage				High Lift Linkage	е	
Bucket Type		General P	urpose – Hook-on	– Fusion		se – Hook-on – Large
Edge Type		Bolt-On Cutting Edges	Teeth and Segments	Tips	Bolt-On Cutting Edges	Bolt-On Cutting Edges
Capacity – Rated	$m^3$	5.00	5.00	4.80	4.00	4.40
	yd³	6.50	6.50	6.25	5.25	5.75
Capacity – Rated at 110% Fill Factor	m <sup>3</sup>	5.50	5.50	5.30	4.40	4.80
	$yd^3$	7.25	7.25	7.00	5.75	6.25
Width	mm	3220	3271	3271	3220	3220
	ft/in	10'6"	10'8"	10'8"	10'6"	10'6"
<b>16</b> † Dump Clearance at Maximum Lift	mm	3447	3292	3292	3469	3405
and 45° Discharge	ft/in	11'3"	10'9"	10'9"	11'4"	11'2"
17† Reach at Maximum Lift and	mm	1425	1561	1561	1459	1506
45° Discharge	ft/in	4'8"	5'1"	5'1"	4'9"	4'11"
Reach at Level Lift Arm and	mm	3353	3558	3558	3358	3438
Bucket Level	ft/in	11'0"	11'8"	11'8"	11'0"	11'3"
A† Digging Depth	mm	93	93	63	87	87
	in	3.6"	3.6"	2.5"	3.4"	3.4"
12† Overall Length	mm	9673	9895	9895	9674	9754
	ft/in	31'9"	32'6"	32'6"	31'9"	32'1"
<b>B</b> † Overall Height with Bucket at	mm	6636	6636	6636	6542	6660
Maximum Lift	ft/in	21'10"	21'10"	21'10"	21'6"	21'11"
Loader Clearance Circle Radius	mm	7812	7912	7912	7797	7823
with Bucket at Carry Position	ft/in	25'8"	26'0"	26'0"	25'7"	25'8"
Static Tipping Load, Straight	kg	16 452	16 271	16 586	15 682	15 567
(With tire deflection)	lb	36,261	35,863	36,555	34,564	34,310
Static Tipping Load, Straight	kg	17 481	17 298	17 621	16 641	16 541
(No tire deflection)	lb	38,529	38,126	38,838	36,678	36,458
Static Tipping Load,	kg	14 243	14 063	14 364	13 569	13 453
Articulated (With tire deflection)	lb	31,393	30,995	31,658	29,907	29,651
Static Tipping Load, Articulated	kg	15 287	15 104	15 414	14 546	14 444
(No tire deflection)	1b	33,694	33,291	33,974	32,059	31,836
Breakout Force(§)	kN	180	178	189	182	173
	lbf	40,658	40,101	42,672	41,089	38,885
Operating Weight*	kg	25 465	25 602	25 439	25 485	25 591
	lb	56,123	56,427	56,068	56,169	56,403

<sup>\*</sup> Static tipping loads and operating weights shown are based on a machine configuration with Bridgestone 26.5R25 VJT L3 radial tires, full fluids, operator, standard counterweight, ride control, cold start, roading fenders, Product Link, manual diff lock/open axles (front and rear), power train guard, secondary steering and sound suppression.

(With tire deflection) Full compliance to ISO 14397-1:2007 Sections 1 thru 6, which requires 2% verification between calculations and testing.

(No tire deflection) Compliance to ISO 14397-1:2007 Sections 1 thru 5.

<sup>†</sup> Illustration shown with Dimension charts.

<sup>\*\*\*</sup>Rock bucket specifications are given on Bridgestone 26.5R25 VSDL L5 radial tires.

<sup>(§)</sup> Measured 100 mm (4") behind tip of cutting edge with bucket hinge pin as pivot point in accordance with ISO 14397-2:2007.

Linkage				High Li	ft Linkage		
Bucket Type				Flat Floo	or – Pin-On		
Edge Type		Bolt-On Cutting Edges	Teeth and Segments	Tips	Bolt-On Cutting Edges	Teeth and Segments	Tips
Capacity – Rated	$m^3$	4.60	4.60	4.40	4.80	4.80	4.60
	yd³	6.00	6.00	5.75	6.25	6.25	6.00
Capacity – Rated at 110% Fill Factor	m <sup>3</sup>	5.10	5.10	4.80	5.30	5.30	5.10
	$yd^3$	6.75	6.75	6.25	7.00	7.00	6.75
Width	mm	3220	3271	3271	3220	3271	3271
	ft/in	10'6"	10'8"	10'8"	10'6"	10'8"	10'8"
16† Dump Clearance at Maximum Lift	mm	3461	3298	3298	3439	3277	3277
and 45° Discharge	ft/in	11'4"	10'9"	10'9"	11'3"	10'9"	10'9"
17† Reach at Maximum Lift and	mm	1271	1398	1398	1292	1419	1419
45° Discharge	ft/in	4'2"	4'7"	4'7"	4'2"	4'7"	4'7"
Reach at Level Lift Arm and	mm	3250	3455	3455	3280	3485	3485
Bucket Level	ft/in	10'7"	11'4"	11'4"	10'9"	11'5"	11'5"
A† Digging Depth	mm	93	93	63	93	93	63
	in	3.6"	3.6"	2.5"	3.6"	3.6"	2.5"
12† Overall Length	mm	9570	9791	9791	9600	9821	9821
	ft/in	31'5"	32'2"	32'2"	31'6"	32'3"	32'3"
<b>B</b> † Overall Height with Bucket at	mm	6499	6503	6503	6534	6534	6534
Maximum Lift	ft/in	21'4"	21'4"	21'4"	21'6"	21'6"	21'6"
Loader Clearance Circle Radius	mm	7759	7854	7854	7768	7863	7863
with Bucket at Carry Position	ft/in	25'6"	25'10"	25'10"	25'6"	25'10"	25'10"
Static Tipping Load, Straight	kg	16 936	16 827	17 139	16 970	16 790	16 987
(With tire deflection)	1b	37,328	37,088	37,776	37,402	37,007	37,440
Static Tipping Load, Straight	kg	17 941	17 834	18 155	17 985	17 803	17 998
(No tire deflection)	1b	39,543	39,307	40,013	39,640	39,239	39,669
Static Tipping Load,	kg	14 730	14 615	14 913	14 757	14 577	14 761
Articulated (With tire deflection)	lb	32,466	32,211	32,869	32,525	32,129	32,534
Static Tipping Load, Articulated	kg	15 751	15 638	15 944	15 788	15 606	15 787
(No tire deflection)	lb	34,716	34,466	35,141	34,797	34,396	34,795
Breakout Force(§)	kN	195	192	205	191	188	201
	lbf	43,861	43,303	46,229	42,934	42,364	45,180
Operating Weight*	kg	24 956	25 076	24 913	24 972	25 110	24 947
	lb	55,003	55,267	54,907	55,039	55,342	54,983

<sup>\*</sup> Static tipping loads and operating weights shown are based on a machine configuration with Bridgestone 26.5R25 VJT L3 radial tires, full fluids, operator, standard counterweight, ride control, cold start, roading fenders, Product Link, manual diff lock/open axles (front and rear), power train guard, secondary steering and sound suppression.

<sup>†</sup> Illustration shown with Dimension charts.

<sup>\*\*\*</sup> Rock bucket specifications are given on Bridgestone 26.5R25 VSDL L5 radial tires.

<sup>(§)</sup> Measured 100 mm (4") behind tip of cutting edge with bucket hinge pin as pivot point in accordance with ISO 14397-2:2007.

<sup>(</sup>With tire deflection) Full compliance to ISO 14397-1:2007 Sections 1 thru 6, which requires 2% verification between calculations and testing.

<sup>(</sup>No tire deflection) Compliance to ISO 14397-1:2007 Sections 1 thru 5.

Other buckets are available and offerings vary by region. Consult your local Cat dealer for further details.

### **Operating Specifications – Buckets (continued)**

Linkage				High Li	ft Linkage		
Bucket Type				Flat Floo	or – Pin-On		
Edge Type		Bolt-On Cutting Edges	Teeth and Segments	Tips	Bolt-On Cutting Edges	Teeth and Segments	Tips
Capacity – Rated	m <sup>3</sup>	5.00	5.00	4.80	5.20	5.20	5.00
	$yd^3$	6.50	6.50	6.25	6.75	6.75	6.50
Capacity - Rated at 110% Fill Factor	$m^3$	5.50	5.50	5.30	5.70	5.70	5.50
	$yd^3$	7.25	7.25	7.00	7.50	7.50	7.25
Width	mm	3220	3271	3271	3220	3271	3271
	ft/in	10'6"	10'8"	10'8"	10'6"	10'8"	10'8"
6† Dump Clearance at Maximum Lift	mm	3411	3248	3248	3390	3227	3227
and 45° Discharge	ft/in	11'2"	10'7"	10'7"	11'1"	10'7"	10'7"
17† Reach at Maximum Lift and	mm	1320	1447	1447	1342	1468	1468
45° Discharge	ft/in	4'4"	4'8"	4'8"	4'4"	4'9"	4'9"
Reach at Level Lift Arm and	mm	3320	3525	3525	3350	3555	3555
Bucket Level	ft/in	10'10"	11'6"	11'6"	10'11"	11'7"	11'7"
A† Digging Depth	mm	93	93	63	93	93	63
	in	3.6"	3.6"	2.5"	3.6"	3.6"	2.5"
12† Overall Length	mm	9640	9861	9861	9670	9891	9891
	ft/in	31'8"	32'5"	32'5"	31'9"	32'6"	32'6"
<b>B</b> † Overall Height with Bucket at	mm	6563	6563	6563	6605	6605	6605
Maximum Lift	ft/in	21'7"	21'7"	21'7"	21'9"	21'9"	21'9"
Loader Clearance Circle Radius	mm	7780	7876	7876	7789	7885	7885
with Bucket at Carry Position	ft/in	25'7"	25'11"	25'11"	25'7"	25'11"	25'11"
Static Tipping Load, Straight	kg	16 916	16 736	17 029	16 878	16 697	17 003
(With tire deflection)	lb	37,283	36,886	37,533	37,200	36,802	37,475
Static Tipping Load, Straight	kg	17 939	17 757	18 057	17 908	17 724	18 038
(No tire deflection)	lb	39,539	39,136	39,799	39,469	39,065	39,756
Static Tipping Load,	kg	14 702	14 522	14 802	14 664	14 483	14 775
Articulated (With tire deflection)	lb	32,405	32,007	32,625	32,321	31,922	32,566
Static Tipping Load, Articulated	kg	15 741	15 558	15 845	15 709	15 525	15 825
(No tire deflection)	lb	34,694	34,291	34,924	34,623	34,219	34,880
Breakout Force(§)	kN	185	183	195	181	179	190
	lbf	41,718	41,156	43,837	40,848	40,290	42,877
Operating Weight*	kg	25 022	25 160	24 997	25 057	25 195	25 032
	lb	55,148	55,452	55,093	55,225	55,529	55,169

<sup>\*</sup> Static tipping loads and operating weights shown are based on a machine configuration with Bridgestone 26.5R25 VJT L3 radial tires, full fluids, operator, standard counterweight, ride control, cold start, roading fenders, Product Link, manual diff lock/open axles (front and rear), power train guard, secondary steering and sound suppression.

<sup>†</sup> Illustration shown with Dimension charts.

<sup>\*\*\*</sup> Rock bucket specifications are given on Bridgestone 26.5R25 VSDL L5 radial tires.

<sup>(§)</sup> Measured 100 mm (4") behind tip of cutting edge with bucket hinge pin as pivot point in accordance with ISO 14397-2:2007.

<sup>(</sup>With tire deflection) Full compliance to ISO 14397-1:2007 Sections 1 thru 6, which requires 2% verification between calculations and testing.

<sup>(</sup>No tire deflection) Compliance to ISO 14397-1:2007 Sections 1 thru 5.

Linkage		High Lift Linkage									
Bucket Type		Flat Floo	or – Pin-On – BO	GE – STD	Flat F	loor – Pin-On – STD – FMT	BGE –				
Edge Type		Bolt-On Cutting Edges	Bolt-On Cutting Edges	Bolt-On Cutting Edges	Tips	Tips	Tips				
Capacity – Rated	$m^3$	4.60	4.80	5.00	4.40	4.80	5.00				
	yd³	6.00	6.25	6.50	5.75	6.25	6.50				
Capacity – Rated at 110% Fill Factor	m <sup>3</sup>	5.10	5.30	5.50	4.80	5.30	5.50				
	$yd^3$	6.75	7.00	7.25	6.25	7.00	7.25				
Width	mm	3220	3220	3238	3312	3312	3312				
	ft/in	10'6"	10'6"	10'7"	10'10"	10'10"	10'10"				
6† Dump Clearance at Maximum Lift	mm	3457	3439	3411	3316	3271	3249				
and 45° Discharge	ft/in	11'4"	11'3"	11'2"	10'10"	10'8"	10'7"				
7† Reach at Maximum Lift and	mm	1274	1292	1320	1448	1494	1515				
45° Discharge	ft/in	4'2"	4'2"	4'4"	4'9"	4'10"	4'11"				
Reach at Level Lift Arm and	mm	3255	3280	3320	3477	3542	3572				
Bucket Level	ft/in	10'8"	10'9"	10'10"	11'4"	11'7"	11'8"				
A† Digging Depth	mm	93	93	93	68	68	68				
	in	3.6"	3.6"	3.6"	2.6"	2.6"	2.6"				
<b>2</b> † Overall Length	mm	9575	9600	9640	9781	9846	9876				
	ft/in	31'5"	31'6"	31'8"	32'2"	32'4"	32'5"				
B† Overall Height with Bucket at	mm	6538	6528	6554	6538	6599	6599				
Maximum Lift	ft/in	21'6"	21'5"	21'7"	21'6"	21'8"	21'8"				
Loader Clearance Circle Radius	mm	7761	7768	7788	7860	7881	7890				
with Bucket at Carry Position	ft/in	25'6"	25'6"	25'7"	25'10"	25'11"	25'11"				
Static Tipping Load, Straight	kg	16 186	16 362	16 290	16 310	16 427	16 329				
(With tire deflection)	lb	35,674	36,061	35,904	35,948	36,206	35,990				
Static Tipping Load, Straight	kg	17 162	17 360	17 295	17 291	17 444	17 347				
(No tire deflection)	lb	37,825	38,263	38,118	38,111	38,447	38,234				
Static Tipping Load,	kg	14 004	14 156	14 085	14 114	14 205	14 110				
Articulated (With tire deflection)	lb	30,865	31,201	31,044	31,108	31,309	31,099				
Static Tipping Load, Articulated	kg	14 996	15 171	15 105	15 112	15 237	15 143				
(No tire deflection)	lb	33,052	33,437	33,293	33,308	33,584	33,376				
Breakout Force(§)	kN	192	189	183	204	195	190				
	lbf	43,210	42,495	41,297	46,022	43,834	42,825				
Operating Weight*	kg	25 476	25 453	25 516	25 460	25 516	25 588				
	lb	56,149	56,098	56,237	56,114	56,237	56,396				

<sup>\*</sup> Static tipping loads and operating weights shown are based on a machine configuration with Bridgestone 26.5R25 VJT L3 radial tires, full fluids, operator, standard counterweight, ride control, cold start, roading fenders, Product Link, manual diff lock/open axles (front and rear), power train guard, secondary steering and sound suppression.

<sup>†</sup> Illustration shown with Dimension charts.

<sup>\*\*\*</sup>Rock bucket specifications are given on Bridgestone 26.5R25 VSDL L5 radial tires.

<sup>(§)</sup> Measured 100 mm (4") behind tip of cutting edge with bucket hinge pin as pivot point in accordance with ISO 14397-2:2007.

<sup>(</sup>With tire deflection) Full compliance to ISO 14397-1:2007 Sections 1 thru 6, which requires 2% verification between calculations and testing.

<sup>(</sup>No tire deflection) Compliance to ISO 14397-1:2007 Sections 1 thru 5.

Other buckets are available and offerings vary by region. Consult your local Cat dealer for further details.

Linkage		High Lift Linkage								
Bucket Type				Flat Floor – Pi	n-On – Abrasion					
Edge Type		Bolt-On Cutting Edges	Teeth and Segments	Tips	Bolt-On Cutting Edges	Teeth and Segments	Tips			
Capacity – Rated	$m^3$	4.60	4.60	4.40	4.80	4.80	4.60			
	$yd^3$	6.00	6.00	5.75	6.25	6.25	6.00			
Capacity – Rated at 110% Fill Factor	$m^3$	5.10	5.10	4.80	5.30	5.30	5.10			
	$yd^3$	6.75	6.75	6.25	7.00	7.00	6.75			
Width	mm	3220	3271	3271	3220	3271	3271			
	ft/in	10'6"	10'8"	10'8"	10'6"	10'8"	10'8"			
16† Dump Clearance at Maximum Lift	mm	3461	3298	3298	3439	3277	3277			
and 45° Discharge	ft/in	11'4"	10'9"	10'9"	11'3"	10'9"	10'9"			
17† Reach at Maximum Lift and	mm	1271	1398	1398	1292	1419	1419			
45° Discharge	ft/in	4'2"	4'7"	4'7"	4'2"	4'7"	4'7"			
Reach at Level Lift Arm and	mm	3250	3455	3455	3280	3485	3485			
Bucket Level	ft/in	10'7"	11'4"	11'4"	10'9"	11'5"	11'5"			
A† Digging Depth	mm	93	93	63	93	93	63			
	in	3.6"	3.6"	2.5"	3.6"	3.6"	2.5"			
12† Overall Length	mm	9570	9791	9791	9600	9821	9821			
	ft/in	31'5"	32'2"	32'2"	31'6"	32'3"	32'3"			
<b>B</b> † Overall Height with Bucket at	mm	6503	6503	6503	6534	6534	6534			
Maximum Lift	ft/in	21'4"	21'4"	21'4"	21'6"	21'6"	21'6"			
Loader Clearance Circle Radius	mm	7759	7854	7854	7768	7863	7863			
with Bucket at Carry Position	ft/in	25'6"	25'10"	25'10"	25'6"	25'10"	25'10"			
Static Tipping Load, Straight	kg	16 861	16 683	16 972	16 821	16 642	16 959			
(With tire deflection)	lb	37,163	36,769	37,406	37,074	36,679	37,378			
Static Tipping Load, Straight	kg	17 869	17 688	17 983	17 834	17 653	17 979			
(No tire deflection)	lb	39,384	38,985	39,636	39,308	38,907	39,626			
Static Tipping Load,	kg	14 649	14 470	14 746	14 608	14 428	14 732			
Articulated (With tire deflection)	lb	32,287	31,893	32,500	32,196	31,800	32,471			
Static Tipping Load, Articulated	kg	15 672	15 491	15 773	15 637	15 455	15 768			
(No tire deflection)	lb	34,543	34,144	34,764	34,464	34,064	34,753			
Breakout Force(§)	kN	194	192	205	190	187	200			
	lbf	43,747	43,172	46,089	42,796	42,227	45,035			
Operating Weight*	kg	25 079	25 217	25 054	25 116	25 254	25 091			
	lb	55,274	55,578	55,218	55,356	55,660	55,300			

<sup>\*</sup> Static tipping loads and operating weights shown are based on a machine configuration with Bridgestone 26.5R25 VJT L3 radial tires, full fluids, operator, standard counterweight, ride control, cold start, roading fenders, Product Link, manual diff lock/open axles (front and rear), power train guard, secondary steering and sound suppression.

<sup>†</sup> Illustration shown with Dimension charts.

<sup>\*\*\*</sup> Rock bucket specifications are given on Bridgestone 26.5R25 VSDL L5 radial tires.

<sup>(§)</sup> Measured 100 mm (4") behind tip of cutting edge with bucket hinge pin as pivot point in accordance with ISO 14397-2:2007.

<sup>(</sup>With tire deflection) Full compliance to ISO 14397-1:2007 Sections 1 thru 6, which requires 2% verification between calculations and testing.

<sup>(</sup>No tire deflection) Compliance to ISO 14397-1:2007 Sections 1 thru 5.

Other buckets are available and offerings vary by region. Consult your local Cat dealer for further details.

Linkage				Н	igh Lift Linka	ge		
Bucket Type				Flat Floo	or – Pin-On –	Abrasion		
Edge Type		Bolt-On Cutting Edges	Teeth and Segments	Tips	Bolt-On Cutting Edges	Teeth and Segments	Tips	Bolt-On Cutting Edges
Capacity – Rated	m <sup>3</sup>	5.00	5.00	4.80	5.20	5.20	5.00	5.40
	$yd^3$	6.50	6.50	6.25	6.75	6.75	6.50	7.00
Capacity – Rated at 110% Fill Factor	$m^3$	5.50	5.50	5.30	5.70	5.70	5.50	5.90
	$yd^3$	7.25	7.25	7.00	7.50	7.50	7.25	7.75
Width	mm	3220	3271	3271	3220	3271	3271	3230
	ft/in	10'6"	10'8"	10'8"	10'6"	10'8"	10'8"	10'7"
16† Dump Clearance at Maximum Lift	mm	3411	3248	3248	3390	3227	3227	3362
and 45° Discharge	ft/in	11' 2"	10' 7"	10' 7"	11' 1"	10' 7"	10' 7"	11' 0"
17† Reach at Maximum Lift and	mm	1320	1447	1447	1342	1468	1468	1363
45° Discharge	ft/in	4'4"	4'8"	4'8"	4'4"	4'9"	4'9"	4'5"
Reach at Level Lift Arm and	mm	3320	3525	3525	3350	3555	3555	3385
Bucket Level	ft/in	10'10"	11'6"	11'6"	10'11"	11'7"	11'7"	11'1"
A† Digging Depth	mm	93	93	63	93	93	63	98
	in	3.6"	3.6"	2.5"	3.6"	3.6"	2.5"	3.8"
12† Overall Length	mm	9640	9861	9861	9670	9891	9891	9708
	ft/in	31'8"	32'5"	32'5"	31'9"	32'6"	32'6"	31'11"
<b>B</b> † Overall Height with Bucket at	mm	6574	6574	6574	6605	6605	6605	6647
Maximum Lift	ft/in	21'7"	21'7"	21'7"	21'9"	21'9"	21'9"	21'10"
Loader Clearance Circle Radius	mm	7780	7876	7876	7789	7885	7885	7807
with Bucket at Carry Position	ft/in	25'7"	25'11"	25'11"	25'7"	25'11"	25'11"	25'8"
Static Tipping Load, Straight	kg	16 759	16 579	16 867	16 717	16 536	16 823	16 684
(With tire deflection)	lb	36,938	36,541	37,175	36,845	36,447	37,080	36,773
Static Tipping Load, Straight	kg	17 780	17 598	17 892	17 744	17 561	17 855	17 719
(No tire deflection)	lb	39,189	38,786	39,434	39,109	38,705	39,352	39,054
Static Tipping Load,	kg	14 546	14 365	14 640	14 503	14 322	14 596	14 470
Articulated (With tire deflection)	lb	32,059	31,662	32,266	31,965	31,566	32,170	31,892
Static Tipping Load, Articulated	kg	15 582	15 400	15 680	15 545	15 362	15 642	15 520
(No tire deflection)	lb	34,344	33,941	34,559	34,263	33,858	34,476	34,206
Breakout Force(§)	kN	185	182	194	181	178	190	176
	lbf	41,574	41,012	43,685	40,700	40,142	42,721	39,603
Operating Weight*	kg	25 172	25 310	25 147	25 211	25 349	25 186	25 220
	lb	55,479	55,783	55,423	55,564	55,868	55,508	55,585

<sup>\*</sup> Static tipping loads and operating weights shown are based on a machine configuration with Bridgestone 26.5R25 VJT L3 radial tires, full fluids, operator, standard counterweight, ride control, cold start, roading fenders, Product Link, manual diff lock/open axles (front and rear), power train guard, secondary steering and sound suppression.

<sup>†</sup> Illustration shown with Dimension charts.

<sup>\*\*\*</sup>Rock bucket specifications are given on Bridgestone 26.5R25 VSDL L5 radial tires.

<sup>(§)</sup> Measured 100 mm (4") behind tip of cutting edge with bucket hinge pin as pivot point in accordance with ISO 14397-2:2007.

<sup>(</sup>With tire deflection) Full compliance to ISO 14397-1:2007 Sections 1 thru 6, which requires 2% verification between calculations and testing.

<sup>(</sup>No tire deflection) Compliance to ISO 14397-1:2007 Sections 1 thru 5.

Other buckets are available and offerings vary by region. Consult your local Cat dealer for further details.

Linkage				High Lift	Linkage				
Bucket Type			at Floor – Pin-O Abrasion – BGE			Flat Floor – Pin-On – Abrasion – BGE – FMT			
Edge Type		Bolt-On Cutting Edges	Bolt-On Cutting Edges	Bolt-On Cutting Edges	Tips	Tips	Tips		
Capacity – Rated	$m^3$	4.60	4.80	5.00	4.60	4.80	5.00		
	yd³	6.00	6.25	6.50	6.00	6.25	6.50		
Capacity – Rated at 110% Fill Factor	m <sup>3</sup>	5.10	5.30	5.50	5.10	5.30	5.50		
	$yd^3$	6.75	7.00	7.25	6.75	7.00	7.25		
Width	mm	3220	3220	3220	3311	3311	3311		
	ft/in	10'6"	10'6"	10'6"	10'10"	10'10"	10'10"		
16† Dump Clearance at Maximum Lift	mm	3457	3439	3425	3295	3267	3245		
and 45° Discharge	ft/in	11'4"	11'3"	11'2"	10'9"	10'8"	10'7"		
17† Reach at Maximum Lift and	mm	1274	1292	1306	1462	1490	1511		
45° Discharge	ft/in	4'2"	4'2"	4'3"	4'9"	4'10"	4'11"		
Reach at Level Lift Arm and	mm	3255	3280	3300	3502	3542	3572		
Bucket Level	ft/in	10'8"	10'9"	10'9"	11'5"	11'7"	11'8"		
A† Digging Depth	mm	93	93	93	68	68	68		
	in	3.6"	3.6"	3.6"	2.6"	2.6"	2.6"		
12† Overall Length	mm	9575	9600	9620	9810	9850	9880		
	ft/in	31'5"	31'6"	31'7"	32'3"	32'4"	32'5"		
B† Overall Height with Bucket at	mm	6541	6528	6627	6527	6567	6598		
Maximum Lift	ft/in	21'6"	21'5"	21'9"	21'5"	21'7"	21'8"		
Loader Clearance Circle Radius	mm	7761	7768	7774	7870	7882	7892		
with Bucket at Carry Position	ft/in	25'6"	25'6"	25'7"	25'10"	25'11"	25'11"		
Static Tipping Load, Straight	kg	16 186	16 365	16 359	16 514	16 436	16 387		
(With tire deflection)	lb	35,676	36,069	36,057	36,398	36,226	36,118		
Static Tipping Load, Straight	kg	17 162	17 364	17 373	17 525	17 455	17 412		
(No tire deflection)	lb	37,826	38,271	38,291	38,627	38,471	38,376		
Static Tipping Load,	kg	14 004	14 160	14 147	14 288	14 209	14 159		
Articulated (With tire deflection)	lb	30,866	31,209	31,181	31,490	31,318	31,208		
Static Tipping Load, Articulated	kg	14 996	15 174	15 176	15 314	15 243	15 199		
(No tire deflection)	lb	33,053	33,445	33,449	33,753	33,596	33,500		
Breakout Force(§)	kN	192	189	186	200	194	190		
	lbf	43,209	42,522	41,850	45,111	43,735	42,761		
Operating Weight*	kg	25 475	25 458	25 513	25 478	25 546	25 590		
- 5 5	lb	56,147	56,109	56,230	56,152	56,303	56,400		

<sup>\*</sup> Static tipping loads and operating weights shown are based on a machine configuration with Bridgestone 26.5R25 VJT L3 radial tires, full fluids, operator, standard counterweight, ride control, cold start, roading fenders, Product Link, manual diff lock/open axles (front and rear), power train guard, secondary steering and sound suppression.

<sup>†</sup> Illustration shown with Dimension charts.

<sup>\*\*\*</sup>Rock bucket specifications are given on Bridgestone 26.5R25 VSDL L5 radial tires.

<sup>(§)</sup> Measured 100 mm (4") behind tip of cutting edge with bucket hinge pin as pivot point in accordance with ISO 14397-2:2007.

<sup>(</sup>With tire deflection) Full compliance to ISO 14397-1:2007 Sections 1 thru 6, which requires 2% verification between calculations and testing.

<sup>(</sup>No tire deflection) Compliance to ISO 14397-1:2007 Sections 1 thru 5.

Other buckets are available and offerings vary by region. Consult your local Cat dealer for further details.

Linkage	High Lift Linkage							
Bucket Type			Flat Floor – Pin-On – Abrasion Narrow		Flat Floor – Pin-On – Light Material			
Edge Type		Bolt-On Cutting Edges	Teeth and Segments	Tips	Bolt-On Cutting Edges			
Capacity – Rated	m <sup>3</sup>	4.80	4.80	4.60	10.00			
	yd³	6.25	6.25	6.00	13.00			
Capacity - Rated at 110% Fill Factor	$m^3$	5.30	5.30	5.10	10.90			
	$yd^3$	7.00	7.00	6.75	14.25			
Width	mm	2995	3050	3050	3943			
	ft/in	9'9"	10'0"	10'0"	12'11"			
6† Dump Clearance at Maximum Lift	mm	3362	3199	3199	3153			
and 45° Discharge	ft/in	11'0"	10'5"	10'5"	10'4"			
7† Reach at Maximum Lift and	mm	1362	1490	1490	1548			
45° Discharge	ft/in	4'5"	4'10"	4'10"	5'0"			
Reach at Level Lift Arm and	mm	3384	3590	3590	3663			
Bucket Level	ft/in	11'1"	11'9"	11'9"	12'0"			
A† Digging Depth	mm	98	93	63	114			
	in	3.8"	3.6"	2.5"	4.5"			
2† Overall Length	mm	9707	9930	9930	9997			
	ft/in	31'11"	32'7"	32'7"	32'10"			
B† Overall Height with Bucket at	mm	6672	6672	6672	7026			
Maximum Lift	ft/in	21'11"	21'11"	21'11"	23'1"			
Loader Clearance Circle Radius	mm	7702	7801	7801	8213			
with Bucket at Carry Position	ft/in	25'4"	25'8"	25'8"	27'0"			
Static Tipping Load, Straight	kg	16 540	16 255	16 541	17 000			
(With tire deflection)	lb	36,455	35,826	36,457	37,469			
Static Tipping Load, Straight	kg	17 555	17 265	17 560	18 146			
(No tire deflection)	lb	38,692	38,053	38,702	39,994			
Static Tipping Load,	kg	14 349	14 063	14 337	14 767			
Articulated (With tire deflection)	lb	31,625	30,996	31,599	32,547			
Static Tipping Load, Articulated	kg	15 380	15 089	15 371	15 924			
(No tire deflection)	lb	33,898	33,258	33,878	35,097			
Breakout Force(§)	kN	176	173	183	148			
\U/	lbf	39,713	38,881	41,245	33,358			
Operating Weight*	kg	25 211	25 383	25 237	24 984			
- L	lb	55,565	55,944	55,622	55,064			

<sup>\*</sup> Static tipping loads and operating weights shown are based on a machine configuration with Bridgestone 26.5R25 VJT L3 radial tires, full fluids, operator, standard counterweight, ride control, cold start, roading fenders, Product Link, manual diff lock/open axles (front and rear), power train guard, secondary steering and sound suppression.

<sup>†</sup> Illustration shown with Dimension charts.

<sup>\*\*\*</sup>Rock bucket specifications are given on Bridgestone 26.5R25 VSDL L5 radial tires.

<sup>(§)</sup> Measured 100 mm (4") behind tip of cutting edge with bucket hinge pin as pivot point in accordance with ISO 14397-2:2007.

<sup>(</sup>With tire deflection) Full compliance to ISO 14397-1:2007 Sections 1 thru 6, which requires 2% verification between calculations and testing.

<sup>(</sup>No tire deflection) Compliance to ISO 14397-1:2007 Sections 1 thru 5.

Other buckets are available and offerings vary by region. Consult your local Cat dealer for further details.

### **Operating Specifications – Buckets (continued)**

Linkage				High Lift	Linkage		
Bucket Type			FI	at Floor – Ho	ok-On – Fusio	on	
Edge Type		Bolt-On Cutting Edges	Teeth and Segments	Tips	Bolt-On Cutting Edges	Teeth and Segments	Tips
Capacity – Rated	m <sup>3</sup>	4.40	4.40	4.20	4.60	4.60	4.40
	yd³	5.75	5.75	5.50	6.00	6.00	5.75
Capacity - Rated at 110% Fill Factor	$m^3$	4.80	4.80	4.60	5.10	5.10	4.80
	$yd^3$	6.25	6.25	6.00	6.75	6.75	6.25
Width	mm	3220	3271	3271	3220	3271	3271
	ft/in	10'6"	10'8"	10'8"	10'6"	10'8"	10'8"
6† Dump Clearance at Maximum Lift	mm	3436	3273	3273	3410	3247	3247
and 45° Discharge	ft/in	11'3"	10'8"	10'8"	11'2"	10'7"	10'7"
7† Reach at Maximum Lift and	mm	1296	1423	1423	1321	1448	1448
45° Discharge	ft/in	4'3"	4'8"	4'8"	4'4"	4'9"	4'9"
Reach at Level Lift Arm and	mm	3285	3490	3490	3321	3526	3526
Bucket Level	ft/in	10'9"	11'5"	11'5"	10'10"	11'6"	11'6"
A† Digging Depth	mm	93	93	63	93	93	63
	in	3.6"	3.6"	2.5"	3.6"	3.6"	2.5"
12† Overall Length	mm	9605	9826	9826	9641	9862	9862
	ft/in	31'7"	32'3"	32'3"	31'8"	32'5"	32'5"
B† Overall Height with Bucket at	mm	6537	6537	6537	6540	6540	6540
Maximum Lift	ft/in	21'6"	21'6"	21'6"	21'6"	21'6"	21'6"
Loader Clearance Circle Radius	mm	7789	7889	7889	7801	7901	7901
with Bucket at Carry Position	ft/in	25'7"	25'11"	25'11"	25'8"	26'0"	26'0"
Static Tipping Load, Straight	kg	16 234	16 058	16 367	16 398	16 220	16 534
(With tire deflection)	lb	35,779	35,392	36,075	36,142	35,750	36,442
Static Tipping Load, Straight	kg	17 215	17 037	17 356	17 398	17 218	17 541
(No tire deflection)	lb	37,943	37,551	38,253	38,346	37,949	38,660
Static Tipping Load,	kg	14 065	13 889	14 185	14 211	14 033	14 334
Articulated (With tire deflection)	lb	30,999	30,611	31,265	31,323	30,930	31,592
Static Tipping Load, Articulated	kg	15 063	14 885	15 190	15 227	15 046	15 356
(No tire deflection)	lb	33,199	32,807	33,479	33,561	33,163	33,845
Breakout Force(§)	kN	189	187	199	186	183	195
	lbf	42,647	42,079	44,869	41,848	41,286	43,972
Operating Weight*	kg	25 421	25 559	25 396	25 403	25 541	25 378
	lb	56,027	56,331	55,971	55,988	56,292	55,932

<sup>\*</sup>Static tipping loads and operating weights shown are based on a machine configuration with Bridgestone 26.5R25 VJT L3 radial tires, full fluids, operator, standard counterweight, ride control, cold start, roading fenders, Product Link, manual diff lock/open axles (front and rear), power train guard, secondary steering and sound suppression.

(No tire deflection) Compliance to ISO 14397-1:2007 Sections 1 thru 5.

<sup>†</sup> Illustration shown with Dimension charts.

<sup>\*\*\*</sup>Rock bucket specifications are given on Bridgestone 26.5R25 VSDL L5 radial tires.

<sup>(§)</sup> Measured 100 mm (4") behind tip of cutting edge with bucket hinge pin as pivot point in accordance with ISO 14397-2:2007.

 $<sup>(</sup>With tire \ deflection) \ Full \ compliance \ to \ ISO \ 14397-1:2007 \ Sections \ 1 \ thru \ 6, which \ requires \ 2\% \ verification \ between \ calculations \ and \ testing.$ 

Linkage				High Lift	Linkage		
Bucket Type			FI	at Floor – Ho	ok-On – Fusio	on	
Edge Type		Bolt-On Cutting Edges	Teeth and Segments	Tips	Bolt-On Cutting Edges	Teeth and Segments	Tips
Capacity – Rated	m <sup>3</sup>	4.80	4.80	4.60	5.20	5.20	5.00
	yd³	6.25	6.25	6.00	6.75	6.75	6.50
Capacity - Rated at 110% Fill Factor	$m^3$	5.30	5.30	5.10	5.70	5.70	5.50
	$yd^3$	7.00	7.00	6.75	7.50	7.50	7.25
Width	mm	3220	3271	3271	3220	3271	3271
	ft/in	10'6"	10'8"	10'8"	10'6"	10'8"	10'8"
16† Dump Clearance at Maximum Lift	mm	3389	3226	3226	3340	3177	3177
and 45° Discharge	ft/in	11'1"	10'7"	10'7"	10'11"	10'5"	10'5"
17† Reach at Maximum Lift and	mm	1342	1469	1469	1392	1519	1519
45° Discharge	ft/in	4'4"	4'9"	4'9"	4'6"	4'11"	4'11"
Reach at Level Lift Arm and	mm	3351	3556	3556	3421	3626	3626
Bucket Level	ft/in	10'11"	11'8"	11'8"	11'2"	11'10"	11'10"
A† Digging Depth	mm	93	93	63	93	93	63
	in	3.6"	3.6"	2.5"	3.6"	3.6"	2.5"
12† Overall Length	mm	9671	9892	9892	9741	9962	9962
	ft/in	31'9"	32'6"	32'6"	32'0"	32'9"	32'9"
<b>B</b> † Overall Height with Bucket at	mm	6571	6571	6571	6643	6643	6643
Maximum Lift	ft/in	21'7"	21'7"	21'7"	21'10"	21'10"	21'10"
Loader Clearance Circle Radius	mm	7811	7911	7911	7834	7935	7935
with Bucket at Carry Position	ft/in	25'8"	26'0"	26'0"	25'9"	26'1"	26'1"
Static Tipping Load, Straight	kg	16 360	16 182	16 495	16 265	16 085	16 398
(With tire deflection)	lb	36,059	35,665	36,356	35,849	35,451	36,142
Static Tipping Load, Straight	kg	17 366	17 185	17 507	17 283	17 101	17 423
(No tire deflection)	lb	38,275	37,875	38,586	38,093	37,690	38,401
Static Tipping Load,	kg	14 173	13 994	14 294	14 077	13 896	14 196
Articulated (With tire deflection)	lb	31,238	30,843	31,505	31,025	30,627	31,289
Static Tipping Load, Articulated	kg	15 194	15 013	15 322	15 110	14 927	15 236
(No tire deflection)	lb	33,488	33,088	33,770	33,303	32,900	33,582
Breakout Force(§)	kN	182	179	191	173	171	182
	lbf	40,979	40,422	43,014	39,059	38,512	40,904
Operating Weight*	kg	25 438	25 576	25 412	25 527	25 665	25 501
	lb	56,064	56,368	56,008	56,260	56,564	56,204

<sup>\*</sup>Static tipping loads and operating weights shown are based on a machine configuration with Bridgestone 26.5R25 VJT L3 radial tires, full fluids, operator, standard counterweight, ride control, cold start, roading fenders, Product Link, manual diff lock/open axles (front and rear), power train guard, secondary steering and sound suppression.

<sup>†</sup> Illustration shown with Dimension charts.

<sup>\*\*\*</sup>Rock bucket specifications are given on Bridgestone 26.5R25 VSDL L5 radial tires.

<sup>(§)</sup> Measured 100 mm (4") behind tip of cutting edge with bucket hinge pin as pivot point in accordance with ISO 14397-2:2007.

<sup>(</sup>With tire deflection) Full compliance to ISO 14397-1:2007 Sections 1 thru 6, which requires 2% verification between calculations and testing.

<sup>(</sup>No tire deflection) Compliance to ISO 14397-1:2007 Sections 1 thru 5.

Other buckets are available and offerings vary by region. Consult your local Cat dealer for further details.

Linkage		High Lift Linkage					
Bucket Type		Flat Floor – Hook-On – Volvo Large					
Edge Type		Bolt-On Cutting Edges	Bolt-On Cutting Edges	Bolt-On Cutting Edges			
Capacity – Rated	$m^3$	4.20	4.60	4.80			
	$yd^3$	5.50	6.00	6.25			
Capacity – Rated at 110% Fill Factor	$m^3$	4.60	5.10	5.30			
	$yd^3$	6.00	6.75	7.00			
Width	mm	3220	3220	3230			
	ft/in	10'6"	10'6"	10'7"			
16† Dump Clearance at Maximum Lift	mm	3358	3301	3230			
and 45° Discharge	ft/in	11'0"	10'9"	10'7"			
17† Reach at Maximum Lift and	mm	1382	1439	1506			
45° Discharge	ft/in	4'6"	4'8"	4'11"			
Reach at Level Lift Arm and	mm	3401	3481	3579			
Bucket Level	ft/in	11'1"	11'5"	11'8"			
A† Digging Depth	mm	87	87	90			
	in	3.4"	3.4"	3.5"			
12† Overall Length	mm	9717	9797	9897			
	ft/in	31'11"	32'2"	32'6"			
B† Overall Height with Bucket at	mm	6612	6693	6779			
Maximum Lift	ft/in	21'9"	22'0"	22'3"			
Loader Clearance Circle Radius	mm	7811	7837	7861			
with Bucket at Carry Position	ft/in	25'8"	25'9"	25'10"			
Static Tipping Load, Straight	kg	15 488	15 361	15 184			
(With tire deflection)	1b	34,137	33,857	33,466			
Static Tipping Load, Straight	kg	16 438	16 322	16 170			
(No tire deflection)	1b	36,231	35,973	35,639			
Static Tipping Load,	kg	13 388	13 264	13 084			
Articulated (With tire deflection)	1b	29,509	29,234	28,837			
Static Tipping Load, Articulated	kg	14 356	14 241	14 086			
(No tire deflection)	1b	31,642	31,388	31,046			
Breakout Force(§)	kN	177	168	154			
	lbf	39,859	37,781	34,606			
Operating Weight*	kg	25 583	25 676	25 849			
	lb	56,385	56,590	56,971			

<sup>\*</sup>Static tipping loads and operating weights shown are based on a machine configuration with Bridgestone 26.5R25 VJT L3 radial tires, full fluids, operator, standard counterweight, ride control, cold start, roading fenders, Product Link, manual diff lock/open axles (front and rear), power train guard, secondary steering and sound suppression.

<sup>†</sup> Illustration shown with Dimension charts.

<sup>\*\*\*</sup>Rock bucket specifications are given on Bridgestone 26.5R25 VSDL L5 radial tires.

<sup>(§)</sup> Measured 100 mm (4") behind tip of cutting edge with bucket hinge pin as pivot point in accordance with ISO 14397-2:2007.

<sup>(</sup>With tire deflection) Full compliance to ISO 14397-1:2007 Sections 1 thru 6, which requires 2% verification between calculations and testing.

<sup>(</sup>No tire deflection) Compliance to ISO 14397-1:2007 Sections 1 thru 5.

Other buckets are available and offerings vary by region. Consult your local Cat dealer for further details.

### **Operating Specifications – Buckets (continued)**

Linkage						
Bucket Type			Roo	ck, Spade – Pin	-On	
Edge Type		Bolt-On Cutting Edges	Bolt-On Cutting Edges	Teeth and Segments	Teeth and Segments	Tips
Capacity – Rated	$m^3$	2.80	3.20	3.40	4.00	3.80
	yd³	3.75	4.25	4.50	5.25	5.00
Capacity – Rated at 110% Fill Factor	m <sup>3</sup>	3.10	3.50	3.70	4.40	4.20
	$yd^3$	4.00	4.50	4.75	5.75	5.50
Width	mm	3288	3288	3286	3255	3255
	ft/in	10'9"	10'9"	10'9"	10'8"	10'8"
16† Dump Clearance at Maximum Lift	mm	3834	3719	3545	3313	3313
and 45° Discharge	ft/in	12'6"	12'2"	11'7"	10'10"	10'10"
17† Reach at Maximum Lift and	mm	1319	1329	1513	1636	1636
45° Discharge	ft/in	4'3"	4'4"	4'11"	5'4"	5'4"
Reach at Level Lift Arm and	mm	3006	3100	3351	3615	3615
Bucket Level	ft/in	9'10"	10'2"	10'11"	11'10"	11'10"
A† Digging Depth	mm	56	56	61	61	21
	in	2.2"	2.2"	2.4"	2.4"	0.8"
12† Overall Length	mm	9327	9421	9693	9944	9944
	ft/in	30'8"	30'11"	31'10"	32'8"	32'8"
<b>B</b> † Overall Height with Bucket at	mm	6410	6508	6382	6382	6382
Maximum Lift	ft/in	21'1"	21'5"	21'0"	21'0"	21'0"
Loader Clearance Circle Radius	mm	7725	7760	7840	7902	7902
with Bucket at Carry Position	ft/in	25'5"	25'6"	25'9"	26'0"	26'0"
Static Tipping Load, Straight	kg	17 526	17 276	17 555	17 111	17 460
(With tire deflection)	lb	38,629	38,077	38,692	37,714	38,482
Static Tipping Load, Straight	kg	18 540	18 304	18 583	18 135	18 488
(No tire deflection)	lb	40,863	40,342	40,959	39,970	40,749
Static Tipping Load,	kg	15 222	14 978	15 265	14 852	15 194
Articulated (With tire deflection)	lb	33,550	33,012	33,645	32,734	33,488
Static Tipping Load, Articulated	kg	16 255	16 024	16 312	15 894	16 241
(No tire deflection)	lb	35,826	35,317	35,951	35,030	35,795
Breakout Force(§)	kN	231	214	215	178	185
	lbf	52,110	48,152	48,420	39,993	41,572
Operating Weight*	kg	26 419	26 586	26 202	26 349	26 118
	lb	58,227	58,595	57,748	58,072	57,563

<sup>\*</sup> Static tipping loads and operating weights shown are based on a machine configuration with Bridgestone 26.5R25 VJT L3 radial tires, full fluids, operator, standard counterweight, ride control, cold start, roading fenders, Product Link, manual diff lock/open axles (front and rear), power train guard, secondary steering and sound suppression.

(With tire deflection) Full compliance to ISO 14397-1:2007 Sections 1 thru 6, which requires 2% verification between calculations and testing.

(No tire deflection) Compliance to ISO 14397-1:2007 Sections 1 thru 5.

<sup>†</sup> Illustration shown with Dimension charts.

<sup>\*\*\*</sup>Rock bucket specifications are given on Bridgestone 26.5R25 VSDL L5 radial tires.

<sup>(§)</sup> Measured 100 mm (4") behind tip of cutting edge with bucket hinge pin as pivot point in accordance with ISO 14397-2:2007.

### **Operating Specifications – Buckets (continued)**

Linkage High Lift Linkage							
Bucket Type	Rock, Spade – Hook-On – Fusion						
Edge Type		Teeth and Segments	Tips	Tips			
Capacity – Rated	m <sup>3</sup>	3.40	3.65	3.45	4.00		
	$yd^3$	4.50	4.75	4.50	5.25		
Capacity – Rated at 110% Fill Factor	$m^3$	3.70	4.00	3.80	4.40		
	$yd^3$	4.75	5.25	5.00	5.75		
Width	mm	3286	3258	3258	3258		
	ft/in	10'9"	10'8"	10'8"	10'8"		
16† Dump Clearance at Maximum Lift	mm	3526	3537	3537	3424		
and 45° Discharge	ft/in	11'6"	11'7"	11'7"	11'2"		
17† Reach at Maximum Lift and	mm	1553	1593	1593	1630		
45° Discharge	ft/in	5'1"	5'2"	5'2"	5'4"		
Reach at Level Lift Arm and	mm	3395	3418	3418	3528		
Bucket Level	ft/in	11'1"	11'2"	11'2"	11'6"		
A† Digging Depth	mm	53	53	13	13		
	in	2.1"	2.1"	0.5"	0.5"		
12† Overall Length	mm	9731	9742	9742	9851		
	ft/in	32'0"	32'0"	32'0"	32'4"		
<b>B</b> † Overall Height with Bucket at	mm	6188	6354	6354	6463		
Maximum Lift	ft/in	20'4"	20'11"	20'11"	21'3"		
Loader Clearance Circle Radius	mm	7872	7860	7860	7897		
with Bucket at Carry Position	ft/in	25'10"	25'10"	25'10"	25'11"		
Static Tipping Load, Straight	kg	17 208	17 330	17 738	17 612		
(With tire deflection)	lb	37,928	38,196	39,094	38,818		
Static Tipping Load, Straight	kg	18 242	18 378	18 802	18 702		
(No tire deflection)	lb	40,206	40,505	41,440	41,221		
Static Tipping Load,	kg	14 921	15 040	15 432	15 303		
Articulated (With tire deflection)	lb	32,886	33,150	34,013	33,729		
Static Tipping Load, Articulated	kg	15 973	16 106	16 513	16 409		
(No tire deflection)	lb	35,204	35,498	36,396	36,166		
Breakout Force(§)	kN	209	206	214	197		
	lbf	47,009	46,315	48,249	44,391		
Operating Weight*	kg	26 571	26 472	26 247	26 371		
	lb	58,561	58,343	57,847	58,121		

<sup>\*</sup> Static tipping loads and operating weights shown are based on a machine configuration with Bridgestone 26.5R25 VJT L3 radial tires, full fluids, operator, standard counterweight, ride control, cold start, roading fenders, Product Link, manual diff lock/open axles (front and rear), power train guard, secondary steering and sound suppression.

(With tire deflection) Full compliance to ISO 14397-1:2007 Sections 1 thru 6, which requires 2% verification between calculations and testing.

(No tire deflection) Compliance to ISO 14397-1:2007 Sections 1 thru 5.

<sup>†</sup> Illustration shown with Dimension charts.

<sup>\*\*\*</sup>Rock bucket specifications are given on Bridgestone 26.5R25 VSDL L5 radial tires.

<sup>(§)</sup> Measured 100 mm (4") behind tip of cutting edge with bucket hinge pin as pivot point in accordance with ISO 14397-2:2007.

Linkage		High Lift Linkage					
Bucket Type		High Dump — Pin-On					
Edge Type		Bolt-On Cutting Edges	Bolt-On Cutting Edges	Bolt-On Cutting Edges			
Capacity – Rated	m <sup>3</sup>	7.60	9.20	11.10			
	$yd^3$	10.00	12.00	14.50			
Capacity – Rated at 110% Fill Factor	m <sup>3</sup>	8.40	10.10	12.20			
	$yd^3$	11.00	13.25	16.00			
Width	mm	3350	3656	3656			
	ft/in	10'11"	11'11"	11'11"			
16† Dump Clearance at Maximum Lift	mm	2980	2924	2768			
and 45° Discharge	ft/in	9'9"	9'7"	9'1"			
17† Reach at Maximum Lift and	mm	1751	1808	1963			
45° Discharge	ft/in	5'8"	5'11"	6'5"			
Reach at Level Lift Arm and	mm	3929	4009	4229			
Bucket Level	ft/in	12'10"	13'1"	13'10"			
A† Digging Depth	mm	63	63	63			
	in	2.5"	2.5"	2.5"			
12† Overall Length	mm	10 249	10 329	10 549			
	ft/in	33'8"	33'11"	34'8"			
<b>B</b> † Overall Height with Bucket at	mm	6949	7031	7254			
Maximum Lift	ft/in	22'10"	23'1"	23'10"			
Loader Clearance Circle Radius	mm	8063	8223	8300			
with Bucket at Carry Position	ft/in	26'6"	27'0"	27'3"			
Static Tipping Load, Straight	kg	15 128	14 881	14 596			
(With tire deflection)	lb	33,343	32,798	32,170			
Static Tipping Load, Straight	kg	16 197	15 959	15 701			
(No tire deflection)	1b	35,699	35,173	34,605			
Static Tipping Load,	kg	12 995	12 749	12 468			
Articulated (With tire deflection)	lb	28,641	28,099	27,480			
Static Tipping Load, Articulated	kg	14 078	13 840	13 586			
(No tire deflection)	lb	31,027	30,504	29,944			
Breakout Force(§)	kN	131	125	111			
	lbf	29,570	28,104	25,006			
Operating Weight*	kg	26 014	26 230	26 437			
	lb	57,335	57,811	58,267			

<sup>\*</sup> Static tipping loads and operating weights shown are based on a machine configuration with Bridgestone 26.5R25 VJT L3 radial tires, full fluids, operator, standard counterweight, ride control, cold start, roading fenders, Product Link, manual diff lock/open axles (front and rear), power train guard, secondary steering and sound suppression.

<sup>†</sup> Illustration shown with Dimension charts.

<sup>\*\*\*</sup> Rock bucket specifications are given on Bridgestone 26.5R25 VSDL L5 radial tires.

<sup>(§)</sup> Measured 100 mm (4") behind tip of cutting edge with bucket hinge pin as pivot point in accordance with ISO 14397-2:2007.

<sup>(</sup>With tire deflection) Full compliance to ISO 14397-1:2007 Sections 1 thru 6, which requires 2% verification between calculations and testing.

<sup>(</sup>No tire deflection) Compliance to ISO 14397-1:2007 Sections 1 thru 5.

Other buckets are available and offerings vary by region. Consult your local Cat dealer for further details.

Linkage	High Lift	Linkage							
Bucket Type			High Dump – H	High Dump – Hook-On – Fusion					
Edge Type		Bolt-On Cutting Edges	Bolt-On Cutting Edges	Bolt-On Cutting Edges	Bolt-On Cutting Edges				
Capacity – Rated	$m^3$	5.35	7.60	9.20	11.10				
	$yd^3$	7.00	10.00	12.00	14.50				
Capacity – Rated at 110% Fill Factor	m <sup>3</sup>	5.90	8.40	10.10	12.20				
	$yd^3$	7.75	11.00	13.25	16.00				
Width	mm	3059	3350	3656	3656				
	ft/in	10'0"	10'11"	11'11"	11'11"				
16† Dump Clearance at Maximum Lift	mm	3155	2966	2910	2754				
and 45° Discharge	ft/in	10'4"	9'8"	9'6"	9'0"				
17† Reach at Maximum Lift and	mm	1544	1765	1822	1977				
45° Discharge	ft/in	5'0"	5'9"	5'11"	6'5"				
Reach at Level Lift Arm and	mm	3659	3949	4029	4249				
Bucket Level	ft/in	12'0"	12'11"	13'2"	13'11"				
A† Digging Depth	mm	116	63	63	63				
	in	4.5"	2.5"	2.5"	2.5"				
12† Overall Length	mm	9994	10 269	10 349	10 569				
	ft/in	32'10"	33'9"	34'0"	34'9"				
<b>B</b> † Overall Height with Bucket at	mm	6748	6961	7043	7267				
Maximum Lift	ft/in	22'2"	22'11"	23'2"	23'11"				
Loader Clearance Circle Radius	mm	7853	8071	8232	8310				
with Bucket at Carry Position	ft/in	25'10"	26'6"	27'1"	27'4"				
Static Tipping Load, Straight	kg	15 357	14 674	14 426	14 144				
(With tire deflection)	1b	33,847	32,343	31,795	31,173				
Static Tipping Load, Straight	kg	16 370	15 732	15 492	15 236				
(No tire deflection)	lb	36,080	34,675	34,144	33,581				
Static Tipping Load,	kg	13 216	12 548	12 301	12 023				
Articulated (With tire deflection)	1b	29,129	27,656	27,111	26,500				
Static Tipping Load, Articulated	kg	14 244	13 619	13 380	13 128				
(No tire deflection)	1b	31,394	30,018	29,490	28,934				
Breakout Force(§)	kN	147	130	123	110				
	lbf	33,087	29,224	27,779	24,732				
Operating Weight*	kg	25 912	26 493	26 709	26 916				
	lb	57,109	58,390	58,866	59,322				

<sup>\*</sup>Static tipping loads and operating weights shown are based on a machine configuration with Bridgestone 26.5R25 VJT L3 radial tires, full fluids, operator, standard counterweight, ride control, cold start, roading fenders, Product Link, manual diff lock/open axles (front and rear), power train guard, secondary steering and sound suppression.

<sup>†</sup> Illustration shown with Dimension charts.

<sup>\*\*\*</sup>Rock bucket specifications are given on Bridgestone 26.5R25 VSDL L5 radial tires.

<sup>(§)</sup> Measured 100 mm (4") behind tip of cutting edge with bucket hinge pin as pivot point in accordance with ISO 14397-2:2007.

<sup>(</sup>With tire deflection) Full compliance to ISO 14397-1:2007 Sections 1 thru 6, which requires 2% verification between calculations and testing.

<sup>(</sup>No tire deflection) Compliance to ISO 14397-1:2007 Sections 1 thru 5.

Other buckets are available and offerings vary by region. Consult your local Cat dealer for further details.

### **Operating Specifications – Buckets (continued)**

Linkage				High Lift Linkage		
Bucket Type			High	Dump – Hook-On -	- SW	
Edge Type		Bolt-On Cutting Edges				
Capacity – Rated	$m^3$	7.60	7.60	9.20	11.10	11.10
	yd³	10.00	10.00	12.00	14.50	14.50
Capacity – Rated at 110% Fill Factor	$m^3$	8.40	8.40	10.10	12.20	12.20
	$yd^3$	11.00	11.00	13.25	16.00	16.00
Width	mm	3350	3350	3656	3656	3656
	ft/in	10'11"	10'11"	11'11"	11'11"	11'11"
16† Dump Clearance at Maximum Lift	mm	2935	2935	2878	2722	2722
and 45° Discharge	ft/in	9'7"	9'7"	9'5"	8'11"	8'11"
17† Reach at Maximum Lift and	mm	1797	1797	1854	2009	2009
45° Discharge	ft/in	5'10"	5'10"	6'0"	6'7"	6'7"
Reach at Level Lift Arm and	mm	3994	3994	4074	4294	4294
Bucket Level	ft/in	13'1"	13'1"	13'4"	14'1"	14'1"
A† Digging Depth	mm	63	63	63	63	63
	in	2.5"	2.5"	2.5"	2.5"	2.5"
12† Overall Length	mm	10 314	10 314	10 394	10 614	10 614
	ft/in	33'11"	33'11"	34'2"	34'10"	34'10"
<b>B</b> † Overall Height with Bucket at	mm	6994	6994	7076	7300	7300
Maximum Lift	ft/in	23'0"	23'0"	23'3"	24'0"	24'0"
Loader Clearance Circle Radius	mm	8051	8051	8210	8283	8283
with Bucket at Carry Position	ft/in	26'5"	26'5"	27'0"	27'3"	27'3"
Static Tipping Load, Straight	kg	14 554	14 580	14 308	14 026	14 052
(With tire deflection)	lb	32,077	32,135	31,535	30,913	30,971
Static Tipping Load, Straight	kg	15 608	15 635	15 370	15 113	15 141
(No tire deflection)	lb	34,400	34,460	33,876	33,311	33,370
Static Tipping Load,	kg	12 442	12 469	12 197	11 920	11 946
Articulated (With tire deflection)	lb	27,423	27,481	26,883	26,272	26,330
Static Tipping Load, Articulated	kg	13 510	13 537	13 273	13 020	13 047
(No tire deflection)	lb	29,776	29,836	29,254	28,696	28,756
Breakout Force(§)	kN	126	126	120	107	107
	lbf	28,452	28,452	27,057	24,123	24,122
Operating Weight*	kg	26 480	26 448	26 696	26 903	26 871
	lb	58,362	58,291	58,838	59,294	59,223

<sup>\*</sup>Static tipping loads and operating weights shown are based on a machine configuration with Bridgestone 26.5R25 VJT L3 radial tires, full fluids, operator, standard counterweight, ride control, cold start, roading fenders, Product Link, manual diff lock/open axles (front and rear), power train guard, secondary steering and sound suppression.

(With tire deflection) Full compliance to ISO 14397-1:2007 Sections 1 thru 6, which requires 2% verification between calculations and testing.

(No tire deflection) Compliance to ISO 14397-1:2007 Sections 1 thru 5.

<sup>†</sup> Illustration shown with Dimension charts.

<sup>\*\*\*</sup>Rock bucket specifications are given on Bridgestone 26.5R25 VSDL L5 radial tires.

<sup>(§)</sup> Measured 100 mm (4") behind tip of cutting edge with bucket hinge pin as pivot point in accordance with ISO 14397-2:2007.

### **Operating Specifications – Buckets (continued)**

Linkage	High Lift Linkage								
Bucket Type			High Dump – Hook-On – Volvo Large						
Edge Type		Bolt-On Cutting Edges	Bolt-On Cutting Edges	Bolt-On Cutting Edges	Bolt-On Cutting Edges	Bolt-On Cutting Edges	Bolt-On Cutting Edges		
Capacity – Rated	$m^3$	7.60	7.60	9.20	9.20	11.10	11.10		
	yd³	10.00	10.00	12.00	12.00	14.50	14.50		
Capacity - Rated at 110% Fill Factor	$m^3$	8.40	8.40	10.10	10.10	12.20	12.20		
	yd³	11.00	11.00	13.25	13.25	16.00	16.00		
Width	mm	3350	3350	3656	3656	3656	3656		
	ft/in	10'11"	10'11"	11'11"	11'11"	11'11"	11'11"		
16† Dump Clearance at Maximum Lift	mm	2893	2893	2836	2836	2681	2681		
and 45° Discharge	ft/in	9'5"	9'5"	9'3"	9'3"	8'9"	8'9"		
17† Reach at Maximum Lift and	mm	1857	1857	1913	1913	2069	2069		
45° Discharge	ft/in	6'1"	6'1"	6'3"	6'3"	6'9"	6'9"		
Reach at Level Lift Arm and	mm	4 066	4 066	4146	4146	4366	4366		
Bucket Level	ft/in	13'4"	13'4"	13'7"	13'7"	14'3"	14'3"		
A† Digging Depth	mm	50	50	50	50	50	50		
	in	1.9"	1.9"	1.9"	1.9"	1.9"	1.9"		
12† Overall Length	mm	10 377	10 377	10 457	10 457	10 677	10 677		
	ft/in	34'1"	34'1"	34'4"	34'4"	35'1"	35'1"		
<b>B</b> † Overall Height with Bucket at	mm	7050	7050	7132	7132	7356	7356		
Maximum Lift	ft/in	23'2"	23'2"	23'5"	23'5"	24'2"	24'2"		
Loader Clearance Circle Radius	mm	8094	8094	8255	8255	8334	8334		
with Bucket at Carry Position	ft/in	26'7"	26'7"	27'1"	27'1"	27'5"	27'5"		
Static Tipping Load, Straight	kg	14 041	14 043	13 789	13 791	13 494	13 496		
(With tire deflection)	lb	30,947	30,952	30,392	30,397	29,741	29,745		
Static Tipping Load, Straight	kg	15 065	15 067	14 819	14 821	14 545	14 547		
(No tire deflection)	lb	33,204	33,208	32,662	32,667	32,057	32,061		
Static Tipping Load,	kg	11 973	11 975	11 724	11 726	11 434	11 437		
Articulated (With tire deflection)	lb	26,389	26,394	25,839	25,844	25,202	25,207		
Static Tipping Load, Articulated	kg	13 012	13 014	12 768	12 770	12 499	12 501		
(No tire deflection)	1b	28,678	28,683	28,141	28,146	27,548	27,553		
Breakout Force(§)	kN	123	123	117	117	105	105		
	lbf	27,808	27,809	26,465	26,465	23,653	23,654		
Operating Weight*	kg	26 658	26 656	26 873	26 871	27 081	27 079		
	lb	58,754	58,748	59,228	59,222	59,686	59,681		

<sup>\*</sup> Static tipping loads and operating weights shown are based on a machine configuration with Bridgestone 26.5R25 VJT L3 radial tires, full fluids, operator, standard counterweight, ride control, cold start, roading fenders, Product Link, manual diff lock/open axles (front and rear), power train guard, secondary steering and sound suppression.

(With tire deflection) Full compliance to ISO 14397-1:2007 Sections 1 thru 6, which requires 2% verification between calculations and testing.

(No tire deflection) Compliance to ISO 14397-1:2007 Sections 1 thru 5.

<sup>†</sup> Illustration shown with Dimension charts.

<sup>\*\*\*</sup>Rock bucket specifications are given on Bridgestone 26.5R25 VSDL L5 radial tires.

<sup>(§)</sup> Measured 100 mm (4") behind tip of cutting edge with bucket hinge pin as pivot point in accordance with ISO 14397-2:2007.

### **Operating Specifications – Buckets (continued)**

Linkage		High Lift Linkage							
Bucket Type		Multi-Purpose – Hook-On – Fusion			Multi-Purpose – Pin-On				
Edge Type		Bolt-On Cutting Edges	Teeth and Segments	Tips	Bolt-On Cutting Edges	Teeth and Segments	Tips		
Capacity – Rated	m <sup>3</sup>	3.06	3.06	2.86	3.07	3.07	2.87		
	$yd^3$	4.00	4.00	3.75	4.00	4.00	3.75		
Capacity – Rated at 110% Fill Factor	m <sup>3</sup>	3.40	3.40	3.10	3.40	3.40	3.20		
	$yd^3$	4.50	4.50	4.00	4.50	4.50	4.25		
Width	mm	3226	3301	3301	3226	3226	3226		
	ft/in	10'7"	10'9"	10'9"	10'7"	10'7"	10'7"		
16† Dump Clearance at Maximum Lift	mm	3874	3748	3748	3765	3636	3636		
and 45° Discharge	ft/in	12'8"	12'3"	12'3"	12'4"	11'11"	11'11"		
17† Reach at Maximum Lift and	mm	1393	1561	1561	1310	1484	1484		
45° Discharge	ft/in	4'6"	5'1"	5'1"	4'3"	4'10"	4'10"		
Reach at Level Lift Arm and	mm	3012	3220	3220	2991	3206	3206		
Bucket Level	ft/in	9'10"	10'6"	10'6"	9'9"	10'6"	10'6"		
A† Digging Depth	mm	87	82	52	227	227	192		
	in	3.4"	3.2"	2"	8.9"	8.9"	7.5"		
12† Overall Length	mm	9328	9554	9554	9395	9627	9627		
	ft/in	30'8"	31'5"	31'5"	30'10"	31'7"	31'7"		
<b>B</b> † Overall Height with Bucket at	mm	6200	6200	6200	6081	6081	6081		
Maximum Lift	ft/in	20'5"	20'5"	20'5"	20'0"	20'0"	20'0"		
Loader Clearance Circle Radius	mm	7704	7813	7813	7740	7813	7813		
with Bucket at Carry Position	ft/in	25'4"	25'8"	25'8"	25'5"	25'8"	25'8"		
Static Tipping Load, Straight	kg	15 873	15 701	15 983	15 634	15 432	16 039		
(With tire deflection)	1b	34,984	34,605	35,226	34,457	34,013	35,351		
Static Tipping Load, Straight	kg	16 816	16 641	16 932	16 497	16 293	16 911		
(No tire deflection)	lb	37,064	36,677	37,318	36,360	35,910	37,273		
Static Tipping Load,	kg	13 712	13 540	13 808	13 531	13 329	13 928		
Articulated (With tire deflection)	lb	30,222	29,843	30,434	29,823	29,378	30,697		
Static Tipping Load, Articulated	kg	14 673	14 497	14 774	14 414	14 210	14 819		
(No tire deflection)	lb	32,339	31,953	32,564	31,769	31,320	32,663		
Breakout Force(§)	kN	236	234	252	228	225	246		
	lbf	53,212	52,767	56,656	51,389	50,658	55,338		
Operating Weight*	kg	25 919	26 077	25 915	25 479	25 642	25 212		
	lb	57,125	57,474	57,117	56,155	56,514	55,567		

<sup>\*</sup> Static tipping loads and operating weights shown are based on a machine configuration with Bridgestone 26.5R25 VJT L3 radial tires, full fluids, operator, standard counterweight, ride control, cold start, roading fenders, Product Link, manual diff lock/open axles (front and rear), power train guard, secondary steering and sound suppression.

(With tire deflection) Full compliance to ISO 14397-1:2007 Sections 1 thru 6, which requires 2% verification between calculations and testing.

(No tire deflection) Compliance to ISO 14397-1:2007 Sections 1 thru 5.

<sup>†</sup> Illustration shown with Dimension charts.

<sup>\*\*\*</sup>Rock bucket specifications are given on Bridgestone 26.5R25 VSDL L5 radial tires.

<sup>(§)</sup> Measured 100 mm (4") behind tip of cutting edge with bucket hinge pin as pivot point in accordance with ISO 14397-2:2007.

### **Operating Specifications – Buckets (continued)**

Linkage	lkage High Lift Linkage							
Bucket Type		Coal – Hook-On – Fusion						
Edge Type		Bolt-On Cutting Edges	Teeth and Segments	Tips	Bolt-On Cutting Edges	Teeth and Segments	Tips	
Capacity – Rated	$m^3$	6.70	6.70	6.50	7.70	7.70	7.30	
	$yd^3$	8.75	8.75	8.50	10.00	10.00	9.50	
Capacity - Rated at 110% Fill Factor	$m^3$	7.40	7.40	7.20	8.50	8.50	8.00	
	$yd^3$	9.75	9.75	9.50	11.00	11.00	10.50	
Width	mm	3447	3520	3520	3447	3521	3521	
	ft/in	11'3"	11'6"	11'6"	11'3"	11'6"	11'6"	
16† Dump Clearance at Maximum Lift	mm	3262	3089	3089	3151	2980	2980	
and 45° Discharge	ft/in	10'8"	10'1"	10'1"	10'4"	9'9"	9'9"	
17† Reach at Maximum Lift and	mm	1453	1596	1596	1564	1705	1705	
45° Discharge	ft/in	4'9"	5'2"	5'2"	5'1"	5'7"	5'7"	
Reach at Level Lift Arm and	mm	3519	3743	3743	3676	3896	3896	
Bucket Level	ft/in	11'6"	12'3"	12'3"	12'0"	12'9"	12'9"	
A† Digging Depth	mm	105	95	68	105	95	68	
	in	4.1"	3.7"	2.7"	4.1"	3.7"	2.6"	
12† Overall Length	mm	9847	10 084	10 084	10 004	10 238	10 238	
	ft/in	32'4"	33'2"	33'2"	32'10"	33'8"	33'8"	
<b>B</b> † Overall Height with Bucket at	mm	6698	6700	6700	6851	6851	6851	
Maximum Lift	ft/in	22'0"	22'0"	22'0"	22'6"	22'6"	22'6"	
Loader Clearance Circle Radius	mm	7971	8086	8086	8023	8139	8139	
with Bucket at Carry Position	ft/in	26'2"	26'7"	26'7"	26'4"	26'9"	26'9"	
Static Tipping Load, Straight	kg	16 122	15 993	16 288	15 832	15 700	15 882	
(With tire deflection)	1b	35,534	35,250	35,898	34,894	34,602	35,004	
Static Tipping Load, Straight	kg	17 188	17 057	17 350	16 916	16 781	16 951	
(No tire deflection)	lb	37,882	37,594	38,241	37,282	36,986	37,360	
Static Tipping Load,	kg	13 911	13 782	14 069	13 629	13 496	13 687	
Articulated (With tire deflection)	lb	30,660	30,376	31,009	30,038	29,746	30,166	
Static Tipping Load, Articulated	kg	14 990	14 859	15 146	14 725	14 591	14 770	
(No tire deflection)	lb	33,039	32,750	33,382	32,455	32,159	32,553	
Breakout Force(§)	kN	160	159	169	144	144	152	
	lbf	35,951	35,940	38,109	32,536	32,469	34,313	
Operating Weight*	kg	25 715	25 811	25 636	25 903	26 000	25 825	
	lb	56,675	56,887	56,501	57,089	57,304	56,918	

<sup>\*</sup> Static tipping loads and operating weights shown are based on a machine configuration with Bridgestone 26.5R25 VJT L3 radial tires, full fluids, operator, standard counterweight, ride control, cold start, roading fenders, Product Link, manual diff lock/open axles (front and rear), power train guard, secondary steering and sound suppression.

<sup>†</sup> Illustration shown with Dimension charts.

<sup>\*\*\*</sup>Rock bucket specifications are given on Bridgestone 26.5R25 VSDL L5 radial tires.

<sup>(§)</sup> Measured 100 mm (4") behind tip of cutting edge with bucket hinge pin as pivot point in accordance with ISO 14397-2:2007.

<sup>(</sup>With tire deflection) Full compliance to ISO 14397-1:2007 Sections 1 thru 6, which requires 2% verification between calculations and testing.

<sup>(</sup>No tire deflection) Compliance to ISO 14397-1:2007 Sections 1 thru 5.

### **Operating Specifications – Buckets (continued)**

Linkage High Lift Linkage						
Bucket Type		Coal – Hook-On – Fusion	n Coal – Pin-On			
Edge Type		Bolt-On Cutting Edges	Bolt-On Cutting Edges	Bolt-On Cutting Edges		
Capacity – Rated	m <sup>3</sup>	7.10	7.10	7.10		
	$yd^3$	9.25	9.25	9.25		
Capacity – Rated at 110% Fill Factor	m <sup>3</sup>	7.80	7.80	7.80		
	$yd^3$	10.25	10.25	10.25		
Width	mm	3447	3447	3447		
	ft/in	11'3"	11'3"	11'3"		
6† Dump Clearance at Maximum Lift	mm	3159	3183	3189		
and 45° Discharge	ft/in	10'4"	10'5"	10'5"		
7† Reach at Maximum Lift and	mm	1569	1529	1520		
45° Discharge	ft/in	5'1"	5'0"	4'11"		
Reach at Level Lift Arm and	mm	3674	3629	3618		
Bucket Level	ft/in	12'0"	11'10"	11'10"		
A† Digging Depth	mm	95	107	109		
	in	3.7"	4.2"	4.2"		
2† Overall Length	mm	9995	9958	9948		
	ft/in	32'10"	32'9"	32'8"		
B† Overall Height with Bucket at	mm	6922	6886	6635		
Maximum Lift	ft/in	22'9"	22'8"	21'10"		
Loader Clearance Circle Radius	mm	8019	7981	7978		
with Bucket at Carry Position	ft/in	26'4"	26'3"	26'3"		
Static Tipping Load, Straight	kg	15 429	16 018	16 420		
(With tire deflection)	lb	34,007	35,304	36,190		
Static Tipping Load, Straight	kg	16 485	17 077	17 473		
(No tire deflection)	lb	36,334	37,638	38,512		
Static Tipping Load,	kg	13 243	13 825	14 226		
Articulated (With tire deflection)	lb	29,189	30,471	31,355		
Static Tipping Load, Articulated	kg	14 313	14 898	15 294		
(No tire deflection)	lb	31,547	32,836	33,709		
Breakout Force(§)	kN	144	148	151		
	lbf	32,445	33,444	33,950		
Operating Weight*	kg	26 184	25 626	25 218		
	lb	57,709	56,480	55,580		

<sup>\*</sup> Static tipping loads and operating weights shown are based on a machine configuration with Bridgestone 26.5R25 VJT L3 radial tires, full fluids, operator, standard counterweight, ride control, cold start, roading fenders, Product Link, manual diff lock/open axles (front and rear), power train guard, secondary steering and sound suppression.

<sup>†</sup> Illustration shown with Dimension charts.

<sup>\*\*\*</sup>Rock bucket specifications are given on Bridgestone 26.5R25 VSDL L5 radial tires.

<sup>(§)</sup> Measured 100 mm (4") behind tip of cutting edge with bucket hinge pin as pivot point in accordance with ISO 14397-2:2007.

<sup>(</sup>With tire deflection) Full compliance to ISO 14397-1:2007 Sections 1 thru 6, which requires 2% verification between calculations and testing.

<sup>(</sup>No tire deflection) Compliance to ISO 14397-1:2007 Sections 1 thru 5.

### **Operating Specifications – Buckets (continued)**

Linkage		High Lift Linkage					
Bucket Type		Side Dump — Hook-On — Fusion	Side Dump – Pin-On				
Edge Type		Bolt-On Cutting Edges	Bolt-On Cutting Edges				
Capacity – Rated	$m^3$	3.60	3.60				
	$yd^3$	4.75	4.75				
Capacity – Rated at 110% Fill Factor	$m^3$	4.00	4.00				
	$yd^3$	5.25	5.25				
Width	mm	3677	3677				
	ft/in	12'0"	12'0"				
16† Dump Clearance at Maximum Lift	mm	3406	3453				
and 45° Discharge	ft/in	11'2"	11'3"				
17† Reach at Maximum Lift and	mm	1345	1270				
45° Discharge	ft/in	4'4"	4'2"				
Reach at Level Lift Arm and	mm	3341	3255				
Bucket Level	ft/in	10'11"	10'8"				
A† Digging Depth	mm	79	99				
	in	3.1"	3.9"				
2† Overall Length	mm	9651	9578				
	ft/in	31'8"	31'6"				
<b>B</b> † Overall Height with Bucket at	mm	6409	6340				
Maximum Lift	ft/in	21'1"	20'10"				
Loader Clearance Circle Radius	mm	8075	7268				
with Bucket at Carry Position	ft/in	26'6"	23'11"				
Static Tipping Load, Straight	kg	14 243	15 893				
(With tire deflection)	lb	31,392	35,028				
Static Tipping Load, Straight	kg	15 054	16 851				
(No tire deflection)	lb	33,179	37,140				
Static Tipping Load,	kg	12 277	13 773				
Articulated (With tire deflection)	lb	27,059	30,355				
Static Tipping Load, Articulated	kg	13 107	14 748				
(No tire deflection)	lb	28,888	32,505				
Breakout Force(§)	kN	203	192				
	lbf	45,779	43,206				
Operating Weight*	kg	25 886	25 349				
	lb	57,052	55,869				

<sup>\*</sup> Static tipping loads and operating weights shown are based on a machine configuration with Bridgestone 26.5R25 VJT L3 radial tires, full fluids, operator, standard counterweight, ride control, cold start, roading fenders, Product Link, manual diff lock/open axles (front and rear), power train guard, secondary steering and sound suppression.

 $(With tire \ deflection) \ Full \ compliance \ to \ ISO \ 14397-1:2007 \ Sections \ 1 \ thru \ 6, which \ requires \ 2\% \ verification \ between \ calculations \ and \ testing.$ 

(No tire deflection) Compliance to ISO 14397-1:2007 Sections 1 thru 5.

<sup>†</sup> Illustration shown with Dimension charts.

<sup>\*\*\*</sup>Rock bucket specifications are given on Bridgestone 26.5R25 VSDL L5 radial tires.

<sup>(§)</sup> Measured 100 mm (4") behind tip of cutting edge with bucket hinge pin as pivot point in accordance with ISO 14397-2:2007.

### **Operating Specifications – Buckets (continued)**

Linkage		High Lift Linkage					
Bucket Type		Slag – Pin-On					
Edge Type		Teeth and Segments	Teeth and Segments				
Capacity – Rated	$m^3$	3.44	3.80				
	$yd^3$	4.50	5.00				
Capacity – Rated at 110% Fill Factor	$m^3$	3.80	4.20				
	$yd^3$	5.00	5.50				
Width	mm	3250	3251				
	ft/in	10'7"	10'7"				
16† Dump Clearance at Maximum Lift	mm	3605	3417				
and 45° Discharge	ft/in	11'9"	11'2"				
7† Reach at Maximum Lift and	mm	1356	1443				
45° Discharge	ft/in	4'5"	4'8"				
Reach at Level Lift Arm and	mm	3173	3370				
Bucket Level	ft/in	10'4"	11'0"				
A† Digging Depth	mm	92	142				
	in	3.6"	5.6"				
2† Overall Length	mm	9525	9747				
	ft/in	31'3"	32'0"				
B† Overall Height with Bucket at	mm	6224	6466				
Maximum Lift	ft/in	20'6"	21'3"				
Loader Clearance Circle Radius	mm	7769	7844				
with Bucket at Carry Position	ft/in	25'6"	25'9"				
Static Tipping Load, Straight	kg	15 309	14 961				
(With tire deflection)	1b	33,742	32,975				
Static Tipping Load, Straight	kg	16 285	15 945				
(No tire deflection)	1b	35,893	35,143				
Static Tipping Load,	kg	13 083	12 747				
Articulated (With tire deflection)	1b	28,835	28,096				
Static Tipping Load, Articulated	kg	14 076	13 749				
(No tire deflection)	1b	31,025	30,304				
Breakout Force(§)	kN	241	190				
	lbf	54,335	42,762				
Operating Weight*	kg	26 821	26 949				
	lb	59,113	59,395				

<sup>\*</sup> Static tipping loads and operating weights shown are based on a machine configuration with Bridgestone 26.5R25 VJT L3 radial tires, full fluids, operator, standard counterweight, ride control, cold start, roading fenders, Product Link, manual diff lock/open axles (front and rear), power train guard, secondary steering and sound suppression.

<sup>†</sup> Illustration shown with Dimension charts.

<sup>\*\*\*</sup>Rock bucket specifications are given on Bridgestone 26.5R25 VSDL L5 radial tires.

<sup>(§)</sup> Measured 100 mm (4") behind tip of cutting edge with bucket hinge pin as pivot point in accordance with ISO 14397-2:2007.

<sup>(</sup>With tire deflection) Full compliance to ISO 14397-1:2007 Sections 1 thru 6, which requires 2% verification between calculations and testing.

<sup>(</sup>No tire deflection) Compliance to ISO 14397-1:2007 Sections 1 thru 5.

### **Operating Specifications – Buckets (continued)**

Linkage		High Lift Linkage							
Bucket Type		Waste, Dozi	ng – Pin-On	Waste, Load &	Carry – Pin-On				
Edge Type		Rubber Bolt-On Cutting Edges	Steel Bolt-On Cutting Edges	Rubber Bolt-On Cutting Edges	Steel Bolt-On Cutting Edges				
Capacity – Rated	$m^3$	6.50	6.50	7.40	7.40				
	yd³	8.50	8.50	9.75	9.75				
Capacity – Rated at 110% Fill Factor	m <sup>3</sup>	7.20	7.20	8.10	8.10				
	$yd^3$	9.50	9.50	10.50	10.50				
Width	mm	3323	3357	3357	3357				
	ft/in	10'10"	11'0"	11'0"	11'0"				
16† Dump Clearance at Maximum Lift	mm	3400	3477	3196	3196				
and 45° Discharge	ft/in	11'1"	11'4"	10'5"	10'5"				
17† Reach at Maximum Lift and	mm	1137	1210	1490	1490				
45° Discharge	ft/in	3'8"	3'11"	4'10"	4'10"				
Reach at Level Lift Arm and	mm	3198	3195	3592	3592				
Bucket Level	ft/in	10'5"	10'5"	11'9"	11'9"				
A† Digging Depth	mm	231	125	85	85				
	in	9.1"	4.9"	3.3"	3.3"				
12† Overall Length	mm	9605	9535	9932	9932				
	ft/in	31'7"	31'4"	32'8"	32'8"				
<b>B</b> † Overall Height with Bucket at	mm	7126	7126	6834	6903				
Maximum Lift	ft/in	23'5"	23'5"	22'6"	22'8"				
Loader Clearance Circle Radius	mm	7845	7817	7937	7937				
with Bucket at Carry Position	ft/in	25'9"	25'8"	26'1"	26'1"				
Static Tipping Load, Straight	kg	17 348	17 109	15 723	15 712				
(With tire deflection)	lb	38,236	37,709	34,654	34,629				
Static Tipping Load, Straight	kg	18 538	18 293	16 776	16 765				
(No tire deflection)	lb	40,858	40,317	36,976	36,950				
Static Tipping Load,	kg	15 033	14 793	13 544	13 533				
Articulated (With tire deflection)	lb	33,132	32,605	29,852	29,827				
Static Tipping Load, Articulated	kg	16 232	15 986	14 612	14 601				
(No tire deflection)	lb	35,775	35,234	32,206	32,181				
Breakout Force(§)	kN	193	197	158	158				
	lbf	43,381	44,269	35,714	35,702				
Operating Weight*	kg	25 427	25 607	25 820	25 831				
	lb	56,041	56,438	56,907	56,931				

<sup>\*</sup> Static tipping loads and operating weights shown are based on a machine configuration with Bridgestone 26.5R25 VJT L3 radial tires, full fluids, operator, standard counterweight, ride control, cold start, roading fenders, Product Link, manual diff lock/open axles (front and rear), power train guard, secondary steering and sound suppression.

 $<sup>\</sup>ensuremath{^{\dagger}}$  Illustration shown with Dimension charts.

<sup>\*\*\*</sup>Rock bucket specifications are given on Bridgestone 26.5R25 VSDL L5 radial tires.

<sup>(§)</sup> Measured 100 mm (4") behind tip of cutting edge with bucket hinge pin as pivot point in accordance with ISO 14397-2:2007.

<sup>(</sup>With tire deflection) Full compliance to ISO 14397-1:2007 Sections 1 thru 6, which requires 2% verification between calculations and testing.

<sup>(</sup>No tire deflection) Compliance to ISO 14397-1:2007 Sections 1 thru 5.

### **Operating Specifications – Buckets (continued)**

Linkage		High Lift Linkage					
Bucket Type		Waste, Top Cl	amp — Pin-On				
Edge Type		Rubber Bolt-On Cutting Edges	Steel Bolt-On Cutting Edges				
Capacity – Rated	$m^3$	5.00	5.00				
	yd³	6.50	6.50				
Capacity – Rated at 110% Fill Factor	$m^3$	5.50	5.50				
	yd³	7.25	7.25				
Width	mm	3357	3357				
	ft/in	11'0"	11'0"				
16† Dump Clearance at Maximum Lift	mm	2569	2647				
and 45° Discharge	ft/in	8'5"	8'8"				
17† Reach at Maximum Lift and	mm	1608	1681				
45° Discharge	ft/in	5'3"	5'6"				
Reach at Level Lift Arm and	mm	3624	3620				
Bucket Level	ft/in	11'10"	11'10"				
A† Digging Depth	mm	89	89				
	in	3.5"	3.5"				
12† Overall Length	mm	9980	9901				
	ft/in	32'9"	32'6"				
<b>B</b> † Overall Height with Bucket at	mm	5707	5707				
Maximum Lift	ft/in	18'9"	18'9"				
Loader Clearance Circle Radius	mm	7891	7853				
with Bucket at Carry Position	ft/in	25'11"	25'10"				
Static Tipping Load, Straight	kg	15 220	15 103				
(With tire deflection)	lb	33,545	33,287				
Static Tipping Load, Straight	kg	16 219	16 102				
(No tire deflection)	lb	35,748	35,489				
Static Tipping Load,	kg	13 065	12 948				
Articulated (With tire deflection)	lb	28,797	28,538				
Static Tipping Load, Articulated	kg	14 091	13 973				
(No tire deflection)	lb	31,056	30,798				
Breakout Force(§)	kN	136	136				
	lbf	30,753	30,683				
Operating Weight*	kg	26 496	26 616				
	lb	58,397	58,661				

<sup>\*</sup> Static tipping loads and operating weights shown are based on a machine configuration with Bridgestone 26.5R25 VJT L3 radial tires, full fluids, operator, standard counterweight, ride control, cold start, roading fenders, Product Link, manual diff lock/open axles (front and rear), power train guard, secondary steering and sound suppression.

(With tire deflection) Full compliance to ISO 14397-1:2007 Sections 1 thru 6, which requires 2% verification between calculations and testing.

(No tire deflection) Compliance to ISO 14397-1:2007 Sections 1 thru 5.

<sup>†</sup> Illustration shown with Dimension charts.

<sup>\*\*\*</sup>Rock bucket specifications are given on Bridgestone 26.5R25 VSDL L5 radial tires.

<sup>(§)</sup> Measured 100 mm (4") behind tip of cutting edge with bucket hinge pin as pivot point in accordance with ISO 14397-2:2007.

Linkage		High Lift Linkage								
Bucket Type		Wo	odchip – Pin	-On	V	/oodchip – Ho	ook-On – Fusi	on		
Edge Type		Bolt-On Cutting Edges								
Capacity – Rated	m <sup>3</sup>	8.20	11.90	14.00	9.80	9.90	11.90	14.00		
	yd³	10.75	15.50	18.25	12.75	13.00	15.50	18.25		
Capacity – Rated at 110% Fill Factor	m <sup>3</sup>	9.00	13.10	15.40	10.80	10.90	13.10	15.40		
	$yd^3$	11.75	17.25	20.25	14.25	14.25	17.25	20.25		
Width	mm	3328	3943	3943	3943	3943	3943	3943		
	ft/in	10'11"	12'11"	12'11"	12'11"	12'11"	12'11"	12'11"		
16† Dump Clearance at Maximum Lift	mm	3155	2996	2855	3158	3159	2999	2855		
and 45° Discharge	ft/in	10'4"	9'9"	9'4"	10'4"	10'4"	9'10"	9'4"		
17† Reach at Maximum Lift and	mm	1547	1707	1849	1585	1584	1744	1888		
45° Discharge	ft/in	5'0"	5'7"	6'0"	5'2"	5'2"	5'8"	6'2"		
Reach at Level Lift Arm and	mm	3661	3887	4087	3686	3685	3911	4114		
Bucket Level	ft/in	12'0"	12'9"	13'4"	12'1"	12'1"	12'9"	13'6"		
A† Digging Depth	mm	114	113	113	85	85	85	85		
	in	4.5"	4.4"	4.4"	3.3"	3.3"	3.3"	3.3"		
12† Overall Length	mm	9995	10 220	10 420	10 000	9999	10 225	10 429		
	ft/in	32' 10"	33' 7"	34' 3"	32' 10"	32' 10"	33' 7"	34' 3"		
B† Overall Height with Bucket at	mm	7027	7243	7348	7063	6985	7235	7381		
Maximum Lift	ft/in	23'1"	23'10"	24'2"	23'3"	22'11"	23'9"	24'3"		
Loader Clearance Circle Radius	mm	7942	8282	8346	8238	8237	8313	8383		
with Bucket at Carry Position	ft/in	26'1"	27'3"	27'5"	27'1"	27'1"	27'4"	27'7"		
Static Tipping Load, Straight	kg	17 238	16 006	15 907	16 547	16 567	15 747	15 532		
(With tire deflection)	lb	37,993	35,279	35,059	36,470	36,515	34,708	34,232		
Static Tipping Load, Straight	kg	18 388	17 144	17 098	17 703	17 732	16 915	16 736		
(No tire deflection)	lb	40,528	37,785	37,684	39,018	39,081	37,282	36,887		
Static Tipping Load,	kg	15 010	13 799	13 677	14 300	14 316	13 517	13 293		
Articulated (With tire deflection)	1b	33,082	30,413	30,145	31,518	31,554	29,792	29,297		
Static Tipping Load, Articulated	kg	16 171	14 948	14 877	15 467	15 491	14 695	14 505		
(No tire deflection)	lb	35,642	32,946	32,789	34,090	34,142	32,388	31,970		
Breakout Force(§)	kN	150	129	116	146	146	127	114		
	lbf	33,706	28,983	26,076	32,972	32,979	28,714	25,767		
Operating Weight*	kg	24 723	25 743	25 866	25 575	25 584	26 208	26 398		
	lb	54,489	56,737	57,008	56,366	56,386	57,762	58,181		

<sup>\*</sup> Static tipping loads and operating weights shown are based on a machine configuration with Bridgestone 26.5R25 VJT L3 radial tires, full fluids, operator, standard counterweight, ride control, cold start, roading fenders, Product Link, manual diff lock/open axles (front and rear), power train guard, secondary steering and sound suppression.

<sup>†</sup> Illustration shown with Dimension charts.

<sup>\*\*\*</sup>Rock bucket specifications are given on Bridgestone 26.5R25 VSDL L5 radial tires.

<sup>(§)</sup> Measured 100 mm (4") behind tip of cutting edge with bucket hinge pin as pivot point in accordance with ISO 14397-2:2007.

<sup>(</sup>With tire deflection) Full compliance to ISO 14397-1:2007 Sections 1 thru 6, which requires 2% verification between calculations and testing.

<sup>(</sup>No tire deflection) Compliance to ISO 14397-1:2007 Sections 1 thru 5.

Other buckets are available and offerings vary by region. Consult your local Cat dealer for further details.

Linkage				Aggregate H	andler Linkage		
Bucket Type				General Pur	pose – Pin-On		
Edge Type		Bolt-On Cutting Edges	Teeth and Segments	Tips	Bolt-On Cutting Edges	Teeth and Segments	Tips
Capacity – Rated	$m^3$	4.20	4.20	4.00	4.40	4.40	4.20
	yd³	5.50	5.50	5.25	5.75	5.75	5.50
Capacity – Rated at 110% Fill Factor	m <sup>3</sup>	4.60	4.60	4.40	4.80	4.80	4.60
	$yd^3$	6.00	6.00	5.75	6.25	6.25	6.00
Width	mm	3220	3271	3271	3220	3271	3271
	ft/in	10'6"	10'8"	10'8"	10'6"	10'8"	10'8"
16† Dump Clearance at Maximum Lift	mm	3230	3076	3076	3234	3081	3081
and 45° Discharge	ft/in	10'7"	10'1"	10'1"	10'7"	10'1"	10'1"
17† Reach at Maximum Lift and	mm	1294	1432	1432	1289	1427	1427
45° Discharge	ft/in	4'2"	4'8"	4'8"	4'2"	4'8"	4'8"
Reach at Level Lift Arm and	mm	2917	3122	3122	2910	3115	3115
Bucket Level	ft/in	9'6"	10'2"	10'2"	9'6"	10'2"	10'2"
A† Digging Depth	mm	98	98	68	98	98	68
	in	3.8"	3.8"	2.6"	3.8"	3.8"	2.6"
12† Overall Length	mm	9167	9391	9391	9160	9384	9384
	ft/in	30'1"	30'10"	30'10"	30'1"	30'10"	30'10"
<b>B</b> † Overall Height with Bucket at	mm	5942	5942	5942	6235	6235	6235
Maximum Lift	ft/in	19'6"	19'6"	19'6"	20'6"	20'6"	20'6"
Loader Clearance Circle Radius	mm	7583	7671	7671	7581	7669	7669
with Bucket at Carry Position	ft/in	24'11"	25'2"	25'2"	24'11"	25'2"	25'2"
Static Tipping Load, Straight	kg	19 975	19 791	20 053	20 026	19 842	20 102
(With tire deflection)	lb	44,026	43,621	44,197	44,139	43,733	44,306
Static Tipping Load, Straight	kg	21 244	21 058	21 323	21 308	21 122	21 385
(No tire deflection)	lb	46,823	46,413	46,997	46,964	46,553	47,134
Static Tipping Load,	kg	17 401	17 217	17 460	17 445	17 261	17 501
Articulated (With tire deflection)	lb	38,352	37,947	38,482	38,449	38,043	38,574
Static Tipping Load, Articulated	kg	18 694	18 508	18 753	18 750	18 564	18 807
(No tire deflection)	lb	41,202	40,792	41,333	41,326	40,915	41,452
Breakout Force(§)	kN	210	208	223	211	209	224
	lbf	47,186	46,879	50,137	47,415	47,108	50,396
Operating Weight*	kg	25 451	25 589	25 426	25 456	25 594	25 431
	lb	56,093	56,397	56,038	56,105	56,409	56,050

<sup>\*</sup> Static tipping loads and operating weights shown are based on a machine configuration with Bridgestone 26.5R25 VJT L3 radial tires, full fluids, operator, standard counterweight, ride control, cold start, roading fenders, Product Link, manual diff lock/open axles (front and rear), power train guard, secondary steering and sound suppression.

<sup>†</sup> Illustration shown with Dimension charts.

<sup>\*\*\*</sup>Rock bucket specifications are given on Bridgestone 26.5R25 VSDL L5 radial tires.

<sup>(§)</sup> Measured 100 mm (4") behind tip of cutting edge with bucket hinge pin as pivot point in accordance with ISO 14397-2:2007.

<sup>(</sup>With tire deflection) Full compliance to ISO 14397-1:2007 Sections 1 thru 6, which requires 2% verification between calculations and testing.

<sup>(</sup>No tire deflection) Compliance to ISO 14397-1:2007 Sections 1 thru 5.

Other buckets are available and offerings vary by region. Consult your local Cat dealer for further details.

### **Operating Specifications – Buckets (continued)**

Linkage			,	Aggregate Ha	ndler Linkag	e	
Bucket Type				General Purp	ose – Pin-On	1	
Edge Type		Bolt-On Cutting Edges	Teeth and Segments	Tips	Bolt-On Cutting Edges	Teeth and Segments	Tips
Capacity – Rated	m <sup>3</sup>	4.60	4.60	4.40	4.80	4.80	4.60
	yd³	6.00	6.00	5.75	6.25	6.25	6.00
Capacity - Rated at 110% Fill Factor	$m^3$	5.10	5.10	4.80	5.30	5.30	5.10
	$yd^3$	6.75	6.75	6.25	7.00	7.00	6.75
Width	mm	3220	3271	3271	3220	3271	3271
	ft/in	10'6"	10'8"	10'8"	10'6"	10'8"	10'8"
16† Dump Clearance at Maximum Lift	mm	3192	3038	3038	3159	3004	3004
and 45° Discharge	ft/in	10'5"	9'11"	9'11"	10'4"	9'10"	9'10"
17† Reach at Maximum Lift and	mm	1325	1462	1462	1354	1490	1490
45° Discharge	ft/in	4'4"	4'9"	4'9"	4'5"	4'10"	4'10"
Reach at Level Lift Arm and	mm	2966	3171	3171	3011	3216	3216
Bucket Level	ft/in	9'8"	10'4"	10'4"	9'10"	10'6"	10'6"
A† Digging Depth	mm	98	98	68	98	98	68
	in	3.8"	3.8"	2.6"	3.8"	3.8"	2.6"
12† Overall Length	mm	9216	9440	9440	9261	9485	9485
	ft/in	30'3"	31'0"	31'0"	30'5"	31'2"	31'2"
<b>B</b> † Overall Height with Bucket at	mm	6200	6200	6200	6036	6036	6036
Maximum Lift	ft/in	20'5"	20'5"	20'5"	19'10"	19'10"	19'10"
Loader Clearance Circle Radius	mm	7596	7685	7685	7608	7697	7697
with Bucket at Carry Position	ft/in	25'0"	25'3"	25'3"	25'0"	25'4"	25'4"
Static Tipping Load, Straight	kg	19 860	19 675	19 943	19 884	19 698	22 090
(With tire deflection)	lb	43,772	43,364	43,956	43,824	43,414	48,687
Static Tipping Load, Straight	kg	21 139	20 952	21 223	21 169	20 981	23 787
(No tire deflection)	lb	46,591	46,179	46,776	46,657	46,242	52,427
Static Tipping Load,	kg	17 290	17 105	17 354	17 317	17 131	19 213
Articulated (With tire deflection)	lb	38,109	37,701	38,248	38,167	37,757	42,345
Static Tipping Load, Articulated	kg	18 593	18 406	18 656	18 626	18 438	20 918
(No tire deflection)	lb	40,980	40,568	41,118	41,052	40,637	46,103
Breakout Force(§)	kN	202	201	214	196	194	207
	lbf	45,479	45,172	48,225	44,072	43,765	46,653
Operating Weight*	kg	25 511	25 649	25 486	25 439	25 577	25 414
	lb	56,227	56,531	56,171	56,068	56,372	56,012

<sup>\*</sup>Static tipping loads and operating weights shown are based on a machine configuration with Bridgestone 26.5R25 VJT L3 radial tires, full fluids, operator, standard counterweight, ride control, cold start, roading fenders, Product Link, manual diff lock/open axles (front and rear), power train guard, secondary steering and sound suppression.

(No tire deflection) Compliance to ISO 14397-1:2007 Sections 1 thru 5.

<sup>†</sup> Illustration shown with Dimension charts.

<sup>\*\*\*</sup>Rock bucket specifications are given on Bridgestone 26.5R25 VSDL L5 radial tires.

<sup>(§)</sup> Measured 100 mm (4") behind tip of cutting edge with bucket hinge pin as pivot point in accordance with ISO 14397-2:2007.

 $<sup>(</sup>With tire \ deflection) \ Full \ compliance \ to \ ISO \ 14397-1:2007 \ Sections \ 1 \ thru \ 6, which \ requires \ 2\% \ verification \ between \ calculations \ and \ testing.$ 

Linkage			Aggr	regate Handler Li	nkage	
Bucket Type			Gen	eral Purpose – P	in-On	
Edge Type		Bolt-On Cutting Edges	Teeth and Segments	Tips	Bolt-On Cutting Edges	Bolt-On Cutting Edges
Capacity – Rated	$m^3$	5.00	5.00	4.80	5.10	5.30
	$yd^3$	6.50	6.50	6.25	6.75	7.00
Capacity - Rated at 110% Fill Factor	$m^3$	5.50	5.50	5.30	5.60	5.80
	$yd^3$	7.25	7.25	7.00	7.25	7.50
Width	mm	3220	3271	3271	3357	3357
	ft/in	10'6"	10'8"	10'8"	11'0"	11'0"
16† Dump Clearance at Maximum Lift	mm	3142	2987	2987	3128	3104
and 45° Discharge	ft/in	10'3"	9'9"	9'9"	10'3"	10'2"
17† Reach at Maximum Lift and	mm	1369	1505	1505	1369	1395
45° Discharge	ft/in	4'5"	4'11"	4'11"	4'5"	4'6"
Reach at Level Lift Arm and	mm	3034	3239	3239	3043	3080
Bucket Level	ft/in	9'11"	10'7"	10'7"	9'11"	10'1"
A† Digging Depth	mm	98	98	68	108	103
	in	3.8"	3.8"	2.6"	4.2"	4"
12† Overall Length	mm	9284	9508	9508	9301	9334
	ft/in	30'6"	31'3"	31'3"	30'7"	30'8"
<b>B</b> † Overall Height with Bucket at	mm	6289	6289	6289	6233	6269
Maximum Lift	ft/in	20'8"	20'8"	20'8"	20'6"	20'7"
Loader Clearance Circle Radius	mm	7614	7704	7704	7684	7692
with Bucket at Carry Position	ft/in	25'0"	25'4"	25'4"	25'3"	25'3"
Static Tipping Load, Straight	kg	19 983	19 796	20 043	19 513	19 434
(With tire deflection)	lb	44,043	43,631	44,176	43,007	42,833
Static Tipping Load, Straight	kg	21 270	21 081	21 331	20 793	20 720
(No tire deflection)	lb	46,880	46,464	47,013	45,828	45,667
Static Tipping Load,	kg	17 417	17 230	17 459	16 951	16 875
Articulated (With tire deflection)	lb	38,387	37,975	38,480	37,361	37,192
Static Tipping Load, Articulated	kg	18 726	18 537	18 767	18 255	18 184
(No tire deflection)	lb	41,273	40,857	41,364	40,235	40,079
Breakout Force(§)	kN	198	197	210	190	185
	lbf	44,631	44,324	47,204	42,780	41,668
Operating Weight*	kg	25 552	25 690	25 527	25 738	25 784
	lb	56,317	56,621	56,261	56,726	56,828

<sup>\*</sup> Static tipping loads and operating weights shown are based on a machine configuration with Bridgestone 26.5R25 VJT L3 radial tires, full fluids, operator, standard counterweight, ride control, cold start, roading fenders, Product Link, manual diff lock/open axles (front and rear), power train guard, secondary steering and sound suppression.

<sup>†</sup> Illustration shown with Dimension charts.

<sup>\*\*\*</sup>Rock bucket specifications are given on Bridgestone 26.5R25 VSDL L5 radial tires.

<sup>(§)</sup> Measured 100 mm (4") behind tip of cutting edge with bucket hinge pin as pivot point in accordance with ISO 14397-2:2007.

<sup>(</sup>With tire deflection) Full compliance to ISO 14397-1:2007 Sections 1 thru 6, which requires 2% verification between calculations and testing.

<sup>(</sup>No tire deflection) Compliance to ISO 14397-1:2007 Sections 1 thru 5.

Other buckets are available and offerings vary by region. Consult your local Cat dealer for further details.

### **Operating Specifications – Buckets (continued)**

Linkage		Aggregate Handler Linkage						
Bucket Type		Ge	neral Purpose – Pin-On – Abras	ion				
Edge Type		Bolt-On Cutting Edges	Bolt-On Cutting Edges	Bolt-On Cutting Edges				
Capacity – Rated	m <sup>3</sup>	5.10	5.30	5.50				
	yd³	6.75	7.00	7.25				
Capacity – Rated at 110% Fill Factor	m <sup>3</sup>	5.60	5.80	6.10				
	$yd^3$	7.25	7.50	8.00				
Width	mm	3357	3357	3357				
	ft/in	11'0"	11'0"	11'0"				
6† Dump Clearance at Maximum Lift	mm	3132	3105	3077				
and 45° Discharge	ft/in	10'3"	10'2"	10'1"				
7† Reach at Maximum Lift and	mm	1372	1396	1421				
45° Discharge	ft/in	4'6"	4'6"	4'7"				
Reach at Level Lift Arm and	mm	3043	3080	3118				
Bucket Level	ft/in	9'11"	10'1"	10'2"				
A† Digging Depth	mm	103	103	103				
	in	4"	4"	4"				
2† Overall Length	mm	9297	9334	9372				
	ft/in	30'6"	30'8"	30'9"				
B† Overall Height with Bucket at	mm	6240	6277	6298				
Maximum Lift	ft/in	20'6"	20'8"	20'8"				
Loader Clearance Circle Radius	mm	7681	7691	7701				
with Bucket at Carry Position	ft/in	25'3"	25'3"	25'4"				
Static Tipping Load, Straight	kg	19 498	19 423	19 353				
(With tire deflection)	lb	42,974	42,809	42,655				
Static Tipping Load, Straight	kg	20 778	20 708	20 645				
(No tire deflection)	lb	45,794	45,641	45,501				
Static Tipping Load,	kg	16 937	16 864	16 796				
Articulated (With tire deflection)	lb	37,329	37,169	37,019				
Static Tipping Load, Articulated	kg	18 240	18 173	18 112				
(No tire deflection)	lb	40,203	40,055	39,919				
Breakout Force(§)	kN	190	185	180				
w/	lbf	42,753	41,648	40,570				
Operating Weight*	kg	25 748	25 790	25 828				
	lb	56,749	56,841	56,925				

<sup>\*</sup> Static tipping loads and operating weights shown are based on a machine configuration with Bridgestone 26.5R25 VJT L3 radial tires, full fluids, operator, standard counterweight, ride control, cold start, roading fenders, Product Link, manual diff lock/open axles (front and rear), power train guard, secondary steering and sound suppression.

(With tire deflection) Full compliance to ISO 14397-1:2007 Sections 1 thru 6, which requires 2% verification between calculations and testing.

(No tire deflection) Compliance to ISO 14397-1:2007 Sections 1 thru 5.

<sup>†</sup> Illustration shown with Dimension charts.

<sup>\*\*\*</sup>Rock bucket specifications are given on Bridgestone 26.5R25 VSDL L5 radial tires.

<sup>(§)</sup> Measured 100 mm (4") behind tip of cutting edge with bucket hinge pin as pivot point in accordance with ISO 14397-2:2007.

Linkage			Aggregate Handler Linkage						
Bucket Type			Ge	neral Purpose	– Hook-on – Fusi	on			
Edge Type		Bolt-On Cutting Edges	Teeth and Segments	Tips	Bolt-On Cutting Edges	Teeth and Segments	Tips		
Capacity – Rated	$m^3$	4.20	4.20	4.00	4.20	4.20	4.00		
	yd³	5.50	5.50	5.25	5.50	5.50	5.25		
Capacity – Rated at 110% Fill Factor	m <sup>3</sup>	4.60	4.60	4.40	4.60	4.60	4.40		
	$yd^3$	6.00	6.00	5.75	6.00	6.00	5.75		
Width	mm	3220	3271	3271	3220	3271	3271		
	ft/in	10'6"	10'8"	10'8"	10'6"	10'8"	10'8"		
16† Dump Clearance at Maximum Lift	mm	3200	3046	3046	3200	3046	3046		
and 45° Discharge	ft/in	10'5"	9'11"	9'11"	10'5"	9'11"	9'11"		
17† Reach at Maximum Lift and	mm	1329	1466	1466	1329	1466	1466		
45° Discharge	ft/in	4'4"	4'9"	4'9"	4'4"	4'9"	4'9"		
Reach at Level Lift Arm and	mm	2962	3167	3167	2962	3167	3167		
Bucket Level	ft/in	9'8"	10'4"	10'4"	9'8"	10'4"	10'4"		
A† Digging Depth	mm	98	98	68	98	98	68		
	in	3.8"	3.8"	2.6"	3.8"	3.8"	2.6"		
12† Overall Length	mm	9212	9436	9436	9212	9436	9436		
	ft/in	30'3"	31'0"	31'0"	30'3"	31'0"	31'0"		
<b>B</b> † Overall Height with Bucket at	mm	6041	6041	6041	6041	6041	6041		
Maximum Lift	ft/in	19'10"	19'10"	19'10"	19'10"	19'10"	19'10"		
Loader Clearance Circle Radius	mm	7611	7705	7705	7611	7705	7705		
with Bucket at Carry Position	ft/in	25'0"	25'4"	25'4"	25'0"	25'4"	25'4"		
Static Tipping Load, Straight	kg	19 450	19 267	19 631	19 450	19 267	19 631		
(With tire deflection)	lb	42,868	42,464	43,268	42,868	42,464	43,268		
Static Tipping Load, Straight	kg	20 708	20 523	20 902	20 708	20 523	20 902		
(No tire deflection)	lb	45,641	45,233	46,068	45,641	45,233	46,068		
Static Tipping Load,	kg	16 900	16 717	17 063	16 900	16 717	17 063		
Articulated (With tire deflection)	lb	37,249	36,845	37,607	37,249	36,845	37,607		
Static Tipping Load, Articulated	kg	18 183	17 998	18 357	18 183	17 998	18 357		
(No tire deflection)	lb	40,076	39,667	40,460	40,076	39,667	40,460		
Breakout Force(§)	kN	203	201	215	203	201	215		
	lbf	45,612	45,305	48,373	45,612	45,305	48,373		
Operating Weight*	kg	25 825	25 963	25 800	25 825	25 963	25 800		
	lb	56,918	57,222	56,863	56,918	57,222	56,863		

<sup>\*</sup> Static tipping loads and operating weights shown are based on a machine configuration with Bridgestone 26.5R25 VJT L3 radial tires, full fluids, operator, standard counterweight, ride control, cold start, roading fenders, Product Link, manual diff lock/open axles (front and rear), power train guard, secondary steering and sound suppression.

<sup>†</sup> Illustration shown with Dimension charts.

<sup>\*\*\*</sup>Rock bucket specifications are given on Bridgestone 26.5R25 VSDL L5 radial tires.

<sup>(§)</sup> Measured 100 mm (4") behind tip of cutting edge with bucket hinge pin as pivot point in accordance with ISO 14397-2:2007.

<sup>(</sup>With tire deflection) Full compliance to ISO 14397-1:2007 Sections 1 thru 6, which requires 2% verification between calculations and testing.

<sup>(</sup>No tire deflection) Compliance to ISO 14397-1:2007 Sections 1 thru 5.

Other buckets are available and offerings vary by region. Consult your local Cat dealer for further details.

#### **Operating Specifications – Buckets (continued)**

Linkage			,	Aggregate Ha	ndler Linkag	e	
Bucket Type			Gene	ral Purpose -	- Hook-on – F	usion	
Edge Type		Bolt-On Cutting Edges	Teeth and Segments	Tips	Bolt-On Cutting Edges	Teeth and Segments	Tips
Capacity – Rated	m <sup>3</sup>	4.60	4.60	4.40	4.80	4.80	4.60
	yd³	6.00	6.00	5.75	6.25	6.25	6.00
Capacity - Rated at 110% Fill Factor	$m^3$	5.10	5.10	4.80	5.30	5.30	5.10
	$yd^3$	6.75	6.75	6.25	7.00	7.00	6.75
Width	mm	3220	3271	3271	3220	3271	3271
	ft/in	10'6"	10'8"	10'8"	10'6"	10'8"	10'8"
16† Dump Clearance at Maximum Lift	mm	3162	3008	3008	3135	2980	2980
and 45° Discharge	ft/in	10'4"	9'10"	9'10"	10'3"	9'9"	9'9"
7† Reach at Maximum Lift and	mm	1359	1497	1497	1381	1517	1517
45° Discharge	ft/in	4'5"	4'10"	4'10"	4'6"	4'11"	4'11"
Reach at Level Lift Arm and	mm	3012	3217	3217	3047	3252	3252
Bucket Level	ft/in	9'10"	10'6"	10'6"	9'11"	10'8"	10'8"
A† Digging Depth	mm	98	98	68	98	98	68
	in	3.8"	3.8"	2.6"	3.8"	3.8"	2.6"
12† Overall Length	mm	9262	9486	9486	9297	9521	9521
	ft/in	30'5"	31'2"	31'2"	30'6"	31'3"	31'3"
B† Overall Height with Bucket at	mm	6216	6216	6216	6275	6275	6275
Maximum Lift	ft/in	20'5"	20'5"	20'5"	20'8"	20'8"	20'8"
Loader Clearance Circle Radius	mm	7626	7719	7719	7636	7730	7730
with Bucket at Carry Position	ft/in	25'1"	25'4"	25'4"	25'1"	25'5"	25'5"
Static Tipping Load, Straight	kg	19 299	19 115	19 479	19 291	19 105	19 468
(With tire deflection)	lb	42,536	42,130	42,933	42,517	42,109	42,909
Static Tipping Load, Straight	kg	20 567	20 381	20 760	20 565	20 377	20 755
(No tire deflection)	lb	45,331	44,920	45,755	45,325	44,912	45,745
Static Tipping Load,	kg	16 753	16 569	16 915	16 746	16 560	16 905
Articulated (With tire deflection)	lb	36,925	36,518	37,280	36,908	36,499	37,258
Static Tipping Load, Articulated	kg	18 046	17 859	18 219	18 044	17 857	18 215
(No tire deflection)	lb	39,774	39,363	40,155	39,770	39,356	40,147
Breakout Force(§)	kN	195	194	207	190	189	201
	lbf	43,938	43,631	46,509	42,894	42,587	45,347
Operating Weight*	kg	25 926	26 064	25 901	25 921	26 059	25 896
	lb	57,140	57,444	57,084	57,129	57,433	57,074

<sup>\*</sup>Static tipping loads and operating weights shown are based on a machine configuration with Bridgestone 26.5R25 VJT L3 radial tires, full fluids, operator, standard counterweight, ride control, cold start, roading fenders, Product Link, manual diff lock/open axles (front and rear), power train guard, secondary steering and sound suppression.

(No tire deflection) Compliance to ISO 14397-1:2007 Sections 1 thru 5.

<sup>†</sup> Illustration shown with Dimension charts.

<sup>\*\*\*</sup>Rock bucket specifications are given on Bridgestone 26.5R25 VSDL L5 radial tires.

<sup>(§)</sup> Measured 100 mm (4") behind tip of cutting edge with bucket hinge pin as pivot point in accordance with ISO 14397-2:2007.

 $<sup>(</sup>With tire \ deflection) \ Full \ compliance \ to \ ISO \ 14397-1:2007 \ Sections \ 1 \ thru \ 6, which \ requires \ 2\% \ verification \ between \ calculations \ and \ testing.$ 

Linkage			Aggr	regate Handler Li	nkage	
Bucket Type		General P	urpose – Hook-on	– Fusion		se – Hook-on – Large
Edge Type		Bolt-On Cutting Edges	Teeth and Segments	Tips	Bolt-On Cutting Edges	Bolt-On Cutting Edges
Capacity – Rated	m <sup>3</sup>	5.00	5.00	4.80	4.00	4.40
	$yd^3$	6.50	6.50	6.25	5.25	5.75
Capacity – Rated at 110% Fill Factor	m <sup>3</sup>	5.50	5.50	5.30	4.40	4.80
	$yd^3$	7.25	7.25	7.00	5.75	6.25
Width	mm	3220	3271	3271	3220	3220
	ft/in	10'6"	10'8"	10'8"	10'6"	10'6"
<b>16</b> † Dump Clearance at Maximum Lift	mm	3111	2956	2956	3133	3070
and 45° Discharge	ft/in	10'2"	9'8"	9'8"	10'3"	10'0"
17† Reach at Maximum Lift and	mm	1402	1538	1538	1436	1482
45° Discharge	ft/in	4'7"	5'0"	5'0"	4'8"	4'10"
Reach at Level Lift Arm and	mm	3079	3284	3284	3084	3164
Bucket Level	ft/in	10'1"	10'9"	10'9"	10'1"	10'4"
A† Digging Depth	mm	98	98	68	92	92
	in	3.8"	3.8"	2.6"	3.6"	3.6"
12† Overall Length	mm	9329	9553	9553	9330	9410
	ft/in	30'8"	31'5"	31'5"	30'8"	30'11"
<b>B</b> † Overall Height with Bucket at	mm	6301	6301	6301	6207	6324
Maximum Lift	ft/in	20'9"	20'9"	20'9"	20'5"	20'9"
Loader Clearance Circle Radius	mm	7646	7740	7740	7630	7654
with Bucket at Carry Position	ft/in	25'1"	25'5"	25'5"	25'1"	25'2"
Static Tipping Load, Straight	kg	19 170	18 984	19 345	18 188	18 028
(With tire deflection)	lb	42,251	41,841	42,637	40,087	39,735
Static Tipping Load, Straight	kg	20 447	20 259	20 635	19 358	19 213
(No tire deflection)	lb	45,067	44,651	45,479	42,666	42,346
Static Tipping Load,	kg	16 627	16 440	16 783	15 767	15 611
Articulated (With tire deflection)	lb	36,645	36,235	36,991	34,751	34,407
Static Tipping Load, Articulated	kg	17 928	17 740	18 097	16 965	16 823
(No tire deflection)	lb	39,514	39,099	39,886	37,392	37,080
Breakout Force(§)	kN	186	185	196	184	174
	lbf	41,878	41,571	44,223	41,405	39,186
Operating Weight*	kg	26 012	26 150	25 986	26 032	26 138
- 5 5	lb	57,329	57,633	57,273	57,375	57,609

<sup>\*</sup> Static tipping loads and operating weights shown are based on a machine configuration with Bridgestone 26.5R25 VJT L3 radial tires, full fluids, operator, standard counterweight, ride control, cold start, roading fenders, Product Link, manual diff lock/open axles (front and rear), power train guard, secondary steering and sound suppression.

<sup>†</sup> Illustration shown with Dimension charts.

<sup>\*\*\*</sup>Rock bucket specifications are given on Bridgestone 26.5R25 VSDL L5 radial tires.

<sup>(§)</sup> Measured 100 mm (4") behind tip of cutting edge with bucket hinge pin as pivot point in accordance with ISO 14397-2:2007.

<sup>(</sup>With tire deflection) Full compliance to ISO 14397-1:2007 Sections 1 thru 6, which requires 2% verification between calculations and testing.

<sup>(</sup>No tire deflection) Compliance to ISO 14397-1:2007 Sections 1 thru 5.

Other buckets are available and offerings vary by region. Consult your local Cat dealer for further details.

Linkage			Aggregate Handler Linkage						
Bucket Type				Flat Floo	or – Pin-On				
Edge Type		Bolt-On Cutting Edges	Teeth and Segments	Tips	Bolt-On Cutting Edges	Teeth and Segments	Tips		
Capacity – Rated	$m^3$	4.60	4.60	4.40	4.80	4.80	4.60		
	yd³	6.00	6.00	5.75	6.25	6.25	6.00		
Capacity – Rated at 110% Fill Factor	m <sup>3</sup>	5.10	5.10	4.80	5.30	5.30	5.10		
	$yd^3$	6.75	6.75	6.25	7.00	7.00	6.75		
Width	mm	3220	3271	3271	3220	3271	3271		
	ft/in	10'6"	10'8"	10'8"	10'6"	10'8"	10'8"		
16† Dump Clearance at Maximum Lift	mm	3125	2962	2962	3104	2941	2941		
and 45° Discharge	ft/in	10'3"	9'8"	9'8"	10'2"	9'7"	9'7"		
17† Reach at Maximum Lift and	mm	1248	1375	1375	1269	1396	1396		
45° Discharge	ft/in	4'1"	4'6"	4'6"	4'1"	4'6"	4'6"		
Reach at Level Lift Arm and	mm	2976	3181	3181	3006	3211	3211		
Bucket Level	ft/in	9'9"	10'5"	10'5"	9'10"	10'6"	10'6"		
A† Digging Depth	mm	98	98	68	98	98	68		
	in	3.8"	3.8"	2.6"	3.8"	3.8"	2.6"		
12† Overall Length	mm	9226	9450	9450	9256	9480	9480		
	ft/in	30'4"	31'1"	31'1"	30'5"	31'2"	31'2"		
<b>B</b> † Overall Height with Bucket at	mm	6164	6167	6167	6198	6198	6198		
Maximum Lift	ft/in	20'3"	20'3"	20'3"	20'5"	20'5"	20'5"		
Loader Clearance Circle Radius	mm	7599	7687	7687	7607	7696	7696		
with Bucket at Carry Position	ft/in	25'0"	25'3"	25'3"	25'0"	25'3"	25'3"		
Static Tipping Load, Straight	kg	19 722	19 624	19 986	19 756	19 571	19 817		
(With tire deflection)	lb	43,467	43,253	44,050	43,543	43,135	43,677		
Static Tipping Load, Straight	kg	20 973	20 881	21 256	21 020	20 833	21 081		
(No tire deflection)	lb	46,225	46,022	46,849	46,329	45,917	46,464		
Static Tipping Load,	kg	17 172	17 066	17 409	17 199	17 014	17 242		
Articulated (With tire deflection)	lb	37,849	37,614	38,369	37,908	37,499	38,001		
Static Tipping Load, Articulated	kg	18 448	18 347	18 703	18 488	18 301	18 529		
(No tire deflection)	lb	40,661	40,437	41,221	40,747	40,335	40,839		
Breakout Force(§)	kN	201	199	213	196	195	208		
<u>~</u>	lbf	45,166	44,876	47,895	44,213	43,906	46,811		
Operating Weight*	kg	25 503	25 623	25 460	25 519	25 657	25 494		
	lb	56,209	56,472	56,113	56,244	56,548	56,188		

<sup>\*</sup> Static tipping loads and operating weights shown are based on a machine configuration with Bridgestone 26.5R25 VJT L3 radial tires, full fluids, operator, standard counterweight, ride control, cold start, roading fenders, Product Link, manual diff lock/open axles (front and rear), power train guard, secondary steering and sound suppression.

<sup>†</sup> Illustration shown with Dimension charts.

<sup>\*\*\*</sup> Rock bucket specifications are given on Bridgestone 26.5R25 VSDL L5 radial tires.

<sup>(§)</sup> Measured 100 mm (4") behind tip of cutting edge with bucket hinge pin as pivot point in accordance with ISO 14397-2:2007.

<sup>(</sup>With tire deflection) Full compliance to ISO 14397-1:2007 Sections 1 thru 6, which requires 2% verification between calculations and testing.

<sup>(</sup>No tire deflection) Compliance to ISO 14397-1:2007 Sections 1 thru 5.

Other buckets are available and offerings vary by region. Consult your local Cat dealer for further details.

Linkage				Aggregate Ha	andler Linkage		
Bucket Type				Flat Floo	r – Pin-On		
Edge Type		Bolt-On Cutting Edges	Teeth and Segments	Tips	Bolt-On Cutting Edges	Teeth and Segments	Tips
Capacity – Rated	m <sup>3</sup>	5.00	5.00	4.80	5.20	5.20	4.97
	$yd^3$	6.50	6.50	6.25	6.75	6.75	6.50
Capacity – Rated at 110% Fill Factor	$m^3$	5.50	5.50	5.30	5.70	5.70	5.50
	$yd^3$	7.25	7.25	7.00	7.50	7.50	7.25
Width	mm	3220	3271	3271	3220	3271	3271
	ft/in	10'6"	10'8"	10'8"	10'6"	10'8"	10'8"
16† Dump Clearance at Maximum Lift	mm	3075	2913	2913	3054	2891	2891
and 45° Discharge	ft/in	10'1"	9'6"	9'6"	10'0"	9'5"	9'5"
17† Reach at Maximum Lift and	mm	1297	1424	1424	1318	1445	1445
45° Discharge	ft/in	4'3"	4'8"	4'8"	4'3"	4'8"	4'8"
Reach at Level Lift Arm and	mm	3046	3251	3251	3076	3281	3281
Bucket Level	ft/in	9'11"	10'8"	10'8"	10'1"	10'9"	10'9"
A† Digging Depth	mm	98	98	68	98	98	68
	in	3.8"	3.8"	2.6"	3.8"	3.8"	2.6"
12† Overall Length	mm	9296	9520	9520	9326	9550	9550
	ft/in	30'6"	31'3"	31'3"	30'8"	31'4"	31'4"
<b>B</b> † Overall Height with Bucket at	mm	6228	6228	6228	6270	6270	6270
Maximum Lift	ft/in	20'6"	20'6"	20'6"	20'7"	20'7"	20'7"
Loader Clearance Circle Radius	mm	7618	7707	7707	7626	7715	7715
with Bucket at Carry Position	ft/in	25'0"	25'4"	25'4"	25'1"	25'4"	25'4"
Static Tipping Load, Straight	kg	19 680	19 494	19 836	19 626	19 439	19 793
(With tire deflection)	lb	43,376	42,966	43,720	43,257	42,845	43,624
Static Tipping Load, Straight	kg	20 952	20 764	21 118	20 904	20 715	21 081
(No tire deflection)	lb	46,179	45,764	46,545	46,072	45,655	46,464
Static Tipping Load,	kg	17 125	16 939	17 262	17 072	16 885	17 220
Articulated (With tire deflection)	lb	37,744	37,334	38,047	37,628	37,215	37,954
Static Tipping Load, Articulated	kg	18 421	18 233	18 568	18 374	18 185	18 533
(No tire deflection)	lb	40,601	40,186	40,924	40,497	40,080	40,846
Breakout Force(§)	kN	191	189	202	187	185	197
•	lbf	42,965	42,658	45,423	42,071	41,764	44,432
Operating Weight*	kg	25 569	25 707	25 544	25 604	25 742	25 579
	lb	56,354	56,658	56,298	56,431	56,735	56,375

<sup>\*</sup> Static tipping loads and operating weights shown are based on a machine configuration with Bridgestone 26.5R25 VJT L3 radial tires, full fluids, operator, standard counterweight, ride control, cold start, roading fenders, Product Link, manual diff lock/open axles (front and rear), power train guard, secondary steering and sound suppression.

<sup>†</sup> Illustration shown with Dimension charts.

<sup>\*\*\*</sup>Rock bucket specifications are given on Bridgestone 26.5R25 VSDL L5 radial tires.

<sup>(§)</sup> Measured 100 mm (4") behind tip of cutting edge with bucket hinge pin as pivot point in accordance with ISO 14397-2:2007.

<sup>(</sup>With tire deflection) Full compliance to ISO 14397-1:2007 Sections 1 thru 6, which requires 2% verification between calculations and testing.

<sup>(</sup>No tire deflection) Compliance to ISO 14397-1:2007 Sections 1 thru 5.

Other buckets are available and offerings vary by region. Consult your local Cat dealer for further details.

#### **Operating Specifications – Buckets (continued)**

Linkage		Aggregate Handler Linkage								
Bucket Type		Flat Flo	or – Pin-On – BO	GE – STD	Flat F	loor – Pin-On – STD – FMT	BGE –			
Edge Type		Bolt-On Cutting Edges	Bolt-On Cutting Edges	Bolt-On Cutting Edges	Tips	Tips	Tips			
Capacity – Rated	m <sup>3</sup>	4.60	4.80	5.00	4.40	4.80	5.00			
	$yd^3$	6.00	6.25	6.50	5.75	6.25	6.50			
Capacity – Rated at 110% Fill Factor	$m^3$	5.10	5.30	5.50	4.80	5.30	5.50			
	$yd^3$	6.75	7.00	7.25	6.25	7.00	7.25			
Width	mm	3220	3220	3238	3312	3312	3312			
	ft/in	10'6"	10'6"	10'7"	10'10"	10'10"	10'10"			
16† Dump Clearance at Maximum Lift	mm	3121	3104	3075	2981	2935	2914			
and 45° Discharge	ft/in	10'2"	10'2"	10'1"	9'9"	9'7"	9'6"			
17† Reach at Maximum Lift and	mm	1251	1269	1297	1425	1471	1492			
45° Discharge	ft/in	4'1"	4'1"	4'3"	4'8"	4'9"	4'10"			
Reach at Level Lift Arm and	mm	2981	3006	3046	3203	3268	3298			
Bucket Level	ft/in	9'9"	9'10"	9'11"	10'6"	10'8"	10'9"			
A† Digging Depth	mm	98	98	98	73	73	73			
	in	3.8"	3.8"	3.8"	2.8"	2.8"	2.8"			
12† Overall Length	mm	9231	9256	9296	9435	9500	9530			
	ft/in	30'4"	30'5"	30'6"	31'0"	31'3"	31'4"			
B† Overall Height with Bucket at	mm	6202	6192	6218	6202	6263	6263			
Maximum Lift	ft/in	20'5"	20'4"	20'5"	20'5"	20'7"	20'7"			
Loader Clearance Circle Radius	mm	7600	7607	7626	7694	7712	7721			
with Bucket at Carry Position	ft/in	25'0"	25'0"	25'1"	25'3"	25'4"	25'4"			
Static Tipping Load, Straight	kg	18 928	19 133	19 040	19 094	19 218	19 103			
(With tire deflection)	lb	41,718	42,169	41,964	42,085	42,356	42,104			
Static Tipping Load, Straight	kg	20 144	20 380	20 292	20 322	20 489	20 375			
(No tire deflection)	lb	44,398	44,918	44,724	44,790	45,159	44,907			
Static Tipping Load,	kg	16 408	16 586	16 496	16 556	16 651	16 541			
Articulated (With tire deflection)	lb	36,164	36,556	36,357	36,490	36,700	36,457			
Static Tipping Load, Articulated	kg	17 650	17 857	17 773	17 809	17 947	17 837			
(No tire deflection)	lb	38,901	39,358	39,172	39,251	39,556	39,313			
Breakout Force(§)	kN	198	194	189	209	199	195			
	lbf	44,511	43,774	42,543	47,132	44,895	43,864			
Operating Weight*	kg	26 023	26 000	26 063	26 007	26 063	26 135			
	lb	57,355	57,304	57,443	57,319	57,443	57,601			

<sup>\*</sup> Static tipping loads and operating weights shown are based on a machine configuration with Bridgestone 26.5R25 VJT L3 radial tires, full fluids, operator, standard counterweight, ride control, cold start, roading fenders, Product Link, manual diff lock/open axles (front and rear), power train guard, secondary steering and sound suppression.

<sup>†</sup> Illustration shown with Dimension charts.

<sup>\*\*\*</sup>Rock bucket specifications are given on Bridgestone 26.5R25 VSDL L5 radial tires.

<sup>(§)</sup> Measured 100 mm (4") behind tip of cutting edge with bucket hinge pin as pivot point in accordance with ISO 14397-2:2007.

<sup>(</sup>With tire deflection) Full compliance to ISO 14397-1:2007 Sections 1 thru 6, which requires 2% verification between calculations and testing.

<sup>(</sup>No tire deflection) Compliance to ISO 14397-1:2007 Sections 1 thru 5.

Linkage		Aggregate Handler Linkage								
Bucket Type				Flat Floor – Pi	n-On – Abrasion					
Edge Type		Bolt-On Cutting Edges	Teeth and Segments	Tips	Bolt-On Cutting Edges	Teeth and Segments	Tips			
Capacity – Rated	m <sup>3</sup>	4.60	4.60	4.40	4.80	4.80	4.60			
	$yd^3$	6.00	6.00	5.75	6.25	6.25	6.00			
Capacity – Rated at 110% Fill Factor	$m^3$	5.10	5.10	4.80	5.30	5.30	5.10			
	$yd^3$	6.75	6.75	6.25	7.00	7.00	6.75			
Width	mm	3220	3271	3271	3220	3271	3271			
	ft/in	10'6"	10'8"	10'8"	10'6"	10'8"	10'8"			
<b>16</b> † Dump Clearance at Maximum Lift	mm	3125	2962	2962	3104	2941	2941			
and 45° Discharge	ft/in	10'3"	9'8"	9'8"	10'2"	9'7"	9'7"			
17† Reach at Maximum Lift and	mm	1248	1375	1375	1269	1396	1396			
45° Discharge	ft/in	4'1"	4'6"	4'6"	4'1"	4'6"	4'6"			
Reach at Level Lift Arm and	mm	2976	3181	3181	3006	3211	3211			
Bucket Level	ft/in	9'9"	10'5"	10'5"	9'10"	10'6"	10'6"			
A† Digging Depth	mm	98	98	68	98	98	68			
	in	3.8"	3.8"	2.6"	3.8"	3.8"	2.6"			
12† Overall Length	mm	9226	9450	9450	9256	9480	9480			
· -	ft/in	30'4"	31'1"	31'1"	30'5"	31'2"	31'2"			
<b>B</b> † Overall Height with Bucket at	mm	6167	6167	6167	6198	6198	6198			
Maximum Lift	ft/in	20'3"	20'3"	20'3"	20'5"	20'5"	20'5"			
Loader Clearance Circle Radius	mm	7599	7687	7687	7607	7696	7696			
with Bucket at Carry Position	ft/in	25'0"	25'3"	25'3"	25'0"	25'3"	25'3"			
Static Tipping Load, Straight	kg	19 665	19 480	19 819	19 608	19 423	19 789			
(With tire deflection)	lb	43,342	42,935	43,681	43,217	42,809	43,616			
Static Tipping Load, Straight	kg	20 922	20 736	21 086	20 871	20 684	21 065			
(No tire deflection)	lb	46,114	45,703	46,474	46,001	45,589	46,428			
Static Tipping Load,	kg	17 107	16 922	17 241	17 051	16 866	17 213			
Articulated (With tire deflection)	lb	37,704	37,297	38,001	37,581	37,172	37,938			
Static Tipping Load, Articulated	kg	18 389	18 202	18 533	18 339	18 151	18 513			
(No tire deflection)	lb	40,529	40,119	40,846	40,419	40,006	40,803			
Breakout Force(§)	kN	200	199	212	196	194	207			
W/	lbf	45,052	44,745	47,755	44,075	43,768	46,666			
Operating Weight*	kg	25 626	25 764	25 601	25 663	25 801	25 638			
1 0 0	8									

<sup>\*</sup> Static tipping loads and operating weights shown are based on a machine configuration with Bridgestone 26.5R25 VJT L3 radial tires, full fluids, operator, standard counterweight, ride control, cold start, roading fenders, Product Link, manual diff lock/open axles (front and rear), power train guard, secondary steering and sound suppression.

<sup>†</sup> Illustration shown with Dimension charts.

<sup>\*\*\*</sup>Rock bucket specifications are given on Bridgestone 26.5R25 VSDL L5 radial tires.

<sup>(§)</sup> Measured 100 mm (4") behind tip of cutting edge with bucket hinge pin as pivot point in accordance with ISO 14397-2:2007.

<sup>(</sup>With tire deflection) Full compliance to ISO 14397-1:2007 Sections 1 thru 6, which requires 2% verification between calculations and testing.

<sup>(</sup>No tire deflection) Compliance to ISO 14397-1:2007 Sections 1 thru 5.

Other buckets are available and offerings vary by region. Consult your local Cat dealer for further details.

### **Operating Specifications – Buckets (continued)**

Linkage		Aggregate Handler Linkage								
Bucket Type				Flat Floo	or – Pin-On –	Abrasion				
Edge Type		Bolt-On Cutting Edges	Teeth and Segments	Tips	Bolt-On Cutting Edges	Teeth and Segments	Tips	Bolt-On Cutting Edges		
Capacity – Rated	$m^3$	5.00	5.00	4.80	5.20	5.20	4.97	5.40		
	$yd^3$	6.50	6.50	6.25	6.75	6.75	6.50	7.00		
Capacity - Rated at 110% Fill Factor	$m^3$	5.50	5.50	5.30	5.70	5.70	5.50	5.90		
	$yd^3$	7.25	7.25	7.00	7.50	7.50	7.25	7.75		
Width	mm	3220	3271	3271	3220	3271	3271	3230		
	ft/in	10'6"	10'8"	10'8"	10'6"	10'8"	10'8"	10'7"		
16† Dump Clearance at Maximum Lift	mm	3075	2913	2913	3054	2891	2891	3026		
and 45° Discharge	ft/in	10'1"	9'6"	9'6"	10'0"	9'5"	9'5"	9'11"		
17† Reach at Maximum Lift and	mm	1297	1424	1424	1318	1445	1445	1340		
45° Discharge	ft/in	4'3"	4'8"	4'8"	4'3"	4'8"	4'8"	4'4"		
Reach at Level Lift Arm and	mm	3046	3251	3251	3076	3281	3281	3111		
Bucket Level	ft/in	9'11"	10'8"	10'8"	10'1"	10'9"	10'9"	10'2"		
A† Digging Depth	mm	98	98	68	98	98	68	103		
	in	3.8"	3.8"	2.6"	3.8"	3.8"	2.6"	4"		
12† Overall Length	mm	9296	9520	9520	9326	9550	9550	9365		
	ft/in	30'6"	31'3"	31'3"	30'8"	31'4"	31'4"	30'9"		
<b>B</b> † Overall Height with Bucket at	mm	6239	6239	6239	6270	6270	6270	6311		
Maximum Lift	ft/in	20'6"	20'6"	20'6"	20'7"	20'7"	20'7"	20'9"		
Loader Clearance Circle Radius	mm	7618	7707	7707	7626	7715	7715	7642		
with Bucket at Carry Position	ft/in	25'0"	25'4"	25'4"	25'1"	25'4"	25'4"	25'1"		
Static Tipping Load, Straight	kg	19 524	19 338	19 674	19 466	19 279	19 614	19 408		
(With tire deflection)	lb	43,032	42,622	43,362	42,903	42,491	43,229	42,776		
Static Tipping Load, Straight	kg	20 795	20 606	20 954	20 742	20 553	20 899	20 691		
(No tire deflection)	lb	45,832	45,417	46,183	45,715	45,299	46,063	45,603		
Static Tipping Load,	kg	16 969	16 782	17 100	16 912	16 724	17 041	16 855		
Articulated (With tire deflection)	lb	37,400	36,989	37,688	37,274	36,861	37,559	37,150		
Static Tipping Load, Articulated	kg	18 264	18 076	18 404	18 212	18 023	18 351	18 163		
(No tire deflection)	lb	40,254	39,839	40,562	40,140	39,723	40,445	40,031		
Breakout Force(§)	kN	190	189	201	186	185	197	181		
	lbf	42,821	42,514	45,271	41,923	41,616	44,276	40,848		
Operating Weight*	kg	25 719	25 857	25 694	25 758	25 896	25 733	25 767		
	lb	56,684	56,988	56,629	56,770	57,074	56,714	56,790		

<sup>\*</sup> Static tipping loads and operating weights shown are based on a machine configuration with Bridgestone 26.5R25 VJT L3 radial tires, full fluids, operator, standard counterweight, ride control, cold start, roading fenders, Product Link, manual diff lock/open axles (front and rear), power train guard, secondary steering and sound suppression.

(No tire deflection) Compliance to ISO 14397-1:2007 Sections 1 thru 5.

<sup>†</sup> Illustration shown with Dimension charts.

<sup>\*\*\*</sup>Rock bucket specifications are given on Bridgestone 26.5R25 VSDL L5 radial tires.

<sup>(§)</sup> Measured 100 mm (4") behind tip of cutting edge with bucket hinge pin as pivot point in accordance with ISO 14397-2:2007.

<sup>(</sup>With tire deflection) Full compliance to ISO 14397-1:2007 Sections 1 thru 6, which requires 2% verification between calculations and testing.

Linkage		Aggregate Handler Linkage								
Bucket Type			at Floor – Pin-O Abrasion – BGE			at Floor — Pin-Oı rasion — BGE — F				
Edge Type		Bolt-On Cutting Edges	Bolt-On Cutting Edges	Bolt-On Cutting Edges	Tips	Tips	Tips			
Capacity – Rated	m <sup>3</sup>	4.60	4.80	5.00	4.60	4.80	5.00			
	yd³	6.00	6.25	6.50	6.00	6.25	6.50			
Capacity – Rated at 110% Fill Factor	m <sup>3</sup>	5.10	5.30	5.50	5.10	5.30	5.50			
	$yd^3$	6.75	7.00	7.25	6.75	7.00	7.25			
Width	mm	3220	3220	3220	3311	3311	3311			
	ft/in	10'6"	10'6"	10'6"	10'10"	10'10"	10'10"			
6† Dump Clearance at Maximum Lift	mm	3121	3104	3090	2959	2931	2910			
and 45° Discharge	ft/in	10'2"	10'2"	10'1"	9'8"	9'7"	9'6"			
7† Reach at Maximum Lift and	mm	1251	1269	1283	1438	1467	1488			
45° Discharge	ft/in	4'1"	4'1"	4'2"	4'8"	4'9"	4'10"			
Reach at Level Lift Arm and	mm	2981	3006	3026	3228	3268	3298			
Bucket Level	ft/in	9'9"	9'10"	9'11"	10'7"	10'8"	10'9"			
A† Digging Depth	mm	98	98	98	73	73	73			
	in	3.8"	3.8"	3.8"	2.8"	2.8"	2.8"			
2† Overall Length	mm	9231	9256	9276	9465	9505	9535			
,	ft/in	30'4"	30'5"	30'6"	31'1"	31'3"	31'4"			
B† Overall Height with Bucket at	mm	6205	6192	6292	6192	6231	6263			
Maximum Lift	ft/in	20'5"	20'4"	20'8"	20'4"	20'6"	20'7"			
Loader Clearance Circle Radius	mm	7600	7607	7612	7703	7714	7722			
with Bucket at Carry Position	ft/in	25'0"	25'0"	25'0"	25'4"	25'4"	25'5"			
Static Tipping Load, Straight	kg	18 929	19 137	19 118	19 346	19 245	19 177			
(With tire deflection)	lb	41,719	42,179	42,136	42,638	42,417	42,266			
Static Tipping Load, Straight	kg	20 144	20 385	20 382	20 614	20 521	20 459			
(No tire deflection)	lb	44,399	44,929	44,922	45,435	45,228	45,091			
Static Tipping Load,	kg	16 409	16 590	16 565	16 769	16 671	16 604			
Articulated (With tire deflection)	lb	36,166	36,566	36,510	36,961	36,743	36,596			
Static Tipping Load, Articulated	kg	17 650	17 862	17 854	18 062	17 971	17 910			
(No tire deflection)	lb	38,902	39,369	39,350	39,810	39,608	39,474			
Breakout Force(§)	kN	198	194	191	205	199	195			
	lbf	44,510	43,802	43,113	46,268	44,860	43,864			
Operating Weight*	kg	26 022	26 005	26 060	26 025	26 093	26 137			
	lb	57,352	57,315	57,436	57,358	57,509	57,605			

<sup>\*</sup> Static tipping loads and operating weights shown are based on a machine configuration with Bridgestone 26.5R25 VJT L3 radial tires, full fluids, operator, standard counterweight, ride control, cold start, roading fenders, Product Link, manual diff lock/open axles (front and rear), power train guard, secondary steering and sound suppression.

<sup>†</sup> Illustration shown with Dimension charts.

<sup>\*\*\*</sup>Rock bucket specifications are given on Bridgestone 26.5R25 VSDL L5 radial tires.

<sup>(§)</sup> Measured 100 mm (4") behind tip of cutting edge with bucket hinge pin as pivot point in accordance with ISO 14397-2:2007.

<sup>(</sup>With tire deflection) Full compliance to ISO 14397-1:2007 Sections 1 thru 6, which requires 2% verification between calculations and testing.

<sup>(</sup>No tire deflection) Compliance to ISO 14397-1:2007 Sections 1 thru 5.

Other buckets are available and offerings vary by region. Consult your local Cat dealer for further details.

#### **Operating Specifications – Buckets (continued)**

Linkage			Aggregate Ha	ndler Linkage	
Bucket Type			Flat Floor – Pin-On – Abrasion Narrow		Flat Floor – Pin-On – Light Material
Edge Type		Bolt-On Cutting Edges	Teeth and Segments	Tips	Bolt-On Cutting Edges
Capacity – Rated	m <sup>3</sup>	4.80	4.80	4.60	10.00
	$yd^3$	6.25	6.25	6.00	13.00
Capacity – Rated at 110% Fill Factor	m <sup>3</sup>	5.30	5.30	5.10	10.90
	$yd^3$	7.00	7.00	6.75	14.25
Width	mm	2995	3050	3050	3943
	ft/in	9'9"	10'0"	10'0"	12'11"
6† Dump Clearance at Maximum Lift	mm	3027	2863	2863	2818
and 45° Discharge	ft/in	9'11"	9'4"	9'4"	9'2"
17† Reach at Maximum Lift and	mm	1339	1467	1467	1525
45° Discharge	ft/in	4'4"	4'9"	4'9"	5'0"
Reach at Level Lift Arm and	mm	3110	3316	3316	3389
Bucket Level	ft/in	10'2"	10'10"	10'10"	11'1"
A† Digging Depth	mm	103	98	68	119
	in	4"	3.8"	2.6"	4.7"
2† Overall Length	mm	9364	9589	9589	9655
	ft/in	30'9"	31'6"	31'6"	31'9"
<b>B</b> † Overall Height with Bucket at	mm	6336	6336	6336	6690
Maximum Lift	ft/in	20'10"	20'10"	20'10"	22'0"
Loader Clearance Circle Radius	mm	7535	7628	7628	8046
with Bucket at Carry Position	ft/in	24'9"	25'1"	25'1"	26'5"
Static Tipping Load, Straight	kg	19 223	18 923	19 254	19 503
(With tire deflection)	lb	42,369	41,707	42,435	42,985
Static Tipping Load, Straight	kg	20 478	20 172	20 516	20 887
(No tire deflection)	lb	45,134	44,460	45,218	46,036
Static Tipping Load,	kg	16 700	16 400	16 712	16 955
Articulated (With tire deflection)	lb	36,808	36,145	36,834	37,368
Static Tipping Load, Articulated	kg	17 980	17 674	18 000	18 362
(No tire deflection)	lb	39,628	38,954	39,672	40,471
Breakout Force(§)	kN	182	179	190	153
	lbf	40,959	40,368	42,810	34,556
Operating Weight*	kg	25 758	25 930	25 784	25 531
- L	lb	56,771	57,150	56,828	56,270

<sup>\*</sup> Static tipping loads and operating weights shown are based on a machine configuration with Bridgestone 26.5R25 VJT L3 radial tires, full fluids, operator, standard counterweight, ride control, cold start, roading fenders, Product Link, manual diff lock/open axles (front and rear), power train guard, secondary steering and sound suppression.

(With tire deflection) Full compliance to ISO 14397-1:2007 Sections 1 thru 6, which requires 2% verification between calculations and testing.

(No tire deflection) Compliance to ISO 14397-1:2007 Sections 1 thru 5.

<sup>†</sup> Illustration shown with Dimension charts.

<sup>\*\*\*</sup>Rock bucket specifications are given on Bridgestone 26.5R25 VSDL L5 radial tires.

<sup>(§)</sup> Measured 100 mm (4") behind tip of cutting edge with bucket hinge pin as pivot point in accordance with ISO 14397-2:2007.

Linkage			1	Aggregate Ha	ndler Linkag	e	
Bucket Type			FI	lat Floor – Ho	ok-On – Fusio	on	
Edge Type		Bolt-On Cutting Edges	Teeth and Segments	Tips	Bolt-On Cutting Edges	Teeth and Segments	Tips
Capacity – Rated	m <sup>3</sup>	4.40	4.40	4.20	4.60	4.60	4.40
	yd³	5.75	5.75	5.50	6.00	6.00	5.75
Capacity – Rated at 110% Fill Factor	$m^3$	4.80	4.80	4.60	5.10	5.10	4.80
	$yd^3$	6.25	6.25	6.00	6.75	6.75	6.25
Width	mm	3220	3271	3271	3220	3271	3271
	ft/in	10'6"	10'8"	10'8"	10'6"	10'8"	10'8"
<b>16</b> † Dump Clearance at Maximum Lift	mm	3100	2937	2937	3074	2912	2912
and 45° Discharge	ft/in	10'2"	9'7"	9'7"	10'1"	9'6"	9'6"
17† Reach at Maximum Lift and	mm	1272	1399	1399	1298	1425	1425
45° Discharge	ft/in	4'2"	4'7"	4'7"	4'3"	4'8"	4'8"
Reach at Level Lift Arm and	mm	3011	3216	3216	3047	3252	3252
Bucket Level	ft/in	9'10"	10'6"	10'6"	9'11"	10'8"	10'8"
A† Digging Depth	mm	98	98	68	98	98	68
	in	3.8"	3.8"	2.6"	3.8"	3.8"	2.6"
12† Overall Length	mm	9261	9485	9485	9297	9521	9521
	ft/in	30'5"	31'2"	31'2"	30'7"	31'3"	31'3"
<b>B</b> † Overall Height with Bucket at	mm	6201	6201	6201	6204	6204	6204
Maximum Lift	ft/in	20'5"	20'5"	20'5"	20'5"	20'5"	20'5"
Loader Clearance Circle Radius	mm	7625	7719	7719	7636	7730	7730
with Bucket at Carry Position	ft/in	25'1"	25'4"	25'4"	25'1"	25'5"	25'5"
Static Tipping Load, Straight	kg	18 924	18 743	19 099	19 118	18 934	19 295
(With tire deflection)	lb	41,709	41,310	42,094	42,136	41,731	42,526
Static Tipping Load, Straight	kg	20 141	19 958	20 328	20 359	20 173	20 549
(No tire deflection)	lb	44,391	43,988	44,803	44,872	44,463	45,290
Static Tipping Load,	kg	16 425	16 244	16 581	16 597	16 413	16 756
Articulated (With tire deflection)	lb	36,201	35,802	36,545	36,581	36,176	36,930
Static Tipping Load, Articulated	kg	17 668	17 485	17 836	17 864	17 678	18 034
(No tire deflection)	lb	38,940	38,537	39,310	39,372	38,963	39,748
Breakout Force(§)	kN	195	194	206	191	190	202
	lbf	43,922	43,615	46,495	43,094	42,787	45,557
Operating Weight*	kg	25 968	26 106	25 943	25 950	26 088	25 925
	lb	57,233	57,537	57,177	57,194	57,498	57,138

<sup>\*</sup>Static tipping loads and operating weights shown are based on a machine configuration with Bridgestone 26.5R25 VJT L3 radial tires, full fluids, operator, standard counterweight, ride control, cold start, roading fenders, Product Link, manual diff lock/open axles (front and rear), power train guard, secondary steering and sound suppression.

<sup>†</sup> Illustration shown with Dimension charts.

<sup>\*\*\*</sup>Rock bucket specifications are given on Bridgestone 26.5R25 VSDL L5 radial tires.

<sup>(§)</sup> Measured 100 mm (4") behind tip of cutting edge with bucket hinge pin as pivot point in accordance with ISO 14397-2:2007.

<sup>(</sup>With tire deflection) Full compliance to ISO 14397-1:2007 Sections 1 thru 6, which requires 2% verification between calculations and testing.

<sup>(</sup>No tire deflection) Compliance to ISO 14397-1:2007 Sections 1 thru 5.

Other buckets are available and offerings vary by region. Consult your local Cat dealer for further details.

#### **Operating Specifications – Buckets (continued)**

Linkage		Aggregate Handler Linkage								
Bucket Type			FI	at Floor – Ho	ok-On – Fusio	on				
Edge Type		Bolt-On Cutting Edges	Teeth and Segments	Tips	Bolt-On Cutting Edges	Teeth and Segments	Tips			
Capacity – Rated	m <sup>3</sup>	4.80	4.80	4.60	5.20	5.20	4.97			
	$yd^3$	6.25	6.25	6.00	6.75	6.75	6.50			
Capacity - Rated at 110% Fill Factor	$m^3$	5.30	5.30	5.10	5.70	5.70	5.50			
	$yd^3$	7.00	7.00	6.75	7.50	7.50	7.25			
Width	mm	3220	3271	3271	3220	3271	3271			
	ft/in	10'6"	10'8"	10'8"	10'6"	10'8"	10'8"			
<b>16</b> † Dump Clearance at Maximum Lift	mm	3053	2890	2890	3004	2841	2841			
and 45° Discharge	ft/in	10'0"	9'5"	9'5"	9'10"	9'3"	9'3"			
17† Reach at Maximum Lift and	mm	1319	1446	1446	1369	1496	1496			
45° Discharge	ft/in	4'3"	4'8"	4'8"	4'5"	4'10"	4'10"			
Reach at Level Lift Arm and	mm	3077	3282	3282	3147	3352	3352			
Bucket Level	ft/in	10'1"	10'9"	10'9"	10'3"	10'11"	10'11"			
A† Digging Depth	mm	98	98	68	98	98	68			
	in	3.8"	3.8"	2.6"	3.8"	3.8"	2.6"			
12† Overall Length	mm	9327	9551	9551	9397	9621	9621			
	ft/in	30'8"	31'5"	31'5"	30'10"	31'7"	31'7"			
<b>B</b> † Overall Height with Bucket at	mm	6236	6236	6236	6307	6307	6307			
Maximum Lift	ft/in	20'6"	20'6"	20'6"	20'9"	20'9"	20'9"			
Loader Clearance Circle Radius	mm	7645	7739	7739	7666	7760	7760			
with Bucket at Carry Position	ft/in	25'1"	25'5"	25'5"	25'2"	25'6"	25'6"			
Static Tipping Load, Straight	kg	19 064	18 879	19 239	18 932	18 746	19 105			
(With tire deflection)	lb	42,017	41,611	42,404	41,727	41,317	42,107			
Static Tipping Load, Straight	kg	20 311	20 124	20 498	20 191	20 003	20 376			
(No tire deflection)	lb	44,765	44,354	45,179	44,502	44,087	44,909			
Static Tipping Load,	kg	16 545	16 360	16 702	16 416	16 230	16 570			
Articulated (With tire deflection)	lb	36,466	36,059	36,811	36,181	35,770	36,521			
Static Tipping Load, Articulated	kg	17 816	17 630	17 985	17 700	17 511	17 866			
(No tire deflection)	lb	39,268	38,857	39,640	39,011	38,596	39,377			
Breakout Force(§)	kN	187	186	198	179	177	188			
	lbf	42,201	41,894	44,567	40,229	39,922	42,388			
Operating Weight*	kg	25 985	26 123	25 959	26 074	26 212	26 048			
	lb	57,270	57,574	57,214	57,466	57,770	57,410			

<sup>\*</sup>Static tipping loads and operating weights shown are based on a machine configuration with Bridgestone 26.5R25 VJT L3 radial tires, full fluids, operator, standard counterweight, ride control, cold start, roading fenders, Product Link, manual diff lock/open axles (front and rear), power train guard, secondary steering and sound suppression.

(No tire deflection) Compliance to ISO 14397-1:2007 Sections 1 thru 5.

<sup>†</sup> Illustration shown with Dimension charts.

<sup>\*\*\*</sup>Rock bucket specifications are given on Bridgestone 26.5R25 VSDL L5 radial tires.

<sup>(§)</sup> Measured 100 mm (4") behind tip of cutting edge with bucket hinge pin as pivot point in accordance with ISO 14397-2:2007.

 $<sup>(</sup>With tire \ deflection) \ Full \ compliance \ to \ ISO \ 14397-1:2007 \ Sections \ 1 \ thru \ 6, which \ requires \ 2\% \ verification \ between \ calculations \ and \ testing.$ 

Linkage		Aggregate Handler Linkage						
Bucket Type		Flat Floor – Hook-On – Volvo Large						
Edge Type		Bolt-On Cutting Edges	Bolt-On Cutting Edges	Bolt-On Cutting Edges				
Capacity – Rated	m <sup>3</sup>	4.20	4.60	4.80				
	$yd^3$	5.50	6.00	6.25				
Capacity – Rated at 110% Fill Factor	$m^3$	4.60	5.10	5.30				
	$yd^3$	6.00	6.75	7.00				
Width	mm	3220	3220	3230				
	ft/in	10'6"	10'6"	10'7"				
16† Dump Clearance at Maximum Lift	mm	3022	2965	2894				
and 45° Discharge	ft/in	9'10"	9'8"	9'5"				
17† Reach at Maximum Lift and	mm	1359	1416	1482				
45° Discharge	ft/in	4'5"	4'7"	4'10"				
Reach at Level Lift Arm and	mm	3127	3207	3305				
Bucket Level	ft/in	10'3"	10'6"	10'10"				
A† Digging Depth	mm	92	92	95				
	in	3.6"	3.6"	3.7"				
12† Overall Length	mm	9373	9453	9553				
	ft/in	30'9"	31'1"	31'5"				
<b>B</b> † Overall Height with Bucket at	mm	6276	6357	6443				
Maximum Lift	ft/in	20'8"	20'11"	21'2"				
Loader Clearance Circle Radius	mm	7643	7667	7688				
with Bucket at Carry Position	ft/in	25'1"	25'2"	25'3"				
Static Tipping Load, Straight	kg	17 963	17 793	17 546				
(With tire deflection)	lb	39,591	39,216	38,672				
Static Tipping Load, Straight	kg	19 120	18 959	18 736				
(No tire deflection)	1b	42,142	41,785	41,294				
Static Tipping Load,	kg	15 559	15 396	15 153				
Articulated (With tire deflection)	lb	34,293	33,933	33,399				
Static Tipping Load, Articulated	kg	16 745	16 590	16 372				
(No tire deflection)	lb	36,906	36,565	36,084				
Breakout Force(§)	kN	178	169	158				
	lbf	40,167	38,074	35,650				
Operating Weight*	kg	26 130	26 223	26 396				
<del>-</del>	lb	57,591	57,796	58,177				

<sup>\*</sup>Static tipping loads and operating weights shown are based on a machine configuration with Bridgestone 26.5R25 VJT L3 radial tires, full fluids, operator, standard counterweight, ride control, cold start, roading fenders, Product Link, manual diff lock/open axles (front and rear), power train guard, secondary steering and sound suppression.

<sup>†</sup> Illustration shown with Dimension charts.

<sup>\*\*\*</sup>Rock bucket specifications are given on Bridgestone 26.5R25 VSDL L5 radial tires.

<sup>(§)</sup> Measured 100 mm (4") behind tip of cutting edge with bucket hinge pin as pivot point in accordance with ISO 14397-2:2007.

<sup>(</sup>With tire deflection) Full compliance to ISO 14397-1:2007 Sections 1 thru 6, which requires 2% verification between calculations and testing.

<sup>(</sup>No tire deflection) Compliance to ISO 14397-1:2007 Sections 1 thru 5.

Other buckets are available and offerings vary by region. Consult your local Cat dealer for further details.

Linkage			Aggregate Handler Linkage	
Bucket Type			High Dump — Pin-On	
Edge Type		Bolt-On Cutting Edges	Bolt-On Cutting Edges	Bolt-On Cutting Edges
Capacity – Rated	$m^3$	7.60	9.20	11.10
	yd³	10.00	12.00	14.50
Capacity - Rated at 110% Fill Factor	$m^3$	8.40	10.10	12.20
	yd³	11.00	13.25	16.00
Width	mm	3350	3656	3656
	ft/in	10'11"	11'11"	11'11"
16† Dump Clearance at Maximum Lift	mm	2645	2588	2433
and 45° Discharge	ft/in	8'8"	8'5"	7'11"
17† Reach at Maximum Lift and	mm	1728	1784	1940
45° Discharge	ft/in	5'8"	5'10"	6'4"
Reach at Level Lift Arm and	mm	3655	3735	3955
Bucket Level	ft/in	11'11"	12'3"	12'11"
A† Digging Depth	mm	68	68	68
	in	2.6"	2.6"	2.6"
12† Overall Length	mm	9905	9985	10 205
	ft/in	32'6"	32'10"	33'6"
<b>B</b> † Overall Height with Bucket at	mm	6613	6695	6919
Maximum Lift	ft/in	21'9"	22'0"	22'9"
Loader Clearance Circle Radius	mm	7880	8041	8112
with Bucket at Carry Position	ft/in	25'11"	26'5"	26'8"
Static Tipping Load, Straight	kg	17 362	17 072	16 675
(With tire deflection)	lb	38,266	37,628	36,753
Static Tipping Load, Straight	kg	18 635	18 354	17 977
(No tire deflection)	lb	41,073	40,452	39,622
Static Tipping Load,	kg	14 948	14 664	14 285
Articulated (With tire deflection)	lb	32,945	32,320	31,484
Static Tipping Load, Articulated	kg	16 249	15 974	15 615
(No tire deflection)	lb	35,814	35,207	34,416
Breakout Force(§)	kN	135	129	114
	lbf	30,510	29,009	25,826
Operating Weight*	kg	26 561	26 777	26 984
	lb	58,540	59,016	59,473

<sup>\*</sup> Static tipping loads and operating weights shown are based on a machine configuration with Bridgestone 26.5R25 VJT L3 radial tires, full fluids, operator, standard counterweight, ride control, cold start, roading fenders, Product Link, manual diff lock/open axles (front and rear), power train guard, secondary steering and sound suppression.

<sup>†</sup> Illustration shown with Dimension charts.

<sup>\*\*\*</sup> Rock bucket specifications are given on Bridgestone 26.5R25 VSDL L5 radial tires.

<sup>(§)</sup> Measured 100 mm (4") behind tip of cutting edge with bucket hinge pin as pivot point in accordance with ISO 14397-2:2007.

<sup>(</sup>With tire deflection) Full compliance to ISO 14397-1:2007 Sections 1 thru 6, which requires 2% verification between calculations and testing.

<sup>(</sup>No tire deflection) Compliance to ISO 14397-1:2007 Sections 1 thru 5.

Other buckets are available and offerings vary by region. Consult your local Cat dealer for further details.

Linkage		Aggregate Handler Linkage							
Bucket Type			High Dump – Ho	ook-On – Fusion					
Edge Type		Bolt-On Cutting Edges	Bolt-On Cutting Edges	Bolt-On Cutting Edges	Bolt-On Cutting Edges				
Capacity – Rated	$m^3$	5.35	7.60	9.20	11.10				
	$yd^3$	7.00	10.00	12.00	14.50				
Capacity - Rated at 110% Fill Factor	$m^3$	5.90	8.40	10.10	12.20				
	$yd^3$	7.75	11.00	13.25	16.00				
Width	mm	3059	3350	3656	3656				
	ft/in	10'0"	10'11"	11'11"	11'11"				
16† Dump Clearance at Maximum Lift	mm	2819	2631	2574	2418				
and 45° Discharge	ft/in	9'3"	8'7"	8'5"	7'11"				
17† Reach at Maximum Lift and	mm	1521	1742	1799	1954				
45° Discharge	ft/in	4'11"	5'8"	5'10"	6'4"				
Reach at Level Lift Arm and	mm	3385	3675	3755	3975				
Bucket Level	ft/in	11'1"	12'0"	12'3"	13'0"				
A† Digging Depth	mm	121	68	68	68				
	in	4.7"	2.6"	2.6"	2.6"				
12† Overall Length	mm	9653	9925	10 005	10 225				
	ft/in	31'9"	32'7"	32'10"	33'7"				
<b>B</b> † Overall Height with Bucket at	mm	6412	6625	6707	6931				
Maximum Lift	ft/in	21'1"	21'9"	22'1"	22'9"				
Loader Clearance Circle Radius	mm	7675	7888	8049	8121				
with Bucket at Carry Position	ft/in	25'3"	25'11"	26'5"	26'8"				
Static Tipping Load, Straight	kg	17 790	16 907	16 617	16 227				
(With tire deflection)	lb	39,209	37,264	36,625	35,764				
Static Tipping Load, Straight	kg	19 021	18 173	17 890	17 519				
(No tire deflection)	lb	41,922	40,054	39,431	38,613				
Static Tipping Load,	kg	15 348	14 503	14 219	13 845				
Articulated (With tire deflection)	lb	33,829	31,965	31,340	30,516				
Static Tipping Load, Articulated	kg	16 606	15 797	15 520	15 166				
(No tire deflection)	lb	36,600	34,816	34,207	33,427				
Breakout Force(§)	kN	152	134	127	113				
	lbf	34,302	30,153	28,675	25,545				
Operating Weight*	kg	26 459	27 040	27 256	27 463				
	lb	58,315	59,596	60,072	60,528				

<sup>\*</sup>Static tipping loads and operating weights shown are based on a machine configuration with Bridgestone 26.5R25 VJT L3 radial tires, full fluids, operator, standard counterweight, ride control, cold start, roading fenders, Product Link, manual diff lock/open axles (front and rear), power train guard, secondary steering and sound suppression.

<sup>†</sup> Illustration shown with Dimension charts.

<sup>\*\*\*</sup>Rock bucket specifications are given on Bridgestone 26.5R25 VSDL L5 radial tires.

<sup>(§)</sup> Measured 100 mm (4") behind tip of cutting edge with bucket hinge pin as pivot point in accordance with ISO 14397-2:2007.

<sup>(</sup>With tire deflection) Full compliance to ISO 14397-1:2007 Sections 1 thru 6, which requires 2% verification between calculations and testing.

<sup>(</sup>No tire deflection) Compliance to ISO 14397-1:2007 Sections 1 thru 5.

Other buckets are available and offerings vary by region. Consult your local Cat dealer for further details.

#### **Operating Specifications – Buckets (continued)**

Linkage		Aggregate Handler Linkage								
Bucket Type			High	Dump – Hook-On -	- SW					
Edge Type		Bolt-On Cutting Edges	Bolt-On Cutting Edges	Bolt-On Cutting Edges	Bolt-On Cutting Edges	Bolt-On Cutting Edges				
Capacity – Rated	m³	7.60	7.60	9.20	11.10	11.10				
	yd³	10.00	10.00	12.00	14.50	14.50				
Capacity - Rated at 110% Fill Factor	$m^3$	8.40	8.40	10.10	12.20	12.20				
	$yd^3$	11.00	11.00	13.25	16.00	16.00				
Width	mm	3350	3350	3656	3656	3656				
	ft/in	10'11"	10'11"	11'11"	11'11"	11'11"				
<b>16</b> † Dump Clearance at Maximum Lift	mm	2599	2599	2542	2387	2387				
and 45° Discharge	ft/in	8'6"	8'6"	8'4"	7'9"	7'9"				
17† Reach at Maximum Lift and	mm	1774	1774	1830	1986	1986				
45° Discharge	ft/in	5'9"	5'9"	6'0"	6'6"	6'6"				
Reach at Level Lift Arm and	mm	3720	3720	3800	4020	4020				
Bucket Level	ft/in	12'2"	12'2"	12'5"	13'2"	13'2"				
A† Digging Depth	mm	68	68	68	68	68				
	in	2.6"	2.6"	2.6"	2.6"	2.6"				
12† Overall Length	mm	9970	9970	10 050	10 270	10 270				
	ft/in	32'9"	32'9"	33'0"	33'9"	33'9"				
<b>B</b> † Overall Height with Bucket at	mm	6659	6659	6741	6964	6964				
Maximum Lift	ft/in	21'11"	21'11"	22'2"	22'11"	22'11"				
Loader Clearance Circle Radius	mm	7869	7869	8029	8096	8096				
with Bucket at Carry Position	ft/in	25'10"	25'10"	26'5"	26'7"	26'7"				
Static Tipping Load, Straight	kg	16 733	16 758	16 447	16 058	16 082				
(With tire deflection)	lb	36,880	36,934	36,249	35,392	35,446				
Static Tipping Load, Straight	kg	17 988	18 013	17 709	17 339	17 364				
(No tire deflection)	lb	39,645	39,701	39,030	38,215	38,270				
Static Tipping Load,	kg	14 349	14 374	14 069	13 697	13 722				
Articulated (With tire deflection)	lb	31,627	31,682	31,009	30,189	30,243				
Static Tipping Load, Articulated	kg	15 633	15 658	15 359	15 007	15 032				
(No tire deflection)	lb	34,455	34,510	33,853	33,076	33,130				
Breakout Force(§)	kN	130	130	124	110	110				
	lbf	29,363	29,362	27,935	24,921	24,920				
Operating Weight*	kg	27 027	26 995	27 243	27 450	27 418				
	lb	59,567	59,497	60,044	60,500	60,429				

<sup>\*</sup>Static tipping loads and operating weights shown are based on a machine configuration with Bridgestone 26.5R25 VJT L3 radial tires, full fluids, operator, standard counterweight, ride control, cold start, roading fenders, Product Link, manual diff lock/open axles (front and rear), power train guard, secondary steering and sound suppression.

<sup>†</sup> Illustration shown with Dimension charts.

<sup>\*\*\*</sup>Rock bucket specifications are given on Bridgestone 26.5R25 VSDL L5 radial tires.

<sup>(§)</sup> Measured 100 mm (4") behind tip of cutting edge with bucket hinge pin as pivot point in accordance with ISO 14397-2:2007.

<sup>(</sup>With tire deflection) Full compliance to ISO 14397-1:2007 Sections 1 thru 6, which requires 2% verification between calculations and testing.

<sup>(</sup>No tire deflection) Compliance to ISO 14397-1:2007 Sections 1 thru 5.

### **Operating Specifications – Buckets (continued)**

Linkage			Aggregate Handler Linkage					
Bucket Type			Hi	gh Dump – Hool	k-On – Volvo Lai	rge		
Edge Type		Bolt-On Cutting Edges	Bolt-On Cutting Edges	Bolt-On Cutting Edges	Bolt-On Cutting Edges	Bolt-On Cutting Edges	Bolt-On Cutting Edges	
Capacity – Rated	$m^3$	7.60	7.60	9.20	9.20	11.10	11.10	
	$yd^3$	10.00	10.00	12.00	12.00	14.50	14.50	
Capacity - Rated at 110% Fill Factor	$m^3$	8.40	8.40	10.10	10.10	12.20	12.20	
	$yd^3$	11.00	11.00	13.25	13.25	16.00	16.00	
Width	mm	3350	3350	3656	3656	3656	3656	
	ft/in	10'11"	10'11"	11'11"	11'11"	11'11"	11'11"	
16† Dump Clearance at Maximum Lift	mm	2557	2557	2501	2501	2345	2345	
and 45° Discharge	ft/in	8'4"	8'4"	8'2"	8'2"	7'8"	7'8"	
17† Reach at Maximum Lift and	mm	1834	1834	1890	1890	2046	2046	
45° Discharge	ft/in	6'0"	6'0"	6'2"	6'2"	6'8"	6'8"	
Reach at Level Lift Arm and	mm	3792	3792	3872	3872	4092	4092	
Bucket Level	ft/in	12'5"	12'5"	12'8"	12'8"	13'5"	13'5"	
A† Digging Depth	mm	55	55	55	55	55	55	
	in	2.1"	2.1"	2.1"	2.1"	2.1"	2.1"	
12† Overall Length	mm	10 032	10 032	10 112	10 112	10 332	10 332	
	ft/in	32'11"	32'11"	33'3"	33'3"	33'11"	33'11"	
<b>B</b> † Overall Height with Bucket at	mm	6714	6714	6796	6796	7020	7020	
Maximum Lift	ft/in	22'1"	22'1"	22'4"	22'4"	23'1"	23'1"	
Loader Clearance Circle Radius	mm	7907	7907	8069	8069	8142	8142	
with Bucket at Carry Position	ft/in	26'0"	26'0"	26'6"	26'6"	26'9"	26'9"	
Static Tipping Load, Straight	kg	16 118	16 120	15 827	15 829	15 429	15 431	
(With tire deflection)	lb	35,525	35,529	34,884	34,888	34,005	34,010	
Static Tipping Load, Straight	kg	17 328	17 330	17 042	17 044	16 658	16 660	
(No tire deflection)	lb	38,192	38,196	37,562	37,566	36,716	36,720	
Static Tipping Load,	kg	13 791	13 793	13 507	13 509	13 127	13 129	
Articulated (With tire deflection)	lb	30,397	30,401	29,770	29,775	28,933	28,938	
Static Tipping Load, Articulated	kg	15 031	15 033	14 753	14 755	14 388	14 390	
(No tire deflection)	lb	33,130	33,134	32,515	32,520	31,711	31,715	
Breakout Force(§)	kN	124	124	118	118	105	105	
	lbf	27,984	27,984	26,634	26,635	23,808	23,808	
Operating Weight*	kg	27 205	27 203	27 420	27 418	27 628	27 626	
	lb	59,960	59,954	60,434	60,428	60,892	60,886	

<sup>\*</sup> Static tipping loads and operating weights shown are based on a machine configuration with Bridgestone 26.5R25 VJT L3 radial tires, full fluids, operator, standard counterweight, ride control, cold start, roading fenders, Product Link, manual diff lock/open axles (front and rear), power train guard, secondary steering and sound suppression.

(With tire deflection) Full compliance to ISO 14397-1:2007 Sections 1 thru 6, which requires 2% verification between calculations and testing.

(No tire deflection) Compliance to ISO 14397-1:2007 Sections 1 thru 5.

<sup>†</sup> Illustration shown with Dimension charts.

<sup>\*\*\*</sup>Rock bucket specifications are given on Bridgestone 26.5R25 VSDL L5 radial tires.

<sup>(§)</sup> Measured 100 mm (4") behind tip of cutting edge with bucket hinge pin as pivot point in accordance with ISO 14397-2:2007.

#### **Operating Specifications – Buckets (continued)**

Linkage		Aggregate Handler Linkage						
Bucket Type	Multi-Pur	pose – Hook-Or	ı – Fusion	Multi-Purpose – Pin-On				
Edge Type		Bolt-On Cutting Edges	Teeth and Segments	Tips	Bolt-On Cutting Edges	Teeth and Segments	Tips	
Capacity – Rated	$m^3$	3.10	3.10	2.90	3.10	3.10	2.90	
	yd³	4.00	4.00	3.75	4.00	4.00	3.75	
Capacity – Rated at 110% Fill Factor	m <sup>3</sup>	3.40	3.40	3.10	3.40	3.40	3.20	
	$yd^3$	4.50	4.50	4.00	4.50	4.50	4.25	
Width	mm	3226	3301	3301	3226	3226	3226	
	ft/in	10'7"	10'9"	10'9"	10'7"	10'7"	10'7"	
16† Dump Clearance at Maximum Lift	mm	3538	3412	3412	3430	3301	3300	
and 45° Discharge	ft/in	11'7"	11'2"	11'2"	11'3"	10'9"	10'9"	
17† Reach at Maximum Lift and	mm	1370	1538	1538	1287	1461	1460	
45° Discharge	ft/in	4'5"	5'0"	5'0"	4'2"	4'9"	4'9"	
Reach at Level Lift Arm and	mm	2738	2946	2946	2717	2932	2932	
Bucket Level	ft/in	8'11"	9'7"	9'7"	8'10"	9'7"	9'7"	
A† Digging Depth	mm	92	87	57	232	232	197	
	in	3.6"	3.4"	2.2"	9.1"	9.1"	7.7"	
12† Overall Length	mm	8984	9212	9212	9063	9296	9296	
	ft/in	29'6"	30'3"	30'3"	29'9"	30'6"	30'6"	
<b>B</b> † Overall Height with Bucket at	mm	5864	5864	5864	5745	5745	5745	
Maximum Lift	ft/in	19'3"	19'3"	19'3"	18'11"	18'11"	18'11"	
Loader Clearance Circle Radius	mm	7548	7652	7652	7586	7652	7652	
with Bucket at Carry Position	ft/in	24'10"	25'2"	25'2"	24'11"	25'2"	25'2"	
Static Tipping Load, Straight	kg	18 665	18 495	18 818	18 372	18 165	18 809	
(With tire deflection)	lb	41,138	40,764	41,476	40,492	40,037	41,456	
Static Tipping Load, Straight	kg	19 849	19 677	20 014	19 451	19 242	19 900	
(No tire deflection)	lb	43,748	43,369	44,111	42,870	42,411	43,860	
Static Tipping Load,	kg	16 168	15 999	16 303	15 936	15 729	16 361	
Articulated (With tire deflection)	lb	35,636	35,262	35,931	35,124	34,668	36,061	
Static Tipping Load, Articulated	kg	17 378	17 206	17 523	17 043	16 835	17 480	
(No tire deflection)	lb	38,303	37,923	38,622	37,564	37,105	38,526	
Breakout Force(§)	kN	243	242	260	242	241	262	
	lbf	54,694	54,591	58,610	54,582	54,152	59,085	
Operating Weight*	kg	26 466	26 624	26 462	26 026	26 189	25 759	
	lb	58,331	58,679	58,323	57,360	57,719	56,773	

<sup>\*</sup> Static tipping loads and operating weights shown are based on a machine configuration with Bridgestone 26.5R25 VJT L3 radial tires, full fluids, operator, standard counterweight, ride control, cold start, roading fenders, Product Link, manual diff lock/open axles (front and rear), power train guard, secondary steering and sound suppression.

(With tire deflection) Full compliance to ISO 14397-1:2007 Sections 1 thru 6, which requires 2% verification between calculations and testing.

(No tire deflection) Compliance to ISO 14397-1:2007 Sections 1 thru 5.

<sup>†</sup> Illustration shown with Dimension charts.

<sup>\*\*\*</sup>Rock bucket specifications are given on Bridgestone 26.5R25 VSDL L5 radial tires.

<sup>(§)</sup> Measured 100 mm (4") behind tip of cutting edge with bucket hinge pin as pivot point in accordance with ISO 14397-2:2007.

Linkage		Aggregate Handler Linkage					
Bucket Type				Coal – Hoo	k-On – Fusion		
Edge Type		Bolt-On Cutting Edges	Teeth and Segments	Tips	Bolt-On Cutting Edges	Teeth and Segments	Tips
Capacity – Rated	m <sup>3</sup>	6.70	6.70	6.50	7.70	7.70	7.30
	$yd^3$	8.75	8.75	8.50	10.00	10.00	9.50
Capacity – Rated at 110% Fill Factor	m <sup>3</sup>	7.40	7.40	7.20	8.50	8.50	8.00
	$yd^3$	9.75	9.75	9.50	11.00	11.00	10.50
Width	mm	3447	3520	3520	3447	3521	3521
	ft/in	11'3"	11'6"	11'6"	11'3"	11'6"	11'6"
16† Dump Clearance at Maximum Lift	mm	2926	2753	2753	2815	2645	2645
and 45° Discharge	ft/in	9'7"	9'0"	9'0"	9'2"	8'8"	8'8"
17† Reach at Maximum Lift and	mm	1429	1573	1573	1540	1681	1681
45° Discharge	ft/in	4'8"	5'1"	5'1"	5'0"	5'6"	5'6"
Reach at Level Lift Arm and	mm	3245	3469	3469	3402	3622	3622
Bucket Level	ft/in	10'7"	11'4"	11'4"	11'1"	11'10"	11'10"
A† Digging Depth	mm	110	100	73	110	100	73
	in	4.3"	3.9"	2.8"	4.3"	3.9"	2.8"
12† Overall Length	mm	9504	9744	9744	9661	9897	9897
	ft/in	31'3"	32'0"	32'0"	31'9"	32'6"	32'6"
<b>B</b> † Overall Height with Bucket at	mm	6362	6364	6364	6515	6516	6516
Maximum Lift	ft/in	20'11"	20'11"	20'11"	21'5"	21'5"	21'5"
Loader Clearance Circle Radius	mm	7802	7910	7910	7849	7958	7958
with Bucket at Carry Position	ft/in	25'8"	26'0"	26'0"	25'10"	26'2"	26'2"
Static Tipping Load, Straight	kg	18 724	18 590	18 937	18 334	18 197	18 399
(With tire deflection)	1b	41,267	40,972	41,738	40,409	40,106	40,551
Static Tipping Load, Straight	kg	20 033	19 898	20 248	19 656	19 517	19 704
(No tire deflection)	1b	44,154	43,856	44,628	43,323	43,016	43,428
Static Tipping Load,	kg	16 189	16 055	16 389	15 818	15 681	15 890
Articulated (With tire deflection)	lb	35,681	35,385	36,122	34,864	34,561	35,022
Static Tipping Load, Articulated	kg	17 523	17 388	17 725	17 165	17 026	17 221
(No tire deflection)	lb	38,622	38,323	39,067	37,833	37,526	37,955
Breakout Force(§)	kN	165	166	176	149	150	158
	lbf	37,165	37,354	39,593	33,650	33,765	35,667
Operating Weight*	kg	26 262	26 358	26 183	26 450	26 547	26 372
	lb	57,880	58,093	57,707	58,294	58,509	58,124

<sup>\*</sup> Static tipping loads and operating weights shown are based on a machine configuration with Bridgestone 26.5R25 VJT L3 radial tires, full fluids, operator, standard counterweight, ride control, cold start, roading fenders, Product Link, manual diff lock/open axles (front and rear), power train guard, secondary steering and sound suppression.

<sup>†</sup> Illustration shown with Dimension charts.

<sup>\*\*\*</sup>Rock bucket specifications are given on Bridgestone 26.5R25 VSDL L5 radial tires.

<sup>(§)</sup> Measured 100 mm (4") behind tip of cutting edge with bucket hinge pin as pivot point in accordance with ISO 14397-2:2007.

<sup>(</sup>With tire deflection) Full compliance to ISO 14397-1:2007 Sections 1 thru 6, which requires 2% verification between calculations and testing.

<sup>(</sup>No tire deflection) Compliance to ISO 14397-1:2007 Sections 1 thru 5.

Other buckets are available and offerings vary by region. Consult your local Cat dealer for further details.

### **Operating Specifications – Buckets (continued)**

Linkage		Aggregate Handler Linkage					
Bucket Type		Coal – Hook-On – Fusion	Coal –	Pin-On			
Edge Type		Bolt-On Cutting Edges	Bolt-On Cutting Edges	Bolt-On Cutting Edges			
Capacity – Rated	m <sup>3</sup>	7.10	7.10	7.10			
	yd³	9.25	9.25	9.25			
Capacity – Rated at 110% Fill Factor	$m^3$	7.80	7.80	7.80			
	$yd^3$	10.25	10.25	10.25			
Width	mm	3447	3447	3447			
	ft/in	11'3"	11'3"	11'3"			
6† Dump Clearance at Maximum Lift	mm	2824	2847	2854			
and 45° Discharge	ft/in	9'3"	9'4"	9'4"			
7† Reach at Maximum Lift and	mm	1546	1506	1497			
45° Discharge	ft/in	5'0"	4'11"	4'10"			
Reach at Level Lift Arm and	mm	3400	3355	3344			
Bucket Level	ft/in	11'1"	11'0"	10'11"			
A† Digging Depth	mm	100	112	113			
	in	3.9"	4.4"	4.4"			
<b>2</b> † Overall Length	mm	9651	9615	9606			
	ft/in	31'8"	31'7"	31'7"			
B† Overall Height with Bucket at	mm	6586	6551	6299			
Maximum Lift	ft/in	21'8"	21'6"	20'8"			
Loader Clearance Circle Radius	mm	7845	7811	7809			
with Bucket at Carry Position	ft/in	25'9"	25'8"	25'8"			
Static Tipping Load, Straight	kg	17 927	18 552	18 982			
(With tire deflection)	lb	39,512	40,889	41,837			
Static Tipping Load, Straight	kg	19 218	19 845	20 269			
(No tire deflection)	lb	42,358	43,740	44,672			
Static Tipping Load,	kg	15 430	16 042	16 467			
Articulated (With tire deflection)	lb	34,009	35,357	36,294			
Static Tipping Load, Articulated	kg	16 747	17 361	17 779			
(No tire deflection)	lb	36,912	38,264	39,186			
Breakout Force(§)	kN	149	154	156			
W.	lbf	33,477	34,602	35,127			
Operating Weight*	kg	26 731	26 173	25 765			
	lb	58,915	57,685	56,786			

<sup>\*</sup> Static tipping loads and operating weights shown are based on a machine configuration with Bridgestone 26.5R25 VJT L3 radial tires, full fluids, operator, standard counterweight, ride control, cold start, roading fenders, Product Link, manual diff lock/open axles (front and rear), power train guard, secondary steering and sound suppression.

(With tire deflection) Full compliance to ISO 14397-1:2007 Sections 1 thru 6, which requires 2% verification between calculations and testing.

(No tire deflection) Compliance to ISO 14397-1:2007 Sections 1 thru 5.

<sup>†</sup> Illustration shown with Dimension charts.

<sup>\*\*\*</sup>Rock bucket specifications are given on Bridgestone 26.5R25 VSDL L5 radial tires.

<sup>(§)</sup> Measured 100 mm (4") behind tip of cutting edge with bucket hinge pin as pivot point in accordance with ISO 14397-2:2007.

### **Operating Specifications – Buckets (continued)**

Linkage		Aggregate Handler Linkage			
Bucket Type		Side Dump – Hook-On – Fusion	Side Dump – Pin-On		
Edge Type		Bolt-On Cutting Edges	Bolt-On Cutting Edges		
Capacity – Rated	$m^3$	3.60	3.60		
	$yd^3$	4.75	4.75		
Capacity – Rated at 110% Fill Factor	m <sup>3</sup>	4.00	4.00		
	$yd^3$	5.25	5.25		
Width	mm	3677	3677		
	ft/in	12'0"	12'0"		
16† Dump Clearance at Maximum Lift	mm	3070	3117		
and 45° Discharge	ft/in	10'0"	10'2"		
7† Reach at Maximum Lift and	mm	1322	1247		
45° Discharge	ft/in	4'4"	4'1"		
Reach at Level Lift Arm and	mm	3067	2981		
Bucket Level	ft/in	10'0"	9'9"		
A† Digging Depth	mm	84	104		
	in	3.3"	4.1"		
2† Overall Length	mm	9306	9235		
	ft/in	30'7"	30'4"		
B† Overall Height with Bucket at	mm	6074	6004		
Maximum Lift	ft/in	20'0"	19'9"		
Loader Clearance Circle Radius	mm	7910	7800		
with Bucket at Carry Position	ft/in	26'0"	25'8"		
Static Tipping Load, Straight	kg	16 578	18 439		
(With tire deflection)	1b	36,539	40,640		
Static Tipping Load, Straight	kg	17 559	19 611		
(No tire deflection)	lb	38,701	43,224		
Static Tipping Load,	kg	14 334	16 006		
Articulated (With tire deflection)	lb	31,594	35,277		
Static Tipping Load, Articulated	kg	15 345	17 206		
(No tire deflection)	lb	33,821	37,922		
Breakout Force(§)	kN	182	198		
	lbf	41,106	44,572		
Operating Weight*	kg	26 433	25 896		
	lb	58,258	57,074		

<sup>\*</sup> Static tipping loads and operating weights shown are based on a machine configuration with Bridgestone 26.5R25 VJT L3 radial tires, full fluids, operator, standard counterweight, ride control, cold start, roading fenders, Product Link, manual diff lock/open axles (front and rear), power train guard, secondary steering and sound suppression.

(With tire deflection) Full compliance to ISO 14397-1:2007 Sections 1 thru 6, which requires 2% verification between calculations and testing.

(No tire deflection) Compliance to ISO 14397-1:2007 Sections 1 thru 5.

<sup>†</sup> Illustration shown with Dimension charts.

<sup>\*\*\*</sup>Rock bucket specifications are given on Bridgestone 26.5R25 VSDL L5 radial tires.

<sup>(§)</sup> Measured 100 mm (4") behind tip of cutting edge with bucket hinge pin as pivot point in accordance with ISO 14397-2:2007.

#### **Operating Specifications – Buckets (continued)**

Linkage	Aggregate Handler Linkage					
Bucket Type		Waste, Dozi	ng – Pin-On	Waste, Load & Carry – Pin-On		
Edge Type		Rubber Bolt-On Cutting Edges	Steel Bolt-On Cutting Edges	Rubber Bolt-On Cutting Edges	Steel Bolt-On Cutting Edges	
Capacity – Rated	$m^3$	6.50	6.50	7.40	7.40	
	yd³	8.50	8.50	9.75	9.75	
Capacity – Rated at 110% Fill Factor	m <sup>3</sup>	7.20	7.20	8.10	8.10	
	$yd^3$	9.50	9.50	10.50	10.50	
Width	mm	3323	3357	3357	3357	
	ft/in	10'10"	11'0"	11'0"	11'0"	
6† Dump Clearance at Maximum Lift	mm	3064	3141	2858	2861	
and 45° Discharge	ft/in	10'0"	10'3"	9'4"	9'4"	
7† Reach at Maximum Lift and	mm	1114	1187	1470	1467	
45° Discharge	ft/in	3'7"	3'10"	4'9"	4'9"	
Reach at Level Lift Arm and	mm	2924	2921	3321	3318	
Bucket Level	ft/in	9'7"	9'7"	10'10"	10'10"	
A† Digging Depth	mm	235	129	235	89	
	in	9.2"	5.1"	9.2"	3.5"	
2† Overall Length	mm	9272	9194	9595	9591	
	ft/in	30'6"	30'2"	31'6"	31'6"	
<b>B</b> † Overall Height with Bucket at	mm	6790	6790	6567	6567	
Maximum Lift	ft/in	22'4"	22'4"	21'7"	21'7"	
Loader Clearance Circle Radius	mm	7685	7658	7768	7767	
with Bucket at Carry Position	ft/in	25'3"	25'2"	25'6"	25'6"	
Static Tipping Load, Straight	kg	20 112	19 870	18 386	18 196	
(With tire deflection)	lb	44,329	43,793	40,523	40,104	
Static Tipping Load, Straight	kg	21 586	21 338	19 673	19 479	
(No tire deflection)	lb	47,576	47,029	43,359	42,932	
Static Tipping Load,	kg	17 452	17 209	15 897	15 706	
Articulated (With tire deflection)	lb	38,465	37,930	35,037	34,617	
Static Tipping Load, Articulated	kg	18 945	18 697	17 210	17 016	
(No tire deflection)	lb	41,756	41,209	37,931	37,503	
Breakout Force(§)	kN	205	204	166	165	
	lbf	46,147	45,967	37,449	37,107	
Operating Weight*	kg	25 974	26 154	26 255	26 378	
	lb	57,247	57,644	57,866	58,137	

<sup>\*</sup> Static tipping loads and operating weights shown are based on a machine configuration with Bridgestone 26.5R25 VJT L3 radial tires, full fluids, operator, standard counterweight, ride control, cold start, roading fenders, Product Link, manual diff lock/open axles (front and rear), power train guard, secondary steering and sound suppression.

(With tire deflection) Full compliance to ISO 14397-1:2007 Sections 1 thru 6, which requires 2% verification between calculations and testing.

(No tire deflection) Compliance to ISO 14397-1:2007 Sections 1 thru 5.

 $<sup>\</sup>dagger$  Illustration shown with Dimension charts.

<sup>\*\*\*</sup>Rock bucket specifications are given on Bridgestone 26.5R25 VSDL L5 radial tires.

<sup>(§)</sup> Measured 100 mm (4") behind tip of cutting edge with bucket hinge pin as pivot point in accordance with ISO 14397-2:2007.

### **Operating Specifications – Buckets (continued)**

Linkage		Aggregate Handler Linkage				
Bucket Type		Waste, Top C	lamp — Pin-On			
Edge Type		Rubber Bolt-On Cutting Edges	Steel Bolt-On Cutting Edges			
Capacity – Rated	$m^3$	5.00	5.00			
	yd³	6.50	6.50			
Capacity – Rated at 110% Fill Factor	$m^3$	5.50	5.50			
	$yd^3$	7.25	7.25			
Width	mm	3357	3357			
	ft/in	11'0"	11'0"			
<b>16</b> † Dump Clearance at Maximum Lift	mm	2569	2647			
and 45° Discharge	ft/in	8'5"	8'8"			
17† Reach at Maximum Lift and	mm	1608	1681			
45° Discharge	ft/in	5'3"	5'6"			
Reach at Level Lift Arm and	mm	3624	3620			
Bucket Level	ft/in	11'10"	11'10"			
A† Digging Depth	mm	89	89			
	in	3.5"	3.5"			
12† Overall Length	mm	9972	9893			
· -	ft/in	32'9"	32'6"			
<b>B</b> † Overall Height with Bucket at	mm	5707	5707			
Maximum Lift	ft/in	18'9"	18'9"			
Loader Clearance Circle Radius	mm	7891	7853			
with Bucket at Carry Position	ft/in	25'11"	25'10"			
Static Tipping Load, Straight	kg	16 313	16 196			
(With tire deflection)	lb	35,955	35,696			
Static Tipping Load, Straight	kg	17 391	17 274			
(No tire deflection)	lb	38,331	38,073			
Static Tipping Load,	kg	13 990	13 872			
Articulated (With tire deflection)	lb	30,834	30,575			
Static Tipping Load, Articulated	kg	15 100	14 983			
(No tire deflection)	lb	33,281	33,023			
Breakout Force(§)	kN	136	136			
	lbf	30,753	30,683			
Operating Weight*	kg	27 045	27 165			
1 0 0 .	lb	59,607	59,872			

<sup>\*</sup> Static tipping loads and operating weights shown are based on a machine configuration with Bridgestone 26.5R25 VJT L3 radial tires, full fluids, operator, standard counterweight, ride control, cold start, roading fenders, Product Link, manual diff lock/open axles (front and rear), power train guard, secondary steering and sound suppression.

(With tire deflection) Full compliance to ISO 14397-1:2007 Sections 1 thru 6, which requires 2% verification between calculations and testing.

(No tire deflection) Compliance to ISO 14397-1:2007 Sections 1 thru 5.

<sup>†</sup> Illustration shown with Dimension charts.

<sup>\*\*\*</sup>Rock bucket specifications are given on Bridgestone 26.5R25 VSDL L5 radial tires.

<sup>(§)</sup> Measured 100 mm (4") behind tip of cutting edge with bucket hinge pin as pivot point in accordance with ISO 14397-2:2007.

#### **Operating Specifications – Buckets (continued)**

Linkage		Aggregate Handler Linkage						
Bucket Type		Wo	odchip – Pin	-On	V	/oodchip – Ho	ook-On – Fusi	on
Edge Type		Bolt-On Cutting Edges						
Capacity – Rated	m <sup>3</sup>	8.20	11.90	14.00	9.80	9.90	11.90	14.00
	yd³	10.75	15.50	18.25	12.75	13.00	15.50	18.25
Capacity – Rated at 110% Fill Factor	m <sup>3</sup>	9.00	13.10	15.40	10.80	10.90	13.10	15.40
	$yd^3$	11.75	17.25	20.25	14.25	14.25	17.25	20.25
Width	mm	3328	3943	3943	3943	3943	3943	3943
	ft/in	10'11"	12'11"	12'11"	12'11"	12'11"	12'11"	12'11"
16† Dump Clearance at Maximum Lift	mm	2819	2660	2519	2822	2823	2663	2519
and 45° Discharge	ft/in	9'3"	8'8"	8'3"	9'3"	9'3"	8'8"	8'3"
17† Reach at Maximum Lift and	mm	1523	1684	1825	1562	1561	1721	1865
45° Discharge	ft/in	4'11"	5'6"	5'11"	5'1"	5'1"	5'7"	6'1"
Reach at Level Lift Arm and	mm	3387	3613	3813	3412	3411	3637	3841
Bucket Level	ft/in	11'1"	11'10"	12'6"	11'2"	11'2"	11'11"	12'7"
A† Digging Depth	mm	119	118	118	90	90	90	90
	in	4.7"	4.6"	4.6"	3.5"	3.5"	3.5"	3.5"
12† Overall Length	mm	9653	9878	10 078	9656	9655	9881	10 085
	ft/in	31'9"	32'5"	33'1"	31'9"	31'9"	32'5"	33'2"
<b>B</b> † Overall Height with Bucket at	mm	6691	6907	7012	6727	6649	6899	7045
Maximum Lift	ft/in	22'0"	22'8"	23'1"	22'1"	21'10"	22'8"	23'2"
Loader Clearance Circle Radius	mm	7769	8109	8167	8068	8068	8137	8201
with Bucket at Carry Position	ft/in	25'6"	26'8"	26'10"	26'6"	26'6"	26'9"	26'11"
Static Tipping Load, Straight	kg	19 720	18 386	18 200	19 065	19 082	18 131	17 824
(With tire deflection)	lb	43,463	40,523	40,113	42,020	42,057	39,962	39,285
Static Tipping Load, Straight	kg	21 104	19 753	19 620	20 470	20 496	19 540	19 267
(No tire deflection)	lb	46,513	43,537	43,244	45,116	45,173	43,067	42,464
Static Tipping Load,	kg	17 179	15 878	15 678	16 503	16 516	15 602	15 296
Articulated (With tire deflection)	lb	37,864	34,996	34,556	36,373	36,401	34,387	33,713
Static Tipping Load, Articulated	kg	18 586	17 271	17 123	17 930	17 952	17 034	16 761
(No tire deflection)	lb	40,965	38,065	37,739	39,519	39,567	37,543	36,942
Breakout Force(§)	kN	155	133	120	150	150	131	118
	lbf	34,904	30,044	27,045	33,922	33,922	29,558	26,537
Operating Weight*	kg	25 270	26 290	26 413	26 122	26 131	26 755	26 945
	lb	55,695	57,943	58,214	57,572	57,592	58,968	59,387

<sup>\*</sup> Static tipping loads and operating weights shown are based on a machine configuration with Bridgestone 26.5R25 VJT L3 radial tires, full fluids, operator, standard counterweight, ride control, cold start, roading fenders, Product Link, manual diff lock/open axles (front and rear), power train guard, secondary steering and sound suppression.

(No tire deflection) Compliance to ISO 14397-1:2007 Sections 1 thru 5.

<sup>†</sup> Illustration shown with Dimension charts.

<sup>\*\*\*</sup>Rock bucket specifications are given on Bridgestone 26.5R25 VSDL L5 radial tires.

<sup>(§)</sup> Measured 100 mm (4") behind tip of cutting edge with bucket hinge pin as pivot point in accordance with ISO 14397-2:2007.

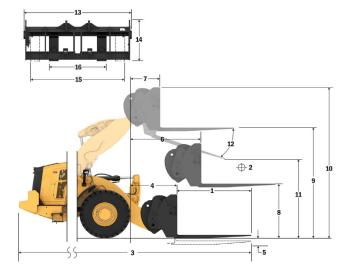
<sup>(</sup>With tire deflection) Full compliance to ISO 14397-1:2007 Sections 1 thru 6, which requires 2% verification between calculations and testing.

#### **Fork Specifications**

Fork S	Specific	ations

1 Tine Length	mm	1524
		60.0
• 1 10 1	in mm	762
2 Load Center	in	30.0
Static Tipping Load - Straight (Forks Level)	kg	14052
Otatio Tipping Load Otatignt (Forto Lorol)	lbs	30971
Static Tipping Load - Articulated (Forks Level)	kg	12370
	lbs	27263 6185
Rated Load (SAE J1197 - 50% FTSTL)	kg Ibs	13631
D-4-41 4 (OFN EN 474 0 D T C00/ FT0	I.e.	7422
Rated Load (CEN EN 474-3 Rough Terrain - 60% FTS	lbs	16358
Rated Load (CEN EN 474-3 Firm and Level Ground - 8	0% FTSTL) kg	9896
Tutou Edua (OETT ETT TITT una Ectter Ground - O	, IDS	21810
3 Maximum Overall Length	mm	9689
	<u>in</u>	381.5
4 Reach with Forks at Ground Level	mm in	1288 50.7
		-150
5 *Ground to Bottom of Tine at Minimum Height and Fork	Level in	-5.9
6 Reach with Arms Horizontal and Forks Level	mm	1824
Reach with Arms Horizontal and Forks Level	in	71.8
7 Reach with Fork at Maximum Height	mm	779
1 Trought War Fork at Maximum Froight	in	30.7
8 Ground to Top of Tine with Arms Horizontal and Fork L	evel mm	1862
<u> </u>	in mm	73.3 4167
9 Ground to Top of Tine at Maximum Height and Fork Le	vel in	164.1
40 0 1111-1-1-1-1-1-1-1-1-1-1-1-1-1-1	200	4942
10 Overall Height of Fork at Full Lift (top of carriage to gro	una) in	194.6
11 Clearance at Full Lift and Max Dump	mm	2871
Tr Glodianoo at ran Entana max Bamp	in	113.0
12 Max Discharge Angle from Horizontal	deg	43
	mm	2217
13 Overall Carriage Width	in	87.3
44 Occasil Osmis as Heista	mm	840
14 Overall Carriage Height	in	33.1
15 Outside Tine Width (max spread)	mm	2070
To Galaide Title Width (Max spread)	in	81.5
16 Outside Tine Width (min spread)	mm in	470 18.5
	mm	150.0
Tine Width (single tine)	in	5.9
Tine Thickness	mm	65.0
THIC THICKHESS	in	2.6
Tine Capacity	kg	6300
····- =================================	lbs	13885
Operating Weight	kg	23937
· · ·	lbs	52756





Hinge (B) Pin Height (mm)

\*Negative values indicate below grade

- Payload (CEN EN 474-3 - Rough Terrain)

Payload (CEN EN 474-3 - Firm & Level)

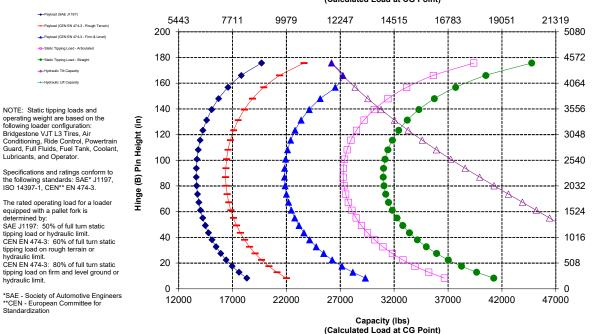
Specifications and ratings conform to the following standards: SAE\* J1197, ISO 14397-1, CEN\*\* EN 474-3.

The rated operating load for a loader equipped with a pallet fork is determined by:
SAE J1197: 50% of full turn static tipping load or hydraulic limit.
CEN EN 474-3: 60% of full turn static tipping load on rough terrain or hydraulic limit.
CEN EN 474-3: 80% of full turn static companies of the state of

tipping load on firm and level ground or hydraulic limit.

Lubricants, and Operator.

### Capacity (kg) (Calculated Load at CG Point)



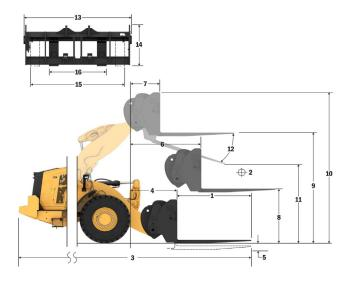
WARNING: Do not exceed tine load capacity. Individual tine capacity is stamped on the side of each tine.

#### **Fork Specifications**

#### Fork Specifications

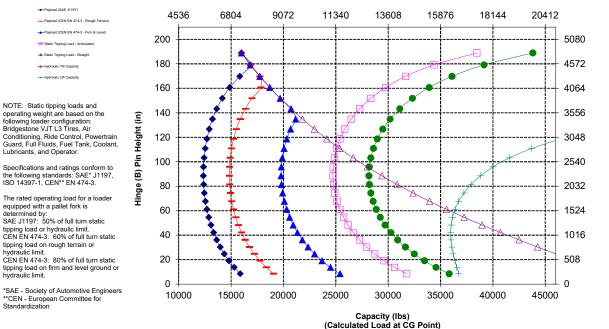
1	Tine Length	mm in	1524 60.0
2	Load Center	mm	762
_	Load Genter	in	30.0
	Static Tipping Load - Straight (Forks Level)	kg	12773
		lbs	28153
	Static Tipping Load - Articulated (Forks Level)	kg Ibs	11214 24715
		kg	5607
	Rated Load (SAE J1197 - 50% FTSTL)	lbs	12357
	Rated Load (CEN EN 474-3 Rough Terrain - 60% FTSTL)	kg	6728
	Rated Load (CEN EN 474-3 Rough Terrain - 60% F131L)	lbs	14829
	Rated Load (CEN EN 474-3 Firm and Level Ground - 80% FTSTL)	kg	7254
	Trace Edda (GEN EN 474-01 IIII and Edver Ground - 60 701 1012)	lbs	15988
3	Maximum Overall Length	mm	10015
_	· •	in	394.3
4	Reach with Forks at Ground Level	mm	1614
		in mm	-145
5	*Ground to Bottom of Tine at Minimum Height and Fork Level	in	-5.7
_		mm	2098
6	Reach with Arms Horizontal and Forks Level	in	82.6
_	B 1 2 5 1 1 1 1 1 1 1 1 1 1 1 1 1 1 1 1 1	mm	802
7	Reach with Fork at Maximum Height	in	31.6
8	Ground to Top of Tine with Arms Horizontal and Fork Level	mm	1862
_	Ground to Top or Time with Arms Horizontal and Fork Level	in	73.3
9	Ground to Top of Tine at Maximum Height and Fork Level	mm	4503
_		in	177.3
10	Overall Height of Fork at Full Lift (top of carriage to ground)	mm	5278
	· · · · · · · · · · · · · · · · · · ·	in mm	207.8 3185
11	Clearance at Full Lift and Max Dump	in	125.4
12	Max Discharge Angle from Horizontal	deg	44
13	Overall Carriage Width	mm	2217
	O Torum Garriago Triadir	in	87.3
14	Overall Carriage Height	mm	840
_		in mm	33.1 2070
15	Outside Tine Width (max spread)	in	81.5
	O L LL TE MENT ( L	mm	470
16	Outside Tine Width (min spread)	in	18.5
	Tine Width (single tine)	mm	150.0
	Tine Width (single tine)	in	5.9
	Tine Thickness	mm	65.0
	THE THICKNESS	in	2.6
	Tine Capacity	kg	6300
	inc appacity	lbs	13885
	Operating Weight	kg	23939
		lbs	52761





\*Negative values indicate below grade

### Capacity (kg) (Calculated Load at CG Point)



The rated operating load for a loader

WARNING: Do not exceed tine load capacity. Individual tine capacity is stamped on the side of each tine.

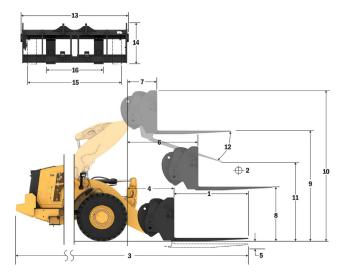
Hinge (B) Pin Height (mm)

### **Fork Specifications**

#### Fork Specifications

_	opooo		
1	Tine Length	mm	1524
	<u> </u>	in mm	60.0 762
2	Load Center	in	30.0
_		ka	14928
	Static Tipping Load - Straight (Forks Level)	lbs	32901
		kg	13114
	Static Tipping Load - Articulated (Forks Level)	lbs	28902
	D-4-411 (OAE 14407 FOO) FTOTI )	kg	6557
	Rated Load (SAE J1197 - 50% FTSTL)	lbs	14451
	Rated Load (CEN EN 474-3 Rough Terrain - 60% FTSTL)	kg	7868
	Rated Load (CEN EN 474-3 Rough Terrain - 60% F131L)	lbs	17341
	Rated Load (CEN EN 474-3 Firm and Level Ground - 80% FTSTL)	kg	10491
	Rated Load (CEN EN 474-3 Fillil and Level Glound - 60 % F131L)	lbs	23122
3	Maximum Overall Length	mm	9681
•	Waxiinum Overali Lengin	in	381.1
4	Reach with Forks at Ground Level	mm	1288
_	Treadit Walt Forks at Ground Edver	in	50.7
5	*Ground to Bottom of Tine at Minimum Height and Fork Level	mm	-150
_	Ground to Bottom or Time at William Floight and Fork Edver	in	-5.9
6	Reach with Arms Horizontal and Forks Level	mm	1824
_	Trodor Wall 7 amo Florizoniai and Fonto Eovor	in	71.8
7	Reach with Fork at Maximum Height	mm	779
_	Trought Mar Fork at Maximum Froight	in	30.7
8	Ground to Top of Tine with Arms Horizontal and Fork Level	mm	1862
_		in	73.3
9	Ground to Top of Tine at Maximum Height and Fork Level	mm	4167
_	· ' '	in	164.1
10	Overall Height of Fork at Full Lift (top of carriage to ground)	mm	4942
		in	194.6
11	Clearance at Full Lift and Max Dump	mm	2871
_	· · · · · · · · · · · · · · · · · · ·	in	113.0
12	Max Discharge Angle from Horizontal	deg	43
12	Overall Carriage Width	mm	2217
13	Overall Carriage Width	in	87.3
11	Overall Carriage Height	mm	840
14	Overall Carriage Height	in	33.1
15	Outside Tine Width (max spread)	mm	2070
	Outside Tille Width (max spread)	in	81.5
16	Outside Tine Width (min spread)	mm	470
	Catalas Tino Triatif (mini oprodu)	in	18.5
	Tine Width (single tine)	mm	150.0
	Timo Triadi (onigio dilo)	in	5.9
	Tine Thickness	mm	65.0
	***************************************	in	2.6
	Tine Capacity	kg	6300
	···	lbs	13885
	Operating Weight	kg	24486
	-r	lbs	53967





Hinge (B) Pin Height (mm)

\*Negative values indicate below grade



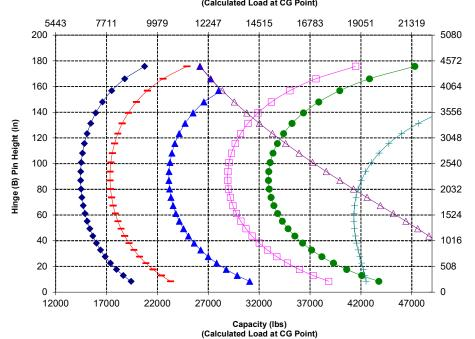


NOTE: Static tipping loads and operating weight are based on the following loader configuration: Bridgestone VJT L3 Tires, Air Conditioning, Ride Control, Powertrain Guard, Full Fluids, Fuel Tank, Coolant, Lubricants, and Operator.

Specifications and ratings conform to the following standards: SAE\* J1197, ISO 14397-1, CEN\*\* EN 474-3.

The rated operating load for a loader equipped with a pallet fork is determined by:
SAE J1197: 50% of full turn static tipping load or hydraulic limit.
CEN EN 474-3: 60% of full turn static tipping load on rough terrain or hydraulic limit.
CEN EN 474-3: 80% of full turn static tipping load on firm and level ground or hydraulic limit.

\*SAE - Society of Automotive Engineers \*\*CEN - European Committee for Standardization





WARNING: Do not exceed tine load capacity. Individual tine capacity is stamped on the side of each tine.

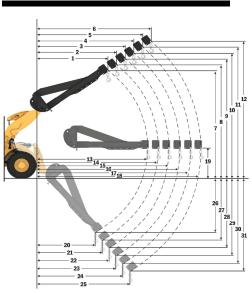
### **Material Handling Arm Specifications**

### 972 STD

Fusion Material	Handling Arm
-----------------	--------------

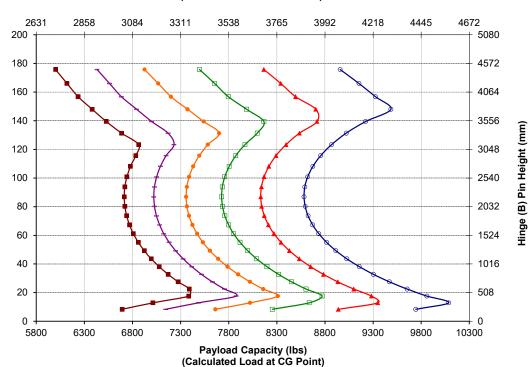
6Pos

MHA Specifications		Retracted	Extension 1	Extension 2	Extension 3	Extension 4	Extended
Max Lift - Hook Reach (1, 2, 3, 4, 5, 6)	mm	2,064	2,204	2,344	2,485	2,625	2,766
	ft, in	6' 9"	7' 2"	7' 8"	8' 1"	8' 7"	9' 0"
Max Lift - Hook Height (7, 8, 9, 10, 11, 12)	mm	7,280	7,550	7,821	8,091	8,362	8,632
	ft, in	23' 10"	24' 9"	25' 7"	26' 6"	27' 5"	28' 3"
Level - Hook Reach (13, 14, 15, 16, 17, 18)	mm	4,683	4,988	5,293	5,597	5,902	6,207
	ft, in	15' 4"	16' 4"	17' 4"	18' 4"	19' 4"	20' 4"
Level - Hook Height (19)	mm	1,933	1,933	1,933	1,933	1,933	1,933
	ft, in	6' 4"	6' 4"	6' 4"	6' 4"	6' 4"	6' 4"
Min Lift - Hook Reach (20, 21, 22, 23, 24, 25)	mm	1,887	2,017	2,146	2,275	2,404	2,534
	ft, in	6' 2"	6' 7"	7' 0"	7' 5"	7' 10"	8' 3"
Min Lift - Hook Height (26, 27, 28, 29, 30, 31)	mm	(2,863)	(3,139)	(3,415)	(3,691)	(3,967)	(4,243)
	ft, in	-9' 7"	-10' 8"	-11' 9"	-12' 10"	-13' 11"	-13' 0"
Static Tipping Load, Straight	kg	8,860	8,395	7,975	7,594	7,247	6,930
	lb	19,528	18,502	17,576	16,737	15,973	15,273
Static Tipping Load, Articulated	kg	7,817	7,405	7,034	6,698	6,391	6,111
	lb	17,228	16,321	15,504	14,762	14,087	13,468
Operating Weight	kg	23,698	23,698	23,698	23,698	23,698	23,698
	lb	52,230	52,230	52,230	52,230	52,230	52,230



#### Payload Capacity (kg) (Calculated Load at CG Point)





#### **Material Handling Arm Specifications**

Min Lift - Hook Reach (20, 21, 22, 23, 24, 25)

Min Lift - Hook Height (26, 27, 28, 29, 30, 31)

Static Tipping Load, Straight

Static Tipping Load, Articulated

Operating Weight

#### MHA Specifications 1,273 1,336 1,399 1,462 1,525 Max Lift - Hook Reach (1, 2, 3, 4, 5, 6) 4' 2" 4' 4' 4' 7" 4' 9' 5' 0" 5' 2" ft. in 7,971 8,269 8,568 8,866 9,164 9,462 Max Lift - Hook Height (7, 8, 9, 10, 11, 12) 26' 1" 27' 1' 28' 1' 29' 1' 30'0" 31'0" 4,957 5,262 5,567 5,871 6,176 6,481 Level - Hook Reach (13, 14, 15, 16, 17, 18) 16' 3" 17' 3' 18' 3" 19' 3' 20' 3" 21' 3" 1.933 1 933 1.933 1.933 1.933 1 933 Level - Hook Height (19) (413)(529)(645)(761)

(2,741)

-8' 0"

8,285

18.259

7,290

16.068

23,700

52.234

kg

kg

lb

kg

-1' 3"

(3,023)

-9' 0"

7,868

17.341

6,923

15.258

23,700

52.234

1,525 1,589
5' 0" 5' 2"
9,164 9,462
30' 0" 31' 0"
6,176 6,481
20' 3" 21' 3"
1,933 1,933
6' 4" 6' 4"
(877) (993)
-2' 1" -3' 8"
(3,868) (4,150)
-12' 3" -13' 4"
6,832 6,544
15,059 14,423
6,010 5,756
13,246 12,685
23,700 23,700

52.234

972

HL

Fusion Material Handling Arm 6Pos

#### Payload Capacity (kg) (Calculated Load at CG Point)

52.234

(3,587)

-11' 2"

7,147

15.751

6,287

13 857

23,700

52.234

(3,305)

-10' 1"

7,490

16.509

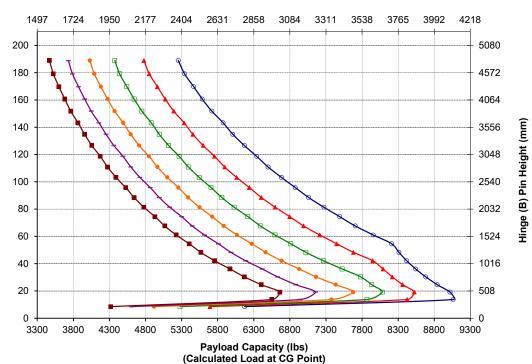
6,590

14.525

23,700

52.234





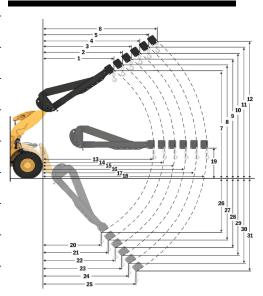
## **Material Handling Arm Specifications**

## 972 AGG

Fusion Material Handling Arm

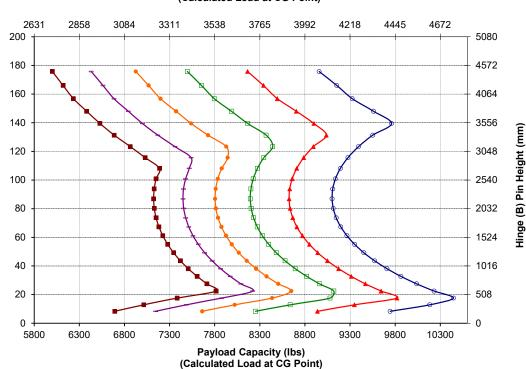
6Pos

MHA Specifications		Retracted	Extension 1	Extension 2	Extension 3	Extension 4	Extended
Max Lift - Hook Reach (1, 2, 3, 4, 5, 6)	mm	2,064	2,204	2,344	2,485	2,625	2,766
Wax Lift - Hook Reach (1, 2, 3, 4, 3, 0)	ft, in	6' 9"	7' 2"	7' 8"	8' 1"	8' 7"	9' 0"
Max Lift - Hook Height (7, 8, 9, 10, 11, 12)	mm	7,280	7,550	7,821	8,091	8,362	8,632
Wax Lift - Hook Height (7, 6, 9, 10, 11, 12)	ft, in	23' 10"	24' 9"	25' 7"	26' 6"	27' 5"	28' 3"
Level Healt Decel (42, 44, 45, 46, 47, 40)	mm	4,683	4,988	5,293	5,597	5,902	6,207
Level - Hook Reach (13, 14, 15, 16, 17, 18)	ft, in	15' 4"	16' 4"	17' 4"	18' 4"	19' 4"	20' 4"
Level - Hook Height (19)	mm	1,933	1,933	1,933	1,933	1,933	1,933
.ever-1100k Height (13)	ft, in	6' 4"	6' 4"	6' 4"	6' 4"	6' 4"	6' 4"
Min Lift - Hook Reach (20, 21, 22, 23, 24, 25)	mm	1,887	2,017	2,146	2,275	2,404	2,534
	ft, in	6' 2"	6' 7"	7' 0"	7' 5"	7' 10"	8' 3"
Min Lift - Hook Height (26, 27, 28, 29, 30, 31)	mm	(2,863)	(3,139)	(3,415)	(3,691)	(3,967)	(4,243)
Mili Liit - Hook Height (26, 27, 26, 29, 30, 31)	ft, in	-9' 7"	-10' 8"	-11' 9"	-12' 10"	-13' 11"	-13' 0"
Otatio Tanina I and Otatio	kg	9,416	8,922	8,477	8,072	7,704	7,368
Static Tipping Load, Straight	lb	20,754	19,665	18,682	17,792	16,980	16,238
Static Tipping Load, Articulated	kg	8,292	7,857	7,464	7,107	6,782	6,485
Static ripping Load, Articulated	lb	18,276	17,316	16,450	15,664	14,949	14,294
On another Walnut	kg	24,247	24,247	24,247	24,247	24,247	24,247
Operating Weight	lb	53,440	53,440	53,440	53,440	53,440	53,440



#### Payload Capacity (kg) (Calculated Load at CG Point)





# **972 Wheel Loader Specifications**

## **Standard and Optional Equipment**

Standard and optional equipment may vary. Consult your Cat dealer for details.

	Standard	Optional
OPERATOR ENVIRONMENT		
Cab, pressurized, sound suppression	✓	
Door, remote opening system		✓
EH implement controls, parking brake	✓	
HMU steering wheel		✓
Steering, joystick	✓	
Entertainment radio (FM, AM, USB, BT)		✓
Entertainment radio (DAB+)		✓
CB radio ready		✓
Seat, cloth, air suspension	✓	
Seat, suede/cloth, air suspension, heated		✓
Seat, leather/cloth, air suspension, heated/cooled		✓
Touchscreen display	✓	
Visibility: mirrors, rearview camera	✓	
Multiview (360°) vision system		✓
Cat Detect rear radar system		✓
Dedicated rearview screen		✓
Mirrors, heated		✓
Air conditioner, heater, defroster (auto temp, fan)	✓	
Sun visor, front, retractable	✓	
Sun visor, rear, retractable	✓	
Window cleaning platform, front	✓	
Windows, front, laminated	✓	
Windows, front, heavy duty		✓
Full cab window guard		✓
ON-BOARD TECHNOLOGIES		
Cat Payload scale	$\checkmark$	
Autodig with Auto Set Tires	✓	
Operator ID & machine security	✓	
Application Profiles	✓	
Job Aids	✓	
Controls Help and eOMM*	✓	
Cat Advanced Payload		✓
Cat Payload Printer		✓

<sup>\*</sup> Not available in all languages

	Standard	Optional
HYDRAULICS		
Implement system, load sensing with variable displacement piston pump	✓	
Steering system, load sensing with dedicated variable displacement piston pump	✓	
Ride control, dual accumulators	✓	
3 <sup>rd</sup> and 4 <sup>th</sup> auxiliary function with ride control		✓
Oil sampling valves, Cat XT <sup>™</sup> hoses	✓	
Quick coupler control		✓
POWER TRAIN		
Cat C9.3B engine	✓	
Electric fuel priming pump	✓	
Fuel-water separator and secondary fuel filter	✓	
Engine, air precleaner	✓	
Turbine, air precleaner		✓
Radiator, high debris		✓
Cooling fan, reversible		✓
Axles, front differential lock	✓	
Axles, auto differential locks front and rear		✓
Axles, ecology drains, AOC ready, extreme temperature seals		✓
Axles, oil cooler		✓
Transmission, planetary, automatic powershift	✓	
Torque converter with lock-up	✓	
Service brakes, hydraulic, fully enclosed wet disc, wear indicators	✓	
Integrated Braking System (IBS)	✓	
Park brake, caliper on front axles, spring applied-pressure released	✓	
ELECTRICAL		
Starting and charging system, 24V	✓	
Starter, electric, heavy duty	✓	
Cold start, 120V or 240V		✓
Lights: halogen, 4 work lights, 2 front roading lights with turn signals, 2 rearview lights	✓	
Lights: roading with turn signals		✓
Warning beacon		✓

(continued on next page)

<sup>\*\*</sup> Standard where mandated

<sup>\*\*\*</sup> Not Compatible with roading arrangements

# **972 Wheel Loader Specifications**

## Standard and Optional Equipment (continued)

Standard and optional equipment may vary. Consult your Cat dealer for details.

	Standard	Optional
MONITORING SYSTEM		
Front dash with analog gauges, LCD display, and warning lights	✓	
Primary touchscreen monitor (Cat Payload, quad screens, machine settings & messages)	✓	
Reversing strobe lights***		✓
LINKAGE		
Standard lift, Z-bar	✓	
High lift, Z-bar		✓
Kickouts: lift and tilt	✓	
ADDITIONAL EQUIPMENT		
Cat Autolube system		✓
Fenders, extensions or roading		✓
Guards: power train, crankcase, cab, cylinders, rear		✓
Biodegradable hydraulic oil		✓
High-speed oil change system		✓
Rear cab access		✓
Toolbox		✓
Wheel chocks		✓
Secondary steering system, electrical**		<b>√</b>

	Standard	Optional
SPECIAL CONFIGURATIONS		
Aggregate handler		✓
Waste and industrial		✓
Steel mill		✓
Corrosion resistant		✓

<sup>\*</sup> Not available in all languages

<sup>\*\*</sup> Standard where mandated

<sup>\*\*\*</sup> Not Compatible with roading arrangements

## **972 Environmental Declaration**

The following information applies to the machine at the time of final manufacture as configured for sale in the regions covered in this document. The content of this declaration is valid as of the date issued; however, content related to machine features and specifications are subject to change without notice. For additional information, please see the machine's Operation and Maintenance Manual.

For more information on sustainability in action and our progress, please visit https://www.caterpillar.com/en/company/sustainability.html.

#### **Engine**

- The Cat® C9.3B engine meets U.S. EPA Tier 4 Final, EU Stage V, Korea Stage V, China Nonroad Stage IV and Japan 2014 emission standards.
- Cat diesel engines are required to use ULSD (ultra-low sulfur diesel fuel with 15 ppm of sulfur or less) or ULSD blended with the following lower-carbon intensity fuels up to:
  - ✓ 20% biodiesel FAME (fatty acid methyl ester)\*
  - √ 100% renewable diesel, HVO (hydrotreated vegetable oil) and GTL (gas-to-liquid) fuels

Refer to guidelines for successful application. Please consult your Cat dealer or "Caterpillar Machine Fluids Recommendations" (SEBU6250) for details.

\*Engines with no aftertreatment devices can use higher blends, up to 100% biodiesel.

## **Air Conditioning System**

The air conditioning system on this machine contains the fluorinated greenhouse gas refrigerant R134a (Global Warming Potential = 1430). The system contains 1.6 kg (3.5 lb) of refrigerant, which has a  $\rm CO_2$  equivalent of 2.288 metric tonnes (2.522 tons).

#### **Paint**

- Based on best available knowledge, the maximum allowable concentration, measured in parts per million (PPM), of the following heavy metals in paint are:
- Barium < 0.01%
- Cadmium < 0.01%
- Chromium < 0.01%
- Lead < 0.01%

## **Sound Performance**

Operator Sound Pressure Level (ISO 6396:2008)	70 dB(A)
Exterior Sound Power Level (ISO 6395:2008)	109 dB(A)
Operator Sound Pressure Level (ISO 6396:2008)*	69 dB(A)
Exterior Sound Power Level (ISO 6395:2008)**	108 dB(A)

\*Including countries that adopt the EU and UK Directives

#### **Oils and Fluids**

- Caterpillar factory fills with ethylene glycol coolants. Cat Diesel Engine Antifreeze/Coolant (DEAC) and Cat Extended Life Coolant (ELC) can be recycled. Consult your Cat dealer for more information.
- Cat Bio HYDO<sup>TM</sup> Advanced is an EU Ecolabel approved biodegradable hydraulic oil.
- Additional fluids are likely to be present, please consult the Operations and Maintenance Manual or the Application and Installation guide for complete fluid recommendations and maintenance intervals.

## **Features and Technology**

- The following features and technology may contribute to fuel savings and/or carbon reduction. Features may vary. Consult your Cat dealer for details.
  - Autodig with Auto Set Tires provides consistent high bucket fill factors for up to 10% more productivity
- Powershift transmission with lock-up clutch increases fuel efficiency while delivering optimal performance
- Automatic engine idle shutdown system reduces idle hours
- Extended maintenance intervals reduce fluid and filter consumption
- Remote Flash and Remote Troubleshoot

## Recycling

 The materials included in machines are categorized as below with approximate weight percentage. Because of variations of product configurations, the following values in the table may vary.

Material Type	Weight Percentage
Steel	64.37%
Iron	18.45%
Nonferrous Metal	2.25%
Mixed Metal	0.25%
Mixed-Metal and Nonmetal	0.50%
Plastic	1.05%
Rubber	6.88%
Mixed Nonmetallic	0.26%
Fluid	1.92%
Other	3.35%
Uncategorized	0.72%
Total	100%

A machine with higher recyclability rate will ensure more efficient
usage of valuable natural resources and enhance End-of-Life value
of the product. According to ISO 16714 (Earthmoving machinery –
Recyclability and recoverability – Terminology and calculation method),
recyclability rate is defined as percentage by mass
(mass fraction in percent) of the new machine potentially able to
be recycled, reused, or both.

All parts in the bill of material are first evaluated by component type based on a list of components defined by the ISO 16714 and Japan CEMA (Construction Equipment Manufacturers Association) standards. Remaining parts are further evaluated for recyclability based on material type.

Because of variations of product configurations, the following value in the table may vary.

Recyclability - 98%

<sup>\*\*</sup>EU Noise Directive 2000/14/EC and UK Noise Regulation 2001 No. 1701

# **972 Wheel Loader Specifications**



# 972

# Waste & Scrap Handler

The Cat® 972 Wheel Loader Waste and Scrap Handler Package features guarding and reinforcement necessary for work in transfer stations, recycling depots, scrap yards, and demolition sites.

## **Proven Reliability**

- Cat C9.3B engine offers high power density with a combination of proven electronics, fuel, and air systems.
- Equipped with automatic Cat regeneration system, Cat Clean Emissions Module (CEM) with Diesel Particulate Filter (DPF), and Diesel Exhaust Fluid (DEF) tank and pump.
- Features an electric fuel priming pump, fuel-water separator, and secondary fuel filter.
- Thorough component design and machine validation processes result in unmatched reliability and uptime.

## **Durability**

- Waste and Scrap Handler Package adds additional steel guards all around the machine to protect your investment and keep debris out of the implement valve and engine compartments.
- Heavy-duty steel cable lower steps stand up to the harshest of conditions.
- Heavy-duty transmission and axles designed to handle waste and scrap applications.
- Automatic planetary powershift (4F/4R) transmission features durable, long-lasting components.

#### **Superior Fuel Efficiency & Productivity**

- Optional high lift linkage provides additional dump clearance.
- Optional 3rd and 4th valve hydraulics for work tools that require additional functions.
- Optional variable pitch fan and high debris cooling cores keep the cores free from debris.
- Powershift transmission with lock-up clutch increases fuel efficiency while delivering optimal performance.
- Single clutch and lock-to-lock shifting for faster acceleration and speed on grades.
- Automatic idle engine shutdown system significantly reduces idle time, overall operating hours, and fuel consumption.
- Deeply integrated engine, power train, and hydraulic systems deliver unmatched productivity and fuel efficiency.

## **Safety Features**

- Rearview camera enhances visibility behind the machine, helping you work safely and confidently.
- Optional Multiview (360°) vision system helps the operator monitor the surroundings of the machine at all times.
- Optional Cat Detect radar technology enhances awareness by monitoring the working environment and alerts operators to hazards.
- Cab access with wide door, optional remote door opening, and stair-like steps add solid stability.
- Floor-to-ceiling windshield, large mirrors with integrated spot mirrors, and rearview camera provide industry leading all-around visibility.

#### **Reduced Maintenance Time and Costs**

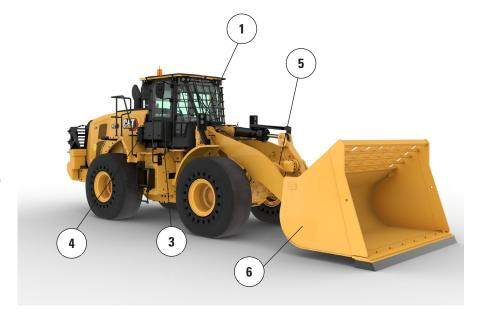
- Extended fluid and filter change intervals reduce maintenance costs by up to 20%.
- Optional turbine engine air precleaner improves air filter life.
- Remote Troubleshoot can connect the machine to the dealer service department to help diagnose problems quickly so you can get back to work.
- Remote Flash works around your schedule to ensure your machine's software is up to date for optimal performance.
- The Cat App helps you manage fleet location, hours, and maintenance schedules; it also alerts you for required maintenance and allows you to request service from your local Cat dealer.
- One-piece tilting hood makes engine compartment access fast and easy.

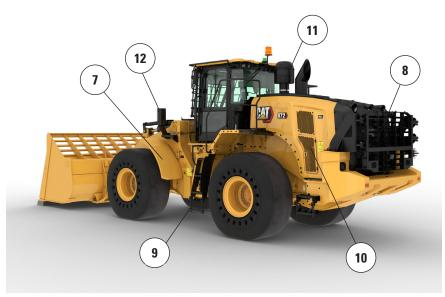
#### Work in Comfort in the All New Cab

- · Carbon cab air filter reduces cabin odors.
- Optional powered cabin precleaner filters the incoming air and pressurize the cab.
- Next-generation, easily adjustable seat and suspension for improved operator comfort. It comes in three trim levels and can be equipped with a 4-point harness.
- New in-cab dashboard and high-resolution touch display(s) are easy to use, intuitive, and user friendly.
- Sound suppression, seals, and viscous cab mounts decrease noise and vibration for a quieter work environment.
- The seat-mounted electro-hydraulic joystick steering system provides precision control and dramatically reduces arm fatigue, resulting in excellent comfort and accuracy. An HMU steering wheel is also available.

## 972 Waste and Scrap Handler Features

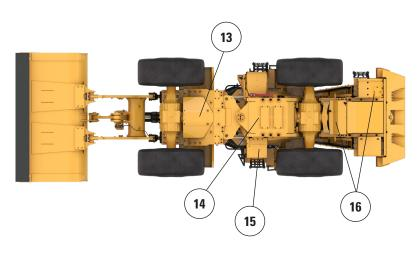
- Optional window guarding to provide impact resistance to the glass
- Added steel guards include crankcase, power train, front frame, hitch, steering cylinder, service center, cab, platform, implement valve cover, and tilt cylinder
- 3. Carbon cab air filter removes harsh odors
- Optional powered cab precleaner helps to improve cab filter life and keeps the cab pressurized
- Optional 3<sup>rd</sup> and 4<sup>th</sup> valve hydraulics available to control a large variety of work tools
- 6. Large line of Cat waste and scrap work tools





- 7. Narrow front steel fenders help to keep the windshield clean and are set inboard of the outer edge of the tire for added protection
- 8. Optional rear guard protects the rear grill and cooling package from impact
- Heavy-duty steel cable lower steps stand up to the harshest conditions
- 10. Optional variable pitch fan and high debris cooling cores help to keep the cooling package clean
- Optional turbine engine air precleaner with a trash screen option help to extend engine air filter life
- 12. Front lights are guarded and positioned close to the frame for added protection

- 13. Lower front frame guard protects vital drivetrain components and keeps trash from getting in the front frame compartment
- 14. Power train guard protects the transmission and helps keep trash out of the engine compartment
- Lower hydraulic service center guard protects the transmission filter and keep trash out of the service center
- Rear crankcase and platform guards keeps trash and debris out



## **Tire Options**

Tire Brand	BRAWLER HPS SMOOTH	BRAWLER HPS TRACTION	BRIDGESTONE	MICHELIN	MAXAM
Tire Size	26.5R25	26.5R25	26.5R25	26.5R25	26.5R25
Tread Type	N/A	N/A	L3	L3	L3
Tread Pattern	SMOOTH	TRACTION	VJT	XHA2	MS302
Casing Strength	N/A	N/A	*	**	**
Width over Tires – Maximum (empty)*	2959 mm 9'9"	2959 mm 9'9"	2988 mm 9'10"	2997 mm 9'10"	2964 mm 9'9"
Width over Tires – Maximum (loaded)*	2968 mm 9'9"	2968 mm 9'9"	3011 mm 9'11"	3020 mm 9'11"	2942 mm 9'8"
Change in Vertical Dimensions		-3 mm	-40 mm	-54 mm	-26 mm
(average of front and rear)		-0.1"	-1.6"	-2.1"	-1"
Change in Horizontal Reach		0 mm 0"	-11 mm -0.4"	-8 mm -0.3"	-18 mm -0.7"
Change in Clearance Circle to Outside of Tires		0 mm 0"	43 mm 1.7"	52 mm 2.1"	-27 mm -1"
Change in Clearance Circle to Inside of Tires		0 mm 0"	-43 mm -1.7"	-52 mm -2.1"	27 mm 1"
Change in Operating Weight (without Ballast)		-224 kg -494 lb	-4300 kg -9,482 lb	-4464 kg -9,843 lb	-4316 kg -9,517 lb
Change in Static Tipping Load – Straight		-153 kg -338 lb	-2946 kg -6,495 lb	-3058 kg -6,743 lb	-2956 kg -6,519 lb
Change in Static Tipping Load – Articulated		-136 kg -299 lb	-2602 kg -5,736 lb	-2701 kg -5,955 lb	-2611 kg -5,758 lb
Rear Axle Oscillation Angle	±8 degrees	±8 degrees	±13 degrees	±13 degrees	±13 degrees
Maximum Single-wheel Rise and Fall	310 mm 1'1"	310 mm 1'1"	502 mm 1'8"	502 mm 1'8"	502 mm 1'8"

<sup>\*</sup>Width over tire bulge and includes tire growth.

Linkage			Standard Linkage					
Bucket Type			General Purpose – Pin-On					
Edge Type		Bolt-On Cutting Edges	Teeth and Segments	Tips	Bolt-On Cutting Edges	Teeth and Segments	Tips	
Capacity – Rated	m <sup>3</sup>	4.20	4.20	4.00	4.80	4.80	4.60	
	$yd^3$	5.50	5.50	5.25	6.25	6.25	6.00	
Capacity – Rated at 110% Fill Factor	m <sup>3</sup>	4.60	4.60	4.40	5.30	5.30	5.10	
	$yd^3$	6.00	6.00	5.75	7.00	7.00	6.75	
Width	mm	3220	3271	3271	3220	3271	3271	
	ft/in	10'6"	10'8"	10'8"	10'6"	10'8"	10'8"	
16† Dump Clearance at Maximum Lift	mm	3262	3108	3108	3191	3036	3036	
and 45° Discharge	ft/in	10'8"	10'2"	10'2"	10'5"	9'11"	9'11"	
17† Reach at Maximum Lift and	mm	1305	1443	1443	1365	1501	1501	
45° Discharge	ft/in	4'3"	4'8"	4'8"	4'5"	4'11"	4'11"	
Reach at Level Lift Arm and	mm	2928	3133	3133	3022	3227	3227	
Bucket Level	ft/in	9'7"	10'3"	10'3"	9'10"	10'7"	10'7"	
A† Digging Depth	mm	66	66	36	66	66	36	
	in	2.6"	2.6"	1.4"	2.6"	2.6"	1.4"	
12† Overall Length	mm	8873	9097	9097	8967	9191	9191	
	ft/in	29'2"	29'11"	29'11"	29'6"	30'2"	30'2"	
<b>B</b> † Overall Height with Bucket at	mm	5974	5974	5974	6068	6068	6068	
Maximum Lift	ft/in	19'8"	19'8"	19'8"	19'11"	19'11"	19'11"	
Loader Clearance Circle Radius	mm	7583	7672	7672	7608	7697	7697	
with Bucket at Carry Position	ft/in	24'11"	25'3"	25'3"	25'0"	25'4"	25'4"	
Static Tipping Load, Straight	kg	18 905	18 721	18 974	18 817	18 631	20 898	
(With tire deflection)	1b	41,685	41,280	41,838	41,491	41,081	46,079	
Static Tipping Load, Straight	kg	20 180	19 994	20 251	20 108	19 920	22 590	
(No tire deflection)	1b	44,477	44,068	44,633	44,318	43,903	49,788	
Static Tipping Load,	kg	17 194	17 010	17 252	17 111	16 926	18 987	
Articulated (With tire deflection)	lb	37,913	37,508	38,040	37,730	37,321	41,867	
Static Tipping Load, Articulated	kg	18 472	18 287	18 530	18 405	18 217	20 669	
(No tire deflection)	lb	40,714	40,304	40,841	40,566	40,151	45,554	
Breakout Force(§)	kN	209	208	223	196	194	207	
	lbf	47,155	46,862	50,119	44,044	43,750	46,637	
Operating Weight*	kg	28 499	28 637	28 474	28 488	28 626	28 462	
	lb	62,812	63,115	62,756	62,786	63,090	62,730	

<sup>\*</sup> Static tipping loads and operating weights shown are based on a machine configuration with Brawler 26.5X25 Smooth solid tires, full fluids, operator, cab precleaner, fabricated counterweight with rear guard (1300 kg), flat window glass with front guard, industrial package, ride control, standard starting, narrow fenders, turbine engine precleaner, Product Link, auto diff lock axles (front/rear), power train guard, standard steering, industrial sound suppression and variable pitch fan.

<sup>†</sup> Illustration shown with Dimension charts.

<sup>(§)</sup> Measured 100 mm (4") behind tip of cutting edge with bucket hinge pin as pivot point in accordance with ISO 14397-2:2007.

<sup>(</sup>With tire deflection) Full compliance to ISO 14397-1:2007 Sections 1 thru 6, which requires 2% verification between calculations and testing.

<sup>(</sup>No tire deflection) Compliance to ISO 14397-1:2007 Sections 1 thru 5.

Other buckets are available and offerings vary by region. Consult your local Cat dealer for further details.

Linkage Standard Linkage							
Bucket Type				General Pu	rpose – Pin-On		
Edge Type		Bolt-On Cutting Edges	Teeth and Segments	Tips	Bolt-On Cutting Edges	Teeth and Segments	Tips
Capacity – Rated	m <sup>3</sup>	4.60	4.60	4.40	5.00	5.00	4.80
	$yd^3$	6.00	6.00	5.75	6.50	6.50	6.25
Capacity – Rated at 110% Fill Factor	m <sup>3</sup>	5.10	5.10	4.80	5.50	5.50	5.30
	$yd^3$	6.75	6.75	6.25	7.25	7.25	7.00
Width	mm	3220	3271	3271	3220	3271	3271
	ft/in	10'6"	10'8"	10'8"	10'6"	10'8"	10'8"
16† Dump Clearance at Maximum Lift	mm	3224	3070	3070	3174	3019	3019
and 45° Discharge	ft/in	10'6"	10'0"	10'0"	10'4"	9'10"	9'10"
17† Reach at Maximum Lift and	mm	1336	1473	1473	1380	1516	1516
45° Discharge	ft/in	4'4"	4'9"	4'9"	4'6"	4'11"	4'11"
Reach at Level Lift Arm and	mm	2977	3182	3182	3045	3250	3250
Bucket Level	ft/in	9'9"	10'5"	10'5"	9'11"	10'7"	10'7"
A† Digging Depth	mm	66	66	36	66	66	36
. 65 6 1	in	2.6"	2.6"	1.4"	2.6"	2.6"	1.4"
12† Overall Length	mm	8922	9146	9146	8990	9214	9214
	ft/in	29'4"	30'1"	30'1"	29'6"	30'3"	30'3"
<b>B</b> † Overall Height with Bucket at	mm	6232	6232	6232	6321	6321	6321
Maximum Lift	ft/in	20'6"	20'6"	20'6"	20'9"	20'9"	20'9"
Loader Clearance Circle Radius	mm	7596	7685	7685	7615	7704	7704
with Bucket at Carry Position	ft/in	25'0"	25'3"	25'3"	25'0"	25'4"	25'4"
Static Tipping Load, Straight	kg	18 792	18 607	18 867	18 916	18 729	18 969
(With tire deflection)	lb	41,436	41,029	41,601	41,710	41,298	41,826
Static Tipping Load, Straight	kg	20 077	19 890	20 152	20 209	20 020	20 261
(No tire deflection)	lb	44,250	43,838	44,415	44,541	44,124	44,656
Static Tipping Load,	kg	17 084	16 900	17 146	17 210	17 024	17 251
Articulated (With tire deflection)	lb	37,671	37,264	37,807	37,949	37,538	38,039
Static Tipping Load, Articulated	kg	18 372	18 186	18 433	18 506	18 317	18 545
(No tire deflection)	lb	40,494	40,082	40,627	40,787	40,371	40,874
Breakout Force(§)	kN	202	200	214	198	197	210
	lbf	45,450	45,156	48,209	44,603	44,309	47,188
Operating Weight*	kg	28 560	28 698	28 534	28 601	28 739	28 575
- 5 5	lb	62,945	63,249	62,889	63,035	63,339	62,979

<sup>\*</sup> Static tipping loads and operating weights shown are based on a machine configuration with Brawler 26.5X25 Smooth solid tires, full fluids, operator, cab precleaner, fabricated counterweight with rear guard (1300 kg), flat window glass with front guard, industrial package, ride control, standard starting, narrow fenders, turbine engine precleaner, Product Link, auto diff lock axles (front/rear), power train guard, standard steering, industrial sound suppression and variable pitch fan.

<sup>†</sup> Illustration shown with Dimension charts.

<sup>(§)</sup> Measured 100 mm (4") behind tip of cutting edge with bucket hinge pin as pivot point in accordance with ISO 14397-2:2007.

<sup>(</sup>With tire deflection) Full compliance to ISO 14397-1:2007 Sections 1 thru 6, which requires 2% verification between calculations and testing.

<sup>(</sup>No tire deflection) Compliance to ISO 14397-1:2007 Sections 1 thru 5.

Other buckets are available and offerings vary by region. Consult your local Cat dealer for further details.

Linkage		Standard Linkage						
Bucket Type		General Purpose – Pin-On			General Pu	rpose – Hook-O	n – Fusion	
Edge Type		Bolt-On Cutting Edges	Teeth and Segments	Tips	Bolt-On Cutting Edges	Teeth and Segments	Tips	
Capacity – Rated	m <sup>3</sup>	4.40	4.40	4.20	4.20	4.20	4.00	
	$yd^3$	5.75	5.75	5.50	5.50	5.50	5.25	
Capacity – Rated at 110% Fill Factor	m <sup>3</sup>	4.80	4.80	4.60	4.60	4.60	4.40	
	$yd^3$	6.25	6.25	6.00	6.00	6.00	5.75	
Width	mm	3220	3271	3271	3220	3271	3271	
	ft/in	10'6"	10'8"	10'8"	10'6"	10'8"	10'8"	
16† Dump Clearance at Maximum Lift	mm	3266	3113	3113	3232	3078	3078	
and 45° Discharge	ft/in	10'8"	10'2"	10'2"	10'7"	10'1"	10'1"	
17† Reach at Maximum Lift and	mm	1300	1438	1438	1340	1477	1477	
45° Discharge	ft/in	4'3"	4'8"	4'8"	4'4"	4'10"	4'10"	
Reach at Level Lift Arm and	mm	2921	3126	3126	2973	3178	3178	
Bucket Level	ft/in	9'7"	10'3"	10'3"	9'9"	10'5"	10'5"	
A† Digging Depth	mm	66	66	36	66	66	36	
	in	2.6"	2.6"	1.4"	2.6"	2.6"	1.4"	
12† Overall Length	mm	8866	9090	9090	8918	9143	9143	
	ft/in	29'2"	29'10"	29'10"	29'4"	30'0"	30'0"	
<b>B</b> † Overall Height with Bucket at	mm	6267	6267	6267	6073	6073	6073	
Maximum Lift	ft/in	20'7"	20'7"	20'7"	20'0"	20'0"	20'0"	
Loader Clearance Circle Radius	mm	7581	7670	7670	7612	7705	7705	
with Bucket at Carry Position	ft/in	24'11"	25'2"	25'2"	25'0"	25'4"	25'4"	
Static Tipping Load, Straight	kg	18 953	18 769	19 021	18 390	18 207	18 564	
(With tire deflection)	1b	41,791	41,386	41,941	40,550	40,147	40,933	
Static Tipping Load, Straight	kg	20 241	20 055	20 310	19 654	19 469	19 840	
(No tire deflection)	1b	44,611	44,201	44,763	43,319	42,910	43,728	
Static Tipping Load,	kg	17 238	17 054	17 293	16 697	16 513	16 857	
Articulated (With tire deflection)	lb	38,009	37,603	38,130	36,816	36,412	37,170	
Static Tipping Load, Articulated	kg	18 528	18 342	18 583	17 964	17 779	18 136	
(No tire deflection)	lb	40,836	40,426	40,959	39,593	39,184	39,973	
Breakout Force(§)	kN	210	209	224	202	201	215	
	lbf	47,385	47,092	50,378	45,582	45,289	48,356	
Operating Weight*	kg	28 505	28 643	28 479	28 874	29 011	28 848	
	lb	62,824	63,128	62,768	63,637	63,941	63,581	

<sup>\*</sup> Static tipping loads and operating weights shown are based on a machine configuration with Brawler 26.5X25 Smooth solid tires, full fluids, operator, cab precleaner, fabricated counterweight with rear guard (1300 kg), flat window glass with front guard, industrial package, ride control, standard starting, narrow fenders, turbine engine precleaner, Product Link, auto diff lock axles (front/rear), power train guard, standard steering, industrial sound suppression and variable pitch fan.

<sup>†</sup> Illustration shown with Dimension charts.

<sup>(§)</sup> Measured 100 mm (4") behind tip of cutting edge with bucket hinge pin as pivot point in accordance with ISO 14397-2:2007.

<sup>(</sup>With tire deflection) Full compliance to ISO 14397-1:2007 Sections 1 thru 6, which requires 2% verification between calculations and testing.

<sup>(</sup>No tire deflection) Compliance to ISO 14397-1:2007 Sections 1 thru 5.

Other buckets are available and offerings vary by region. Consult your local Cat dealer for further details.

Linkage				Standa	rd Linkage		
Bucket Type			Ge	neral Purpose	– Hook-On – Fusi	on	
Edge Type		Bolt-On Cutting Edges	Teeth and Segments	Tips	Bolt-On Cutting Edges	Teeth and Segments	Tips
Capacity – Rated	$m^3$	4.60	4.60	4.40	4.80	4.80	4.60
	$yd^3$	6.00	6.00	5.75	6.25	6.25	6.00
Capacity – Rated at 110% Fill Factor	m <sup>3</sup>	5.10	5.10	4.80	5.30	5.30	5.10
	$yd^3$	6.75	6.75	6.25	7.00	7.00	6.75
Width	mm	3220	3271	3271	3220	3271	3271
	ft/in	10'6"	10'8"	10'8"	10'6"	10'8"	10'8"
6† Dump Clearance at Maximum Lift	mm	3194	3040	3040	3167	3012	3012
and 45° Discharge	ft/in	10'5"	9'11"	9'11"	10'4"	9'10"	9'10"
17† Reach at Maximum Lift and	mm	1370	1508	1508	1392	1528	1528
45° Discharge	ft/in	4'5"	4'11"	4'11"	4'6"	5'0"	5'0"
Reach at Level Lift Arm and	mm	3023	3228	3228	3058	3263	3263
Bucket Level	ft/in	9'11"	10'7"	10'7"	10'0"	10'8"	10'8"
A† Digging Depth	mm	66	66	36	66	66	36
	in	2.6"	2.6"	1.4"	2.6"	2.6"	1.4"
2† Overall Length	mm	8968	9192	9192	9003	9227	9227
	ft/in	29'6"	30'2"	30'2"	29'7"	30'4"	30'4"
<b>B</b> † Overall Height with Bucket at	mm	6248	6248	6248	6307	6307	6307
Maximum Lift	ft/in	20'6"	20'6"	20'6"	20'9"	20'9"	20'9"
Loader Clearance Circle Radius	mm	7626	7720	7720	7636	7730	7730
with Bucket at Carry Position	ft/in	25'1"	25'4"	25'4"	25'1"	25'5"	25'5"
Static Tipping Load, Straight	kg	18 242	18 057	18 414	18 234	18 048	18 403
(With tire deflection)	lb	40,223	39,816	40,602	40,205	39,796	40,579
Static Tipping Load, Straight	kg	19 515	19 329	19 699	19 513	19 325	19 695
(No tire deflection)	lb	43,012	42,601	43,418	43,007	42,594	43,409
Static Tipping Load,	kg	16 551	16 366	16 710	16 543	16 358	16 700
Articulated (With tire deflection)	lb	36,494	36,088	36,845	36,477	36,069	36,824
Static Tipping Load, Articulated	kg	17 827	17 641	17 998	17 825	17 638	17 995
(No tire deflection)	lb	39,291	38,880	39,669	39,288	38,874	39,661
Breakout Force(§)	kN	195	194	206	190	189	201
	lbf	43,909	43,615	46,493	42,866	42,572	45,331
Operating Weight*	kg	28 974	29 112	28 949	28 969	29 107	28 944
	lb	63,858	64,162	63,803	63,848	64,152	63,792

<sup>\*</sup> Static tipping loads and operating weights shown are based on a machine configuration with Brawler 26.5X25 Smooth solid tires, full fluids, operator, cab precleaner, fabricated counterweight with rear guard (1300 kg), flat window glass with front guard, industrial package, ride control, standard starting, narrow fenders, turbine engine precleaner, Product Link, auto diff lock axles (front/rear), power train guard, standard steering, industrial sound suppression and variable pitch fan.

<sup>†</sup> Illustration shown with Dimension charts.

<sup>(§)</sup> Measured 100 mm (4") behind tip of cutting edge with bucket hinge pin as pivot point in accordance with ISO 14397-2:2007.

<sup>(</sup>With tire deflection) Full compliance to ISO 14397-1:2007 Sections 1 thru 6, which requires 2% verification between calculations and testing.

<sup>(</sup>No tire deflection) Compliance to ISO 14397-1:2007 Sections 1 thru 5.

Other buckets are available and offerings vary by region. Consult your local Cat dealer for further details.

Linkage	Standard Linkage								
Bucket Type		General Purpose – Hook-On – Fusion							
Edge Type		Bolt-On Cutting Edges	Teeth and Segments	Tips	Bolt-On Cutting Edges	Teeth and Segments	Tips		
Capacity – Rated	m³	5.00	5.00	4.80	4.40	4.40	4.20		
	$yd^3$	6.50	6.50	6.25	5.75	5.75	5.50		
Capacity - Rated at 110% Fill Factor	$m^3$	5.50	5.50	5.30	4.80	4.80	4.60		
	$yd^3$	7.25	7.25	7.00	6.25	6.25	6.00		
Width	mm	3220	3271	3271	3220	3271	3271		
	ft/in	10'6"	10'8"	10'8"	10'6"	10'8"	10'8"		
16† Dump Clearance at Maximum Lift	mm	3143	2988	2988	3237	3084	3084		
and 45° Discharge	ft/in	10'3"	9'9"	9'9"	10'7"	10'1"	10'1"		
17† Reach at Maximum Lift and	mm	1413	1549	1549	1335	1473	1473		
45° Discharge	ft/in	4'7"	5'1"	5'1"	4'4"	4'10"	4'10"		
Reach at Level Lift Arm and	mm	3090	3295	3295	2966	3171	3171		
Bucket Level	ft/in	10'1"	10'9"	10'9"	9'8"	10'4"	10'4"		
A† Digging Depth	mm	66	66	36	66	66	36		
	in	2.6"	2.6"	1.4"	2.6"	2.6"	1.4"		
12† Overall Length	mm	9035	9260	9260	8911	9136	9136		
	ft/in	29'8"	30'5"	30'5"	29'3"	30'0"	30'0"		
<b>B</b> † Overall Height with Bucket at	mm	6333	6333	6333	6242	6242	6242		
Maximum Lift	ft/in	20'10"	20'10"	20'10"	20'6"	20'6"	20'6"		
Loader Clearance Circle Radius	mm	7646	7740	7740	7610	7703	7703		
with Bucket at Carry Position	ft/in	25'2"	25'5"	25'5"	25'0"	25'4"	25'4"		
Static Tipping Load, Straight	kg	18 114	17 928	18 281	18 394	18 211	18 573		
(With tire deflection)	lb	39,941	39,531	40,310	40,559	40,155	40,954		
Static Tipping Load, Straight	kg	19 396	19 208	19 576	19 670	19 484	19 862		
(No tire deflection)	lb	42,750	42,335	43,145	43,353	42,944	43,777		
Static Tipping Load,	kg	16 424	16 239	16 579	16 696	16 512	16 862		
Articulated (With tire deflection)	lb	36,215	35,806	36,557	36,814	36,410	37,180		
Static Tipping Load, Articulated	kg	17 710	17 521	17 876	17 975	17 789	18 153		
(No tire deflection)	lb	39,033	38,618	39,400	39,617	39,207	40,010		
Breakout Force(§)	kN	186	184	196	203	202	216		
	lbf	41,851	41,556	44,208	45,755	45,462	48,554		
Operating Weight*	kg	29 060	29 198	29 035	28 915	29 053	28 890		
	lb	64,047	64,351	63,992	63,729	64,033	63,673		

<sup>\*</sup> Static tipping loads and operating weights shown are based on a machine configuration with Brawler 26.5X25 Smooth solid tires, full fluids, operator, cab precleaner, fabricated counterweight with rear guard (1300 kg), flat window glass with front guard, industrial package, ride control, standard starting, narrow fenders, turbine engine precleaner, Product Link, auto diff lock axles (front/rear), power train guard, standard steering, industrial sound suppression and variable pitch fan.

<sup>†</sup> Illustration shown with Dimension charts.

<sup>(§)</sup> Measured 100 mm (4") behind tip of cutting edge with bucket hinge pin as pivot point in accordance with ISO 14397-2:2007.

<sup>(</sup>With tire deflection) Full compliance to ISO 14397-1:2007 Sections 1 thru 6, which requires 2% verification between calculations and testing.

<sup>(</sup>No tire deflection) Compliance to ISO 14397-1:2007 Sections 1 thru 5.

Other buckets are available and offerings vary by region. Consult your local Cat dealer for further details.

Linkage	Standard Linkage							
Bucket Type		High Dump – Hook-On – Fusion	Waste, Dozing – Pin-On	Waste, Load & Carry – Pin-On	Waste, Top Clamp - Pin-On			
Edge Type		Bolt-On Cutting Edges	Steel Bolt-On Cutting Edges	Steel Bolt-On Cutting Edges	Steel Bolt-On Cutting Edges			
Capacity – Rated	m <sup>3</sup>	5.35	7.40	6.50	5.00			
	yd³	7.00	9.75	8.50	6.50			
Capacity – Rated at 110% Fill Factor	m <sup>3</sup>	5.90	8.10	7.20	5.50			
	$yd^3$	7.75	10.50	9.50	7.25			
Width	mm	3059	3357	3357	3357			
	ft/in	10'0"	11'0"	11'0"	11'0"			
16† Dump Clearance at Maximum Lift	mm	2851	2893	3173	2679			
and 45° Discharge	ft/in	9'4"	9'5"	10'4"	8'9"			
17† Reach at Maximum Lift and	mm	1532	1478	1198	1692			
45° Discharge	ft/in	5'0"	4'10"	3'11"	5'6"			
Reach at Level Lift Arm and	mm	3396	3329	2932	3631			
Bucket Level	ft/in	11'1"	10'11"	9'7"	11'10"			
A† Digging Depth	mm	89	57	97	57			
	in	3.5"	2.2"	3.8"	2.2"			
12† Overall Length	mm	9359	9298	8901	9600			
	ft/in	30'9"	30'7"	29'3"	31'6"			
<b>B</b> † Overall Height with Bucket at	mm	6444	6599	6822	5739			
Maximum Lift	ft/in	21'2"	21'8"	22'5"	18'10"			
Loader Clearance Circle Radius	mm	7675	7767	7659	7853			
with Bucket at Carry Position	ft/in	25'3"	25'6"	25'2"	25'10"			
Static Tipping Load, Straight	kg	16 777	17 164	18 767	15 102			
(With tire deflection)	lb	36,994	37,846	41,381	33,299			
Static Tipping Load, Straight	kg	18 013	18 451	20 236	16 187			
(No tire deflection)	lb	39,701	40,666	44,600	35,678			
Static Tipping Load,	kg	15 156	15 511	17 001	13 559			
Articulated (With tire deflection)	lb	33,420	34,202	37,487	29,898			
Static Tipping Load, Articulated	kg	16 396	16 802	18 468	14 654			
(No tire deflection)	lb	36,138	37,032	40,704	32,297			
Breakout Force(§)	kN	152	165	204	135			
	lbf	34,289	37,096	45,954	30,551			
Operating Weight*	kg	29 507	29 426	29 203	30 352			
	lb	65,033	64,855	64,362	66,896			

<sup>\*</sup> Static tipping loads and operating weights shown are based on a machine configuration with Brawler 26.5X25 Smooth solid tires, full fluids, operator, cab precleaner, fabricated counterweight with rear guard (1300 kg), flat window glass with front guard, industrial package, ride control, standard starting, narrow fenders, turbine engine precleaner, Product Link, auto diff lock axles (front/rear), power train guard, standard steering, industrial sound suppression and variable pitch fan.

<sup>†</sup> Illustration shown with Dimension charts.

<sup>(§)</sup> Measured 100 mm (4") behind tip of cutting edge with bucket hinge pin as pivot point in accordance with ISO 14397-2:2007.

<sup>(</sup>With tire deflection) Full compliance to ISO 14397-1:2007 Sections 1 thru 6, which requires 2% verification between calculations and testing.

<sup>(</sup>No tire deflection) Compliance to ISO 14397-1:2007 Sections 1 thru 5.

Other buckets are available and offerings vary by region. Consult your local Cat dealer for further details.

Linkage	High Lift Linkage								
Bucket Type		General Purpose – Pin-On							
Edge Type		Bolt-On Cutting Edges	Teeth and Segments	Tips	Bolt-On Cutting Edges	Teeth and Segments	Tips		
Capacity – Rated	$m^3$	4.20	4.20	4.00	4.80	4.80	4.60		
	$yd^3$	5.50	5.50	5.25	6.25	6.25	6.00		
Capacity – Rated at 110% Fill Factor	m <sup>3</sup>	4.60	4.60	4.40	5.30	5.30	5.10		
	$yd^3$	6.00	6.00	5.75	7.00	7.00	6.75		
Width	mm	3220	3271	3271	3220	3271	3271		
	ft/in	10'6"	10'8"	10'8"	10'6"	10'8"	10'8"		
16† Dump Clearance at Maximum Lift	mm	3262	3108	3108	3191	3036	3036		
and 45° Discharge	ft/in	10'8"	10'2"	10'2"	10'5"	9'11"	9'11"		
17† Reach at Maximum Lift and	mm	1305	1443	1443	1365	1501	1501		
45° Discharge	ft/in	4'3"	4'8"	4'8"	4'5"	4'11"	4'11"		
Reach at Level Lift Arm and	mm	2928	3133	3133	3022	3227	3227		
Bucket Level	ft/in	9'7"	10'3"	10'3"	9'10"	10'7"	10'7"		
A† Digging Depth	mm	66	66	36	66	66	36		
	in	2.6"	2.6"	1.4"	2.6"	2.6"	1.4"		
12† Overall Length	mm	8873	9097	9097	8967	9191	9191		
	ft/in	29'2"	29'11"	29'11"	29'6"	30'2"	30'2"		
B† Overall Height with Bucket at	mm	5974	5974	5974	6068	6068	6068		
Maximum Lift	ft/in	19'8"	19'8"	19'8"	19'11"	19'11"	19'11"		
Loader Clearance Circle Radius	mm	7583	7672	7672	7608	7697	7697		
with Bucket at Carry Position	ft/in	24'11"	25'3"	25'3"	25'0"	25'4"	25'4"		
Static Tipping Load, Straight	kg	18 905	18 721	18 974	18 817	18 631	20 898		
(With tire deflection)	1b	41,685	41,280	41,838	41,491	41,081	46,079		
Static Tipping Load, Straight	kg	20 180	19 994	20 251	20 108	19 920	22 590		
(No tire deflection)	1b	44,477	44,068	44,633	44,318	43,903	49,788		
Static Tipping Load,	kg	17 194	17 010	17 252	17 111	16 926	18 987		
Articulated (With tire deflection)	lb	37,913	37,508	38,040	37,730	37,321	41,867		
Static Tipping Load, Articulated	kg	18 472	18 287	18 530	18 405	18 217	20 669		
(No tire deflection)	lb	40,714	40,304	40,841	40,566	40,151	45,554		
Breakout Force(§)	kN	209	208	223	196	194	207		
	lbf	47,155	46,862	50,119	44,044	43,750	46,637		
Operating Weight*	kg	28 499	28 637	28 474	28 488	28 626	28 462		
	lb	62,812	63,115	62,756	62,786	63,090	62,730		

<sup>\*</sup> Static tipping loads and operating weights shown are based on a machine configuration with Brawler 26.5X25 Smooth solid tires, full fluids, operator, cab precleaner, fabricated counterweight with rear guard (1300 kg), flat window glass with front guard, industrial package, ride control, standard starting, narrow fenders, turbine engine precleaner, Product Link, auto diff lock axles (front/rear), power train guard, standard steering, industrial sound suppression and variable pitch fan.

<sup>†</sup> Illustration shown with Dimension charts.

<sup>(§)</sup> Measured 100 mm (4") behind tip of cutting edge with bucket hinge pin as pivot point in accordance with ISO 14397-2:2007.

<sup>(</sup>With tire deflection) Full compliance to ISO 14397-1:2007 Sections 1 thru 6, which requires 2% verification between calculations and testing.

<sup>(</sup>No tire deflection) Compliance to ISO 14397-1:2007 Sections 1 thru 5.

Other buckets are available and offerings vary by region. Consult your local Cat dealer for further details.

Linkage	High Lift Linkage							
Bucket Type		General Purpose — Pin-On						
Edge Type		Bolt-On Cutting Edges	Teeth and Segments	Tips	Bolt-On Cutting Edges	Teeth and Segments	Tips	
Capacity – Rated	$m^3$	4.60	4.60	4.40	5.00	5.00	4.80	
	$yd^3$	6.00	6.00	5.75	6.50	6.50	6.25	
Capacity – Rated at 110% Fill Factor	m <sup>3</sup>	5.10	5.10	4.80	5.50	5.50	5.30	
	$yd^3$	6.75	6.75	6.25	7.25	7.25	7.00	
Width	mm	3220	3271	3271	3220	3271	3271	
	ft/in	10'6"	10'8"	10'8"	10'6"	10'8"	10'8"	
16† Dump Clearance at Maximum Lift	mm	3224	3070	3070	3174	3019	3019	
and 45° Discharge	ft/in	10'6"	10'0"	10'0"	10'4"	9'10"	9'10"	
17† Reach at Maximum Lift and	mm	1336	1473	1473	1380	1516	1516	
45° Discharge	ft/in	4'4"	4'9"	4'9"	4'6"	4'11"	4'11"	
Reach at Level Lift Arm and	mm	2977	3182	3182	3045	3250	3250	
Bucket Level	ft/in	9'9"	10'5"	10'5"	9'11"	10'7"	10'7"	
A† Digging Depth	mm	66	66	36	66	66	36	
	in	2.6"	2.6"	1.4"	2.6"	2.6"	1.4"	
12† Overall Length	mm	8922	9146	9146	8990	9214	9214	
	ft/in	29'4"	30'1"	30'1"	29'6"	30'3"	30'3"	
<b>B</b> † Overall Height with Bucket at	mm	6232	6232	6232	6321	6321	6321	
Maximum Lift	ft/in	20'6"	20'6"	20'6"	20'9"	20'9"	20'9"	
Loader Clearance Circle Radius	mm	7596	7685	7685	7615	7704	7704	
with Bucket at Carry Position	ft/in	25'0"	25'3"	25'3"	25'0"	25'4"	25'4"	
Static Tipping Load, Straight	kg	18 792	18 607	18 867	18 916	18 729	18 969	
(With tire deflection)	lb	41,436	41,029	41,601	41,710	41,298	41,826	
Static Tipping Load, Straight	kg	20 077	19 890	20 152	20 209	20 020	20 261	
(No tire deflection)	lb	44,250	43,838	44,415	44,541	44,124	44,656	
Static Tipping Load,	kg	17 084	16 900	17 146	17 210	17 024	17 251	
Articulated (With tire deflection)	lb	37,671	37,264	37,807	37,949	37,538	38,039	
Static Tipping Load, Articulated	kg	18 372	18 186	18 433	18 506	18 317	18 545	
(No tire deflection)	lb	40,494	40,082	40,627	40,787	40,371	40,874	
Breakout Force(§)	kN	202	200	214	198	197	210	
	lbf	45,450	45,156	48,209	44,603	44,309	47,188	
Operating Weight*	kg	28 560	28 698	28 534	28 601	28 739	28 575	
	lb	62,945	63,249	62,889	63,035	63,339	62,979	

<sup>\*</sup> Static tipping loads and operating weights shown are based on a machine configuration with Brawler 26.5X25 Smooth solid tires, full fluids, operator, cab precleaner, fabricated counterweight with rear guard (1300 kg), flat window glass with front guard, industrial package, ride control, standard starting, narrow fenders, turbine engine precleaner, Product Link, auto diff lock axles (front/rear), power train guard, standard steering, industrial sound suppression and variable pitch fan.

<sup>†</sup> Illustration shown with Dimension charts.

<sup>(§)</sup> Measured 100 mm (4") behind tip of cutting edge with bucket hinge pin as pivot point in accordance with ISO 14397-2:2007.

<sup>(</sup>With tire deflection) Full compliance to ISO 14397-1:2007 Sections 1 thru 6, which requires 2% verification between calculations and testing.

<sup>(</sup>No tire deflection) Compliance to ISO 14397-1:2007 Sections 1 thru 5.

Other buckets are available and offerings vary by region. Consult your local Cat dealer for further details.

Linkage	High Lift Linkage							
Bucket Type		Gener	al Purpose – Pi	n-On	General Purpose – Hook-On – Fusion			
Edge Type		Bolt-On Cutting Edges	Teeth and Segments	Tips	Bolt-On Cutting Edges	Teeth and Segments	Tips	
Capacity – Rated	m <sup>3</sup>	4.40	4.40	4.20	4.20	4.20	4.00	
	$yd^3$	5.75	5.75	5.50	5.50	5.50	5.25	
Capacity - Rated at 110% Fill Factor	$m^3$	4.80	4.80	4.60	4.60	4.60	4.40	
	$yd^3$	6.25	6.25	6.00	6.00	6.00	5.75	
Width	mm	3220	3271	3271	3220	3271	3271	
	ft/in	10'6"	10'8"	10'8"	10'6"	10'8"	10'8"	
16† Dump Clearance at Maximum Lift	mm	3266	3113	3113	3232	3078	3078	
and 45° Discharge	ft/in	10'8"	10'2"	10'2"	10'7"	10'1"	10'1"	
17† Reach at Maximum Lift and	mm	1300	1438	1438	1340	1477	1477	
45° Discharge	ft/in	4'3"	4'8"	4'8"	4'4"	4'10"	4'10"	
Reach at Level Lift Arm and	mm	2921	3126	3126	2973	3178	3178	
Bucket Level	ft/in	9'7"	10'3"	10'3"	9'9"	10'5"	10'5"	
A† Digging Depth	mm	66	66	36	66	66	36	
	in	2.6"	2.6"	1.4"	2.6"	2.6"	1.4"	
12† Overall Length	mm	8866	9090	9090	8918	9143	9143	
	ft/in	29'2"	29'10"	29'10"	29'4"	30'0"	30'0"	
<b>B</b> † Overall Height with Bucket at	mm	6267	6267	6267	6073	6073	6073	
Maximum Lift	ft/in	20'7"	20'7"	20'7"	20'0"	20'0"	20'0"	
Loader Clearance Circle Radius	mm	7581	7670	7670	7612	7705	7705	
with Bucket at Carry Position	ft/in	24'11"	25'2"	25'2"	25'0"	25'4"	25'4"	
Static Tipping Load, Straight	kg	18 953	18 769	19 021	18 390	18 207	18 564	
(With tire deflection)	1b	41,791	41,386	41,941	40,550	40,147	40,933	
Static Tipping Load, Straight	kg	20 241	20 055	20 310	19 654	19 469	19 840	
(No tire deflection)	1b	44,611	44,201	44,763	43,319	42,910	43,728	
Static Tipping Load,	kg	17 238	17 054	17 293	16 697	16 513	16 857	
Articulated (With tire deflection)	1b	38,009	37,603	38,130	36,816	36,412	37,170	
Static Tipping Load, Articulated	kg	18 528	18 342	18 583	17 964	17 779	18 136	
(No tire deflection)	lb	40,836	40,426	40,959	39,593	39,184	39,973	
Breakout Force(§)	kN	210	209	224	202	201	215	
	lbf	47,385	47,092	50,378	45,582	45,289	48,356	
Operating Weight*	kg	28 505	28 643	28 479	28 874	29 011	28 848	
	lb	62,824	63,128	62,768	63,637	63,941	63,581	

<sup>\*</sup> Static tipping loads and operating weights shown are based on a machine configuration with Brawler 26.5X25 Smooth solid tires, full fluids, operator, cab precleaner, fabricated counterweight with rear guard (1300 kg), flat window glass with front guard, industrial package, ride control, standard starting, narrow fenders, turbine engine precleaner, Product Link, auto diff lock axles (front/rear), power train guard, standard steering, industrial sound suppression and variable pitch fan.

<sup>†</sup> Illustration shown with Dimension charts.

<sup>(§)</sup> Measured 100 mm (4") behind tip of cutting edge with bucket hinge pin as pivot point in accordance with ISO 14397-2:2007.

<sup>(</sup>With tire deflection) Full compliance to ISO 14397-1:2007 Sections 1 thru 6, which requires 2% verification between calculations and testing.

<sup>(</sup>No tire deflection) Compliance to ISO 14397-1:2007 Sections 1 thru 5.

Other buckets are available and offerings vary by region. Consult your local Cat dealer for further details.

Linkage			High Lift Linkage					
Bucket Type	General Purpose – Hook-On – Fusion							
Edge Type		Bolt-On Cutting Edges	Teeth and Segments	Tips	Bolt-On Cutting Edges	Teeth and Segments	Tips	
Capacity – Rated	$m^3$	4.60	4.60	4.40	4.80	4.80	4.60	
	$yd^3$	6.00	6.00	5.75	6.25	6.25	6.00	
Capacity – Rated at 110% Fill Factor	$m^3$	5.10	5.10	4.80	5.30	5.30	5.10	
	$yd^3$	6.75	6.75	6.25	7.00	7.00	6.75	
Width	mm	3220	3271	3271	3220	3271	3271	
	ft/in	10'6"	10'8"	10'8"	10'6"	10'8"	10'8"	
6† Dump Clearance at Maximum Lift	mm	3194	3040	3040	3167	3012	3012	
and 45° Discharge	ft/in	10'5"	9'11"	9'11"	10'4"	9'10"	9'10"	
7† Reach at Maximum Lift and	mm	1370	1508	1508	1392	1528	1528	
45° Discharge	ft/in	4'5"	4'11"	4'11"	4'6"	5'0"	5'0"	
Reach at Level Lift Arm and	mm	3023	3228	3228	3058	3263	3263	
Bucket Level	ft/in	9'11"	10'7"	10'7"	10'0"	10'8"	10'8"	
A† Digging Depth	mm	66	66	36	66	66	36	
	in	2.6"	2.6"	1.4"	2.6"	2.6"	1.4"	
2† Overall Length	mm	8968	9192	9192	9003	9227	9227	
	ft/in	29'6"	30'2"	30'2"	29'7"	30'4"	30'4"	
<b>B</b> † Overall Height with Bucket at	mm	6248	6248	6248	6307	6307	6307	
Maximum Lift	ft/in	20'6"	20'6"	20'6"	20'9"	20'9"	20'9"	
Loader Clearance Circle Radius	mm	7626	7720	7720	7636	7730	7730	
with Bucket at Carry Position	ft/in	25'1"	25'4"	25'4"	25'1"	25'5"	25'5"	
Static Tipping Load, Straight	kg	18 242	18 057	18 414	18 234	18 048	18 403	
(With tire deflection)	lb	40,223	39,816	40,602	40,205	39,796	40,579	
Static Tipping Load, Straight	kg	19 515	19 329	19 699	19 513	19 325	19 695	
(No tire deflection)	lb	43,012	42,601	43,418	43,007	42,594	43,409	
Static Tipping Load,	kg	16 551	16 366	16 710	16 543	16 358	16 700	
Articulated (With tire deflection)	lb	36,494	36,088	36,845	36,477	36,069	36,824	
Static Tipping Load, Articulated	kg	17 827	17 641	17 998	17 825	17 638	17 995	
(No tire deflection)	lb	39,291	38,880	39,669	39,288	38,874	39,661	
Breakout Force(§)	kN	195	194	206	190	189	201	
	lbf	43,909	43,615	46,493	42,866	42,572	45,331	
Operating Weight*	kg	28 974	29 112	28 949	28 969	29 107	28 944	
	lb	63,858	64,162	63,803	63,848	64,152	63,792	

<sup>\*</sup> Static tipping loads and operating weights shown are based on a machine configuration with Brawler 26.5X25 Smooth solid tires, full fluids, operator, cab precleaner, fabricated counterweight with rear guard (1300 kg), flat window glass with front guard, industrial package, ride control, standard starting, narrow fenders, turbine engine precleaner, Product Link, auto diff lock axles (front/rear), power train guard, standard steering, industrial sound suppression and variable pitch fan.

<sup>†</sup> Illustration shown with Dimension charts.

<sup>(§)</sup> Measured 100 mm (4") behind tip of cutting edge with bucket hinge pin as pivot point in accordance with ISO 14397-2:2007.

<sup>(</sup>With tire deflection) Full compliance to ISO 14397-1:2007 Sections 1 thru 6, which requires 2% verification between calculations and testing.

<sup>(</sup>No tire deflection) Compliance to ISO 14397-1:2007 Sections 1 thru 5.

Other buckets are available and offerings vary by region. Consult your local Cat dealer for further details.

Linkage			High Li	ft Linkage				
Bucket Type	General Purpose – Hook-On – Fusion							
Edge Type		Bolt-On Cutting Edges	Teeth and Segments	Tips	Bolt-On Cutting Edges	Teeth and Segments	Tips	
Capacity – Rated	$m^3$	5.00	5.00	4.80	4.40	4.40	4.20	
	$yd^3$	6.50	6.50	6.25	5.75	5.75	5.50	
Capacity - Rated at 110% Fill Factor	$m^3$	5.50	5.50	5.30	4.80	4.80	4.60	
	$yd^3$	7.25	7.25	7.00	6.25	6.25	6.00	
Width	mm	3220	3271	3271	3220	3271	3271	
	ft/in	10'6"	10'8"	10'8"	10'6"	10'8"	10'8"	
16† Dump Clearance at Maximum Lift	mm	3143	2988	2988	3237	3084	3084	
and 45° Discharge	ft/in	10'3"	9'9"	9'9"	10'7"	10'1"	10'1"	
17† Reach at Maximum Lift and	mm	1413	1549	1549	1335	1473	1473	
45° Discharge	ft/in	4'7"	5'1"	5'1"	4'4"	4'10"	4'10"	
Reach at Level Lift Arm and	mm	3090	3295	3295	2966	3171	3171	
Bucket Level	ft/in	10'1"	10'9"	10'9"	9'8"	10'4"	10'4"	
A† Digging Depth	mm	66	66	36	66	66	36	
	in	2.6"	2.6"	1.4"	2.6"	2.6"	1.4"	
12† Overall Length	mm	9035	9260	9260	8911	9136	9136	
	ft/in	29'8"	30'5"	30'5"	29'3"	30'0"	30'0"	
<b>B</b> † Overall Height with Bucket at	mm	6333	6333	6333	6242	6242	6242	
Maximum Lift	ft/in	20'10"	20'10"	20'10"	20'6"	20'6"	20'6"	
Loader Clearance Circle Radius	mm	7646	7740	7740	7610	7703	7703	
with Bucket at Carry Position	ft/in	25'2"	25'5"	25'5"	25'0"	25'4"	25'4"	
Static Tipping Load, Straight	kg	18 114	17 928	18 281	18 394	18 211	18 573	
(With tire deflection)	lb	39,941	39,531	40,310	40,559	40,155	40,954	
Static Tipping Load, Straight	kg	19 396	19 208	19 576	19 670	19 484	19 862	
(No tire deflection)	lb	42,750	42,335	43,145	43,353	42,944	43,777	
Static Tipping Load,	kg	16 424	16 239	16 579	16 696	16 512	16 862	
Articulated (With tire deflection)	lb	36,215	35,806	36,557	36,814	36,410	37,180	
Static Tipping Load, Articulated	kg	17 710	17 521	17 876	17 975	17 789	18 153	
(No tire deflection)	lb	39,033	38,618	39,400	39,617	39,207	40,010	
Breakout Force(§)	kN	186	184	196	203	202	216	
	lbf	41,851	41,556	44,208	45,755	45,462	48,554	
Operating Weight*	kg	29 060	29 198	29 035	28 915	29 053	28 890	
	lb	64,047	64,351	63,992	63,729	64,033	63,673	

<sup>\*</sup> Static tipping loads and operating weights shown are based on a machine configuration with Brawler 26.5X25 Smooth solid tires, full fluids, operator, cab precleaner, fabricated counterweight with rear guard (1300 kg), flat window glass with front guard, industrial package, ride control, standard starting, narrow fenders, turbine engine precleaner, Product Link, auto diff lock axles (front/rear), power train guard, standard steering, industrial sound suppression and variable pitch fan.

<sup>†</sup> Illustration shown with Dimension charts.

<sup>(§)</sup> Measured 100 mm (4") behind tip of cutting edge with bucket hinge pin as pivot point in accordance with ISO 14397-2:2007.

<sup>(</sup>With tire deflection) Full compliance to ISO 14397-1:2007 Sections 1 thru 6, which requires 2% verification between calculations and testing.

<sup>(</sup>No tire deflection) Compliance to ISO 14397-1:2007 Sections 1 thru 5.

Other buckets are available and offerings vary by region. Consult your local Cat dealer for further details.

Linkage	High Lift Linkage							
Bucket Type		High Dump – Hook-On – Fusion	Waste, Dozing – Pin-On	Waste, Load & Carry – Pin-On	Waste, Top Clamp - Pin-On			
Edge Type		Bolt-On Cutting Edges	Steel Bolt-On Cutting Edges	Steel Bolt-On Cutting Edges	Steel Bolt-On Cutting Edges			
Capacity – Rated	$m^3$	5.35	6.50	7.40	5.00			
	yd³	7.00	8.50	9.75	6.50			
Capacity – Rated at 110% Fill Factor	m <sup>3</sup>	5.90	7.20	8.10	5.50			
	$yd^3$	7.75	9.50	10.50	7.25			
Width	mm	3059	3357	3357	3357			
	ft/in	10'0"	11'0"	11'0"	11'0"			
<b>16</b> † Dump Clearance at Maximum Lift	mm	2851	3173	2893	2679			
and 45° Discharge	ft/in	9'4"	10'4"	9'5"	8'9"			
17† Reach at Maximum Lift and	mm	1532	1198	1478	1692			
45° Discharge	ft/in	5'0"	3'11"	4'10"	5'6"			
Reach at Level Lift Arm and	mm	3396	2932	3329	3631			
Bucket Level	ft/in	11'1"	9'7"	10'11"	11'10"			
A† Digging Depth	mm	89	97	57	57			
	in	3.5"	3.8"	2.2"	2.2"			
12† Overall Length	mm	9359	8901	9298	9600			
· ·	ft/in	30'9"	29'3"	30'7"	31'6"			
<b>B</b> † Overall Height with Bucket at	mm	6444	6822	6599	5739			
Maximum Lift	ft/in	21'2"	22'5"	21'8"	18'10"			
Loader Clearance Circle Radius	mm	7675	7659	7767	7853			
with Bucket at Carry Position	ft/in	25'3"	25'2"	25'6"	25'10"			
Static Tipping Load, Straight	kg	16 777	18 767	17 164	15 102			
(With tire deflection)	lb	36,994	41,381	37,846	33,299			
Static Tipping Load, Straight	kg	18 013	20 236	18 451	16 187			
(No tire deflection)	lb	39,701	44,600	40,666	35,678			
Static Tipping Load,	kg	15 156	17 001	15 511	13 559			
Articulated (With tire deflection)	lb	33,420	37,487	34,202	29,898			
Static Tipping Load, Articulated	kg	16 396	18 468	16 802	14 654			
(No tire deflection)	lb	36,138	40,704	37,032	32,297			
Breakout Force(§)	kN	152	204	165	135			
<del></del>	lbf	34,289	45,954	37,096	30,551			
Operating Weight*	kg	29 507	29 203	29 426	30 352			
- 5 5	lb	65,033	64,362	64,855	66,896			

<sup>\*</sup> Static tipping loads and operating weights shown are based on a machine configuration with Brawler 26.5X25 Smooth solid tires, full fluids, operator, cab precleaner, fabricated counterweight with rear guard (1300 kg), flat window glass with front guard, industrial package, ride control, standard starting, narrow fenders, turbine engine precleaner, Product Link, auto diff lock axles (front/rear), power train guard, standard steering, industrial sound suppression and variable pitch fan.

<sup>†</sup> Illustration shown with Dimension charts.

<sup>(§)</sup> Measured 100 mm (4") behind tip of cutting edge with bucket hinge pin as pivot point in accordance with ISO 14397-2:2007.

<sup>(</sup>With tire deflection) Full compliance to ISO 14397-1:2007 Sections 1 thru 6, which requires 2% verification between calculations and testing.

<sup>(</sup>No tire deflection) Compliance to ISO 14397-1:2007 Sections 1 thru 5.

Other buckets are available and offerings vary by region. Consult your local Cat dealer for further details.



# **972**Steel Mill

The Cat 972 Wheel Loader Steel Mill Package is designed for the challenging work environment of steel mills and slag handling applications, incorporating an added level of safety.

#### **Proven Reliability**

- Cat C9.3B engine offers high power density with a combination of proven electronics, fuel, and air systems.
- Equipped with automatic Cat regeneration system, Cat Clean Emissions Module (CEM) with Diesel Particulate Filter (DPF), and Diesel Exhaust Fluid (DEF) tank and pump.
- Features an electric fuel priming pump, fuel-water separator, and secondary fuel filter.
- Thorough component design and machine validation processes result in unmatched reliability and uptime.

## **Durability**

- Steel Mill Package adds additional steel guards all around the machine to protect your investment.
- Hydraulic hoses and electrical harnesses outside of the frame are insulated and wrapped with stainless steel braiding.
- Heavy-duty hinge pins with a cross hatch design and high temp bushings are purpose built.
- Heavy-duty steel cable lower steps stand up to the harshest of conditions.
- Heavy-duty axles are designed to handle extreme applications.

#### **Superior Fuel Efficiency & Productivity**

- Powershift transmission with lock-up clutch increases fuel efficiency while delivering optimal performance.
- Single clutch and lock-to-lock shifting for faster acceleration and speed on grades.
- Automatic idle engine shutdown system significantly reduces idle time, overall operating hours, and fuel consumption.
- Deeply integrated engine, power train, and hydraulic systems deliver unmatched productivity and fuel efficiency.
- In-cab parking brake and transmission override controls provide an added level of machine protection for steel mill applications.

## **Safety Features**

- Ground-level parking brake override and engine shutdown switches for emergency machine retrieval.
- Optional rear egress stairs allows for another point of machine exit for the operator.
- Rearview camera enhances visibility behind the machine, helping you work safely and confidently.
- Cab access with wide door, optional remote door opening, and stair-like steps add solid stability.
- Floor-to-ceiling windshield, large mirrors with integrated spot mirrors, and rearview camera provide industry leading all-around visibility.

#### **Reduced Maintenance Time and Costs**

- Extended fluid and filter change intervals reduce maintenance costs by up to 20%.
- Remote Troubleshoot can connect the machine to the dealer service department to help diagnose problems quickly so you can get back to work.
- Remote Flash works around your schedule to ensure your machine's software is up to date for optimal performance.
- The Cat App helps you manage fleet location, hours, and maintenance schedules; it also alerts you for required maintenance and allows you to request service from your local Cat dealer.
- One-piece tilting hood makes engine compartment access fast and easy.

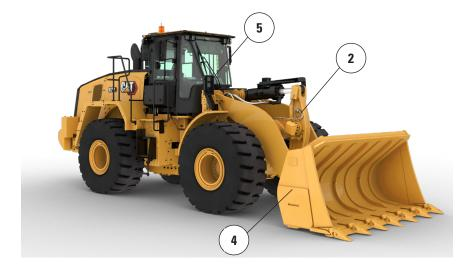
#### Work in Comfort in the All New Cab

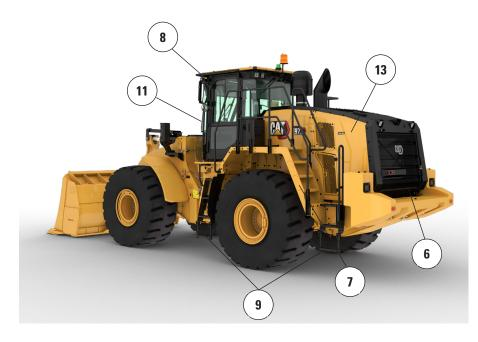
- Optional powered cabin precleaner filters the incoming air and pressurize the cab.
- Next-generation, easily adjustable seat and suspension for improved operator comfort. It comes in three trim levels and can be equipped with a 4-point harness.
- New in-cab dashboard and high-resolution touch display(s) are easy to use, intuitive, and user friendly.
- Sound suppression, seals, and viscous cab mounts decrease noise and vibration for a quieter work environment.
- The seat-mounted electro-hydraulic joystick steering system provides precision control and dramatically reduces arm fatigue, resulting in excellent comfort and accuracy.

# **972 Steel Mill Specifications**

#### **972 Steel Mill Features**

- Hydraulic hoses and electrical harness are wrapped with a thermal sleeve
- 2. Hoses and harnesses outside of the frame have an additional stainless-steel sleeve applied
- 3. Added steel guards include crankcase, powertrain, front frame, hitch, steering cylinder, service center, cab, platform, implement valve cover, and tilt cylinder
- 4. Heavy-duty hinge pins with a cross hatch design and high temp bushings are purpose built
- 5. Front lights are guarded and positioned close to the frame for added protection





- Ground-level parking brake override and engine shutdown switches
- 7. Optional rear egress with fire suppression left hand mounting point available
- 8. Steel roof cap and steel mirrors integrated into the cab
- 9. In-cab parking brake and transmission override controls
- 10. In-cab secondary engine start
- 11. Non-bonded flat front cab glass allows for easy replacement
- 12. Eco-Safe FR46 hydraulic fluid available from the factory
- 13. Optional steel hood
- 14. Heavy-duty steel cable steps

# **972 Steel Mill Specifications**

## **Tire Options**

Tire Brand	BRIDGESTONE	BRAWLER HPS SMOOTH	BRAWLER HPS TRACTION	MICHELIN	MAXAM
Tire Size	26.5R25	26.5R25	26.5R25	26.5R25	26.5R25
Tread Type	L3	N/A	N/A	L3	L3
Tread Pattern	VJT	SMOOTH	TRACTION	XHA2	MS302
Casing Strength	*	N/A	N/A	**	**
Width over Tires – Maximum (empty)*	2988 mm 9'10"	2959 mm 9'9"	2959 mm 9'9"	2997 mm 9'10"	2964 mm 9'9"
Width over Tires – Maximum (loaded)*	3011 mm 9'11"	2968 mm 9'9"	2968 mm 9'9"	3020 mm 9'11"	2942 mm 9'8"
Change in Vertical Dimensions		40 mm	37 mm	-14 mm	15 mm
(average of front and rear)		1.6"	1.5"	-0.5"	0.6"
Change in Horizontal Reach		11 mm 0.4"	11 mm 0.4"	3 mm 0.1"	-7 mm -0.3"
Change in Clearance Circle to Outside of Tires		-43 mm -1.7"	-43 mm -1.7"	9 mm 0.4"	-70 mm -2.7"
Change in Clearance Circle to Inside of Tires		43 mm 1.7"	43 mm 1.7"	-9 mm -0.4"	70 mm 2.7"
Change in Operating Weight (without Ballast)		4300 kg 9,482 lb	4076 kg 8,988 lb	-164 kg -362 lb	-16 kg -35 lb
Change in Static Tipping Load – Straight		2946 kg 6,495 lb	2792 kg 6,156 lb	-112 kg -248 lb	-11 kg -24 lb
Change in Static Tipping Load - Articulated		2602 kg 5,736 lb	2466 kg 5,437 lb	-99 kg -219 lb	-10 kg -21 lb
Rear Axle Oscillation Angle	±13 degrees	±8 degrees	±8 degrees	±13 degrees	±13 degrees
Maximum Single-wheel Rise and Fall	502 mm 1'8"	310 mm 1'1"	310 mm 1'1"	502 mm 1'8"	502 mm 1'8"

<sup>\*</sup>Width over tire bulge and includes tire growth.

## **Operating Specifications – Buckets**

Linkage	,	Standard Linkage
Bucket Type		Slag
Edge Type		Teeth and Segments
Capacity – Rated	m <sup>3</sup>	3.40
	yd³	4.50
Capacity – Rated at 110% Fill Factor	$m^3$	3.80
	yd³	5.00
Width	mm	3250
	ft/in	10'7"
16† Dump Clearance at Maximum Lift	mm	3269
and 45° Discharge	ft/in	10'8"
17† Reach at Maximum Lift and	mm	1333
45° Discharge	ft/in	4'4"
Reach at Level Lift Arm and	mm	2899
Bucket Level	ft/in	9'6"
A† Digging Depth	mm	97
	in	3.8"
12† Overall Length	mm	8916
	ft/in	29'3"
<b>B</b> † Overall Height with Bucket at	mm	5888
Maximum Lift	ft/in	19'4"
Loader Clearance Circle Radius	mm	7611
with Bucket at Carry Position	ft/in	25'0"
Static Tipping Load, Straight	kg	14 433
(With tire deflection)	lb	31,810
Static Tipping Load, Straight	kg	15 411
(No tire deflection)	lb	33,967
Static Tipping Load,	kg	12 462
Articulated (With tire deflection)	lb	27,467
Static Tipping Load, Articulated	kg	13 449
(No tire deflection)	lb	29,641
Breakout Force(§)	kN	252
	lbf	56,665
Operating Weight*	kg	26 069
	lb	57,455

<sup>\*</sup> Static tipping loads and operating weights shown are based on a machine configuration with Brawler 26.5X25 Smooth solid tires, full fluids, operator, cab precleaner, fabricated counterweight with rear guard (1300 kg), flat window glass with front guard, industrial package, ride control, standard starting, narrow fenders, turbine engine precleaner, Product Link, auto diff lock axles (front/rear), power train guard, standard steering, industrial sound suppression and variable nitch fan

<sup>†</sup> Illustration shown with Dimension charts.

<sup>(§)</sup> Measured 100 mm (4") behind tip of cutting edge with bucket hinge pin as pivot point in accordance with ISO 14397-2:2007.

<sup>(</sup>With tire deflection) Full compliance to ISO 14397-1:2007 Sections 1 thru 6, which requires 2% verification between calculations and testing.

<sup>(</sup>No tire deflection) Compliance to ISO 14397-1:2007 Sections 1 thru 5.

Other buckets are available and offerings vary by region. Consult your local Cat dealer for further details.



# **972** *Corrosion Resistant*

The Cat 972 Wheel Loader Corrosion Resistant Package adds real value in protecting your machine investment. An industry-unique factory treatment provides more protection for all machine components that can be affected by corrosive materials. It's designed for improving reliability and durability in demanding corrosive environments such as fertilizer plants, chemical industries, agriculture, saltwater ports, and others.

## **Proven Reliability**

- Cat C9.3B engine offers high power density with a combination of proven electronics, fuel, and air systems.
- Equipped with automatic Cat regeneration system, Cat Clean Emissions Module (CEM) with Diesel Particulate Filter (DPF), and Diesel Exhaust Fluid (DEF) tank and pump.
- Features an electric fuel priming pump, fuel-water separator, and secondary fuel filter.
- Thorough component design and machine validation processes result in unmatched reliability and uptime.

## **Durability**

- Corrosion Resistant Package includes silicon protection applied to all electrical terminals: alternator, engine starter, engine ground cable, and battery cables to maximize component life.
- Exposed electrical connectors are treated with shrinkable heat tube.
- Heavy-duty brushless alternator is utilized for increased durability.
- Optional paint protection that is more than two times the thickness of the standard paint. Extra primer coats are applied before the final polyurethane topcoat.

#### **Superior Fuel Efficiency & Productivity**

- Powershift transmission with lock-up clutch increases fuel efficiency while delivering optimal performance.
- Single clutch and lock-to-lock shifting for faster acceleration and speed on grades.
- Automatic idle engine shutdown system significantly reduces idle time, overall operating hours, and fuel consumption.
- Deeply integrated engine, power train, and hydraulic systems deliver unmatched productivity and fuel efficiency.

#### **Safety Features**

- Rearview camera enhances visibility behind the machine, helping you work safely and confidently.
- Cab access with wide door, optional remote door opening, and stair-like steps add solid stability.
- Floor-to-ceiling windshield, large mirrors with integrated spot mirrors, and rearview camera provide industry leading all-around visibility.

#### **Reduced Maintenance Time and Costs**

- Extended fluid and filter change intervals reduce maintenance costs by up to 20%.
- Remote Troubleshoot can connect the machine to the dealer service department to help diagnose problems quickly so you can get back to work.
- Remote Flash works around your schedule to ensure your machine's software is up to date for optimal performance.
- The Cat App helps you manage fleet location, hours, and maintenance schedules; it also alerts you for required maintenance and allows you to request service from your local Cat dealer.
- One-piece tilting hood makes engine compartment access fast and easy.

#### Work in Comfort in the All New Cab

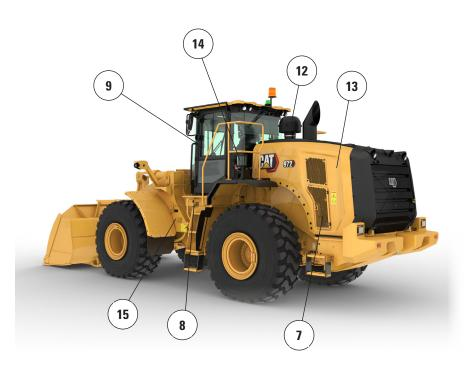
- Optional powered cabin precleaner filters the incoming air and pressurize the cab.
- Next-generation, easily adjustable seat and suspension for improved operator comfort. It comes in three trim levels and can be equipped with a 4-point harness.
- New in-cab dashboard and high-resolution touch display(s) are easy to use, intuitive, and user friendly.
- Sound suppression, seals, and viscous cab mounts decrease noise and vibration for a quieter work environment.
- The seat-mounted electro-hydraulic joystick steering system provides precision control and dramatically reduces arm fatigue, resulting in excellent comfort and accuracy.

# **972 Corrosion Resistant Specifications**

#### **972 Corrosion Resistant Features**

- 1. Silicon protection applied to all electric terminals
- 2. Shrinkable heat-tube on exposed electrical connectors
- 3. Zerust vapor capsules in electrical compartments
- 4. Grease points on hood articulation pins
- Optional corrosion resistant cooling package:
   E-coated cooling cores, heavy-duty latch, and greaseable hinges
- 6. Optional hydraulic system protection that includes silicone sealant and heat shrinkable tubing over the couplings





- 7. Heavy-duty brushless alternator
- 8. Sealed disconnect switch
- 9. Grease points on the cab door hinges
- 10. Additional coats of paint. Extra primer coats are applied before the final polyurethane topcoat
- 11. Varnish protection applied to under hood components
- 12. Optional turbine precleaner
- 13. Optional variable pitch fan
- 14. Optional autolube system
- 15. Anti-corrosion transmission fill cover

# **972 Wheel Loader Specifications**



For more complete information on Cat products, dealer services, and industry solutions, visit us on the web at www.cat.com.

Materials and specifications are subject to change without notice. Featured machines in photos may include additional equipment. See your Cat dealer for available options.

© 2022 Caterpillar. All Rights Reserved. CAT, CATERPILLAR, LET'S DO THE WORK, their respective logos, XT, Product Link, Fusion, "Caterpillar Corporate Yellow", the "Power Edge" and Cat "Modern Hex" trade dress as well as corporate and product identity used herein, are trademarks of Caterpillar and may not be used without permission.

AEXQ3321-01 (12-2022) Build Number: 14A (N Am, Europe, Japan, China, India, Korea, Turkey)

